

OKRUM AND KETRICAN: AN OVERVIEW OF RECENT KE3CHANG GROUP ACTIVITY

CONTENTS

ı	SUMMARY	. 2
2	INVESTIGATION TIMELINE	. 2
3	OKRUM MALWARE	. 3
	3.1 Technical analysis of Okrum	. 3
	3.1.1 LOADERS	. 5
	3.1.2 INSTALLERS	. 7
	3.1.3 BACKDOOR	. 7
	3.2 Auxiliary tools used by Okrum	10
4	KE3CHANG GROUP ACTIVITY IN 2015-2019 AND TIES TO OKRUM .	. 11
	4.1 Ke3chang activity in 2015 – Ketrican	. 11
	4.1.1 WORKING DIRECTORY	. 12
	4.1.2 ANTI-EMULATION/ANTI-SANDBOX TRICK	. 12
	4.1.3 NETWORK COMMUNICATION	. 13
	4.1.4 DATA TRANSFORMATION	. 13
	4.1.5 FURTHER ATTRIBUTION CONSIDERATIONS	. 14
	4.2 Ke3chang activity in 2017 – Ketrican	.14
	4.3 Ke3chang activity in 2017 – RoyalDNS	.15
	4.4 Ke3chang activity in 2018 – Ketrican	.16
	4.5 Ke3chang activity in 2019 – Ketrican	. 17
5	CONCLUSION	. 17
6	INDICATORS OF COMPROMISE	.18
7	MITRE ATT&CK TECHNIQUES (OKRUM)	. 21

1 SUMMARY

The <u>Ke3chang group</u>, also known as APT15, is a threat group believed to be operating out of China. Its attacks were first reported in 2012, when the group used a remote access trojan (RAT) known as <u>Mirage</u> to attack high-profile targets around the world. However, the group's activities were traced back to at least 2010 in FireEye's 2013 report on <u>operation Ke3chang</u> – a cyberespionage campaign directed at diplomatic organizations and missions in Europe. The attackers resurfaced with malware dubbed <u>TidePool</u>, documented as part of a campaign spanning from 2012 to 2015, and later with the <u>RoyalCLI</u> <u>and RoyalDNS backdoors</u>, which were used to target the UK government from 2016 to 2017. In 2018, the Ke3chang group was spotted using an apparently updated version of the Mirage RAT, dubbed <u>MirageFox</u>.

We have been tracking the malicious activities related to this threat actor and made several noteworthy discoveries.

First, from 2015 to 2019, we detected new versions of known malware families attributed to the Ke3chang group – BS2005 (operation Ke3chang malware) and the RoyalDNS malware.

Second, we identified a previously undocumented malware family with strong links to the Ke3chang group – a backdoor we named Okrum. We first detected Okrum, through ESET telemetry, in December 2016; it targeted diplomatic missions in Slovakia, Belgium, Chile, Guatemala and Brazil throughout 2017.

In this paper, we will take a deep technical look at this previously undocumented malware family and the other Ke3chang malware families detected from 2015 to 2019. We will provide evidence that the latter are evolved versions of known malware families attributed to Ke3chang group and explain how Okrum is linked to them – in terms of code, modus operandi and shared targets.

Note: New versions of operation Ke3chang malware from 2015-2019 are detected by ESET systems as Win32/ Ketrican, and collectively referred to across this paper as Ketrican backdoors/samples, marked with the relevant year.

2 INVESTIGATION TIMELINE

2015: Ketrican

In 2015, we identified new suspicious activities in European countries. The group behind the attacks seemed to have a particular interest in Slovakia, where many of the discovered malware samples were detected; Croatia, the Czech Republic and other countries were also affected.

Our technical analysis of the malware used in these attacks showed close ties to BS2005 backdoors from *operation Ke3chang*, previously documented by FireEye in 2013, and to a related *TidePool malware family* discovered by Palo Alto Networks in 2016 that targeted Indian embassies across the globe.

2016-2017: Okrum

The story continued in late 2016, when we discovered a new, previously unknown backdoor that we named Okrum. The malicious actors behind the Okrum malware were focused on the same targets in Slovakia that were previously targeted by Ketrican 2015 backdoors.

2017: Ketrican and RoyalDNS

Red lights started flashing when we discovered that the Okrum backdoor was used to drop a Ketrican backdoor, freshly compiled in 2017.

In 2017, the same entities that were affected by the Okrum malware (and by the 2015 Ketrican backdoors) again became targets of the malicious actors. This time, the attackers used new versions of the RoyalDNS malware and a Ketrican 2017 backdoor.

2018: Ketrican

In 2018, we discovered a new version of the Ketrican backdoor that featured some code improvements.

2019: Ketrican

In March 2019, we detected a new Ketrican sample that has evolved from the 2018 Ketrican backdoor. It affected the same targets as the backdoor from 2018.

This timeline of events shows that the attackers were focused on the same type of targets but were using different malicious toolsets to compromise them – exposing their previously unknown project, Okrum, in the process.

Documented Ke3chang group activity

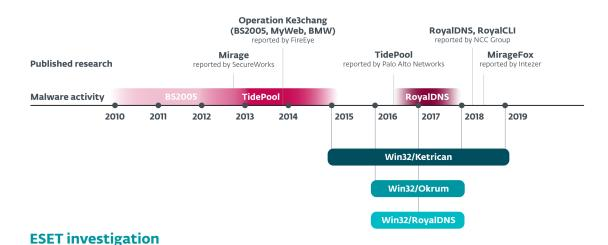


Figure 1 // Timeline of previously documented Ke3chang group activity and detections related to our investigation

3 OKRUM MALWARE

In late 2016, we identified a previously unknown backdoor that we named Okrum. We discovered that the Okrum backdoor¹ was used to deliver a Ketrican sample². This newly discovered Ketrican sample from 2017 has evolved from the Ke3chang group's BS2005 malware family and is described in section 4.2.

Moreover, the entities where we detected Okrum in 2017 were previously affected with backdoors known to be attributed to the Ke3chang group – another hint that Okrum is the work of the same threat actor

The following sections provide a deep technical analysis of the Okrum backdoor.

3.1 Technical analysis of Okrum

The functionality of the Okrum backdoor is not unlike the other backdoors operated by the Ke3chang group. The commands allow the attackers to download and upload files, execute binaries or run shell commands. The backdoor can also update itself to a newer version and can adjust the time it sleeps after each backdoor command.

¹ SHA-1: 1D271F22798313650C91C6FC34551CC8492A201

² SHA-1: D3BFB10DB08C6828C3001C1F825ED6A6BF6F6E01

The backdoor itself is a dynamic-link library that is installed and loaded by two earlier-stage components. During our investigation, the implementation of these two components was changed frequently. Every few months, the authors actively changed implementation of the loader and installer components, to avoid detection. At the time of this publication, ESET systems have detected seven different versions of the loader component and two versions of the installer, although the functionality remained the same.

We have not been able to find the original attack vector and dropper of the malware, but we have identified several components used in the Okrum malware:

- An optional stage 0 loader
- Stage 1 loader
- An installer component
- · A PNG file with an embedded backdoor

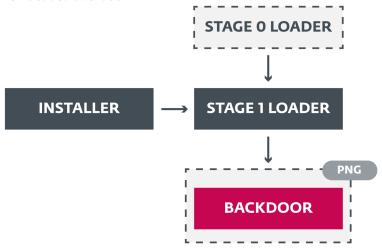


Figure 2 // Okrum architecture

Table 1 lists the analyzed Okrum backdoor components.

SHA-1	PE Timestamp	File extension	Comment
F42A9D85ABE04E721461FE2B52DDC9E0EA411D9E	-	PNG	PNG image with embedded backdoor
8D7E503D972C03C0F87F2D6F6EF65F1381D21BC6	2016-01-11	EXE	Stage 1 loader with embedded backdoor
AD740FD11688B2B39072C7024679CC22878E2619	2016-01-20	EXE	Stage 1 loader with embedded backdoor
1CDC632E0A26F39E527ACF7B1CDECD829A6A2B3D	2016-11-16	DLL	Stage 1 loader
A426BCC6317F0D49F0F0B68091E8161C512E22C3	2016-11-16	EXE	Installer
38299BCF0BA25E331939683597F161A3D7121A26	2016-12-19	EXE	Stage 1 loader
F0E2C3AF0297C80C0A14E95E151FC7DC319ACFC3	2016-12-19	EXE	Installer
371B14F8BFD9B5DB098139E7FE2EBD4381CB259C	2017-08-07	EXE	Stage 0 loader
1D271F22798313650C91C6FC34551CC8492A2019	2017-08-08	EXE	Stage 1 loader
48F8BAFB334C6980FB578C09D7297A4B7F5E09E2	2017-08-09	EXE	Stage 1 loader
5FBAFB71CFDF0C93E19882630D05F37C1F756CBF	2017-09-15	EXE	Stage 1 loader

Table 1 // Analyzed Okrum samples

3.1.1 LOADERS

Although the Stage 1 loaders have varied frequently, they are all responsible for loading the very same Okrum backdoor. The Stage 0 loader is an optional component that loads the Stage 1 loader into memory.

3.1.1.1 Early Stage 1 loaders

The Stage 1 loader samples³ compiled in January 2016 are dynamic-link libraries with the backdoor bundled at the end of the file. The last four bytes of the file determine the size of the backdoor, which is encrypted using the RC4 algorithm and a hardcoded key.

The following RC4 keys were used in the analyzed samples:

- 0x4540DCA3FE052EBA0183D9FA36DA7F98
- 0xCDABDCA3FE2934B10893DFA1FA7D3698

The loader first checks to make sure the process is not being emulated or executed within a sandbox. Four tricks are employed, as Figure 3 illustrates:

- Two calls to GetTickCount function separated by a 20-second sleep. If the GetTickCount value hasn't changed (i.e. the time has been accelerated), the malware terminates itself.
- Two subsequent calls to GetCursorPos function. If the position of the cursor on the x-axis has changed (i.e. the cursor positions were randomly generated), the malware terminates itself.
- GetGlobalMemoryStatusEx is called. If the amount of actual physical memory is less than 1.5 Gigabytes, the malware terminates itself.
- The payload starts only after the left (physical) mouse button has been pressed at least three times (GetAsyncKeyState is queried in an infinite loop).

If all the checks pass, the loader decrypts the backdoor and loads it within its process, as described in the Backdoor section.

```
GetTickCount();
p(20000u);
v0 == 0
    goto emulatorDetected;
 u3 = 8;
u4 = &position1;
do
    LOBYTE(v4->x) = 0;
v4 = (struct tagPOINT *)((char *)v4 + 1);
--v3;
 ,
while ( v3 );
 υ5 = 8;
υ6 = &position2;
do
    LOBYTE(v6->x) = 0;
v6 = (struct tagPOINT *)((char *)v6 + 1);
  while ( u5 ).
GetCursorPos(&position1);
      - u4,
= &memoryStatusEx;
    LOBYTE(v8->dwLength) = 0;
v8 = (struct _MEMORYSTATUSEX *)((char *)v8 + 1);
     --u7;
wmile ( vr.);
menoruStatusEx.dulennth = 64:
GlobalHenoryStatusEx(&menoryStatusEx);
if ( (double)(unsigned int)(menoryStatusEx.ullTotalPhys >> 20) < 1536.0
|| (GetCursorPos(&position2), position1.x != position2.x))
mulatorDetected:
  élse
       if ( GetAsyncKeyState(UK_LBUTTON) )
++numberOfLeftButtonClicks;
       Sleep(100u);
     while ( numberOfLeftButtonClicks <= 3
isEmulatorDetected = 0;</pre>
  return isEmulatorDetected;
```

Figure 3 // Four anti-sandbox/anti-emulation tricks employed by the Okrum Stage 1 loader

3.1.1.2 Late Stage 1 loaders

The later Stage 1 loader samples⁴ compiled at the end of 2016 and in 2017 take a different approach than the early samples. They no longer come bundled with the encrypted backdoor file; instead, the backdoor is embedded within a valid PNG file. When the file is viewed in an image viewer, a familiar image is displayed (as seen in Figure 4) but the loaders are able to locate an extra encrypted file that the user cannot see. This steganography technique is an attempt by the malicious actors to stay unnoticed and evade detection.



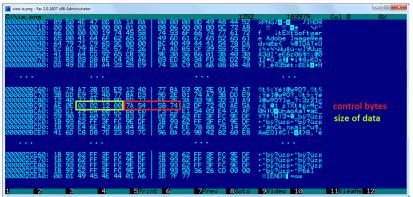


Figure 4 // An innocuous-looking PNG image with an encrypted, malicious DLL embedded within

All the loaders assume the PNG file is already dropped somewhere in this folder or its subfolders:

C:\program files

They search the folder recursively for a file (of any name and any extension) that has the following structure:

- PNG signature as the first 4 bytes:
 - 0x89504E47
- PNG zTXt header present in the file:
 - 0x7A545874
- PNG IEND header present in the file:
 - 0x49454E44
- Byte 0x01 immediately following the IEND header

The encrypted payload is embedded in the zTXt chunk. According to the <u>PNG format specification</u>, this section should contain compressed text – such as licensing information – that would normally be displayed in the image properties. The zTXt chunk is, however, not critical for displaying the image correctly, and thus a PNG parser can ignore it if it is malformed (as in this case). Therefore, the image can be rendered correctly even when a broken zTXt section is present.

The payload is decrypted using <u>Tiny Encryption Algorithm (TEA)</u> with a hardcoded key, and loaded within the process of the loader. The same decryption key is hardcoded in all the loaders:

• 0x3E6A125F2387541296A3DC560C69AD1E

The five loaders share exactly the same functionality (as described above) but the implementations are different.

⁴ SHA-1:38299BCF0BA25E331939683597F161A3D7121A26, 1D271F22798313650C91C6FC34551CC8492A2019, 48F8BAFB334C6980FB578C09D7297A4B7F5E09E2, 1CDC632E0A26F39E527ACF7B1CDECD829A6A2B3D, 5FBAFB71CFDF0C93E19882630D05F37C1F756CBF

While one of them is implemented as a service called Ntmssvc that needs a Service Installer, the others are standalone executables. Two of the loaders make use of forced exceptions and hide their payload in the exception handlers. All of the loaders are, however, responsible for locating, decrypting and loading the backdoor, as described above.

3.1.2 INSTALLERS

3.1.2.1 SHA-1: A426BCC6317F0D49F0F0B68091E8161C512E22C3

The first of the installers we detected is a Service Installer for the Ntmssvc service. Due to the same service name and matching PE Timestamps, we assume this component is to be used with the Stage 1 loader implemented as a service⁵.

The component can be executed in two modes, determined by the command line argument (install or uninstall). It creates or removes a service called Ntmssvc that mimics the legitimate Removable Storage service but in fact, it loads one of the Okrum loaders on each system startup.

3.1.2.2 SHA-1: F0E2C3AF0297C80C0A14E95E151FC7DC319ACFC3

The second installer has the same PE Timestamp as one of the Stage 1 loaders⁶, so it is reasonable to assume they are meant to be used together.

This component installs the specified file to be executed with each system start. Exactly three command line arguments are expected:

- md mode (1 = create a task, 2 = drop in a startup folder)
- tn name of the task or shortcut file
- fp binary file path

In mode 1, a new hidden task named tn is scheduled, that executes file fp with each user logon. In mode 2, a shortcut file named tn is created in a Startup folder that points to the specified file fp.

In both cases, COM interfaces are used (IPersistFile, ITaskScheduler, ITaskService).

3.1.3 BACKDOOR

The Okrum backdoor is a DLL with three exported functions:

- DllEntryPoint
- Reflective loader (_xyz/_Rld)
- Main payload (_abc/_space)

The Stage 1 loader decrypts and loads the backdoor, using an unusual execution method. The DOS header of the backdoor executable is valid, but can also be interpreted as shellcode. This allows the Stage 1 component to load the backdoor DLL into its address space, and execute a JMP or CALL instruction to offset 0x00 of the DLL, which passes control to the shellcode. The shellcode first calls the reflective loader export that applies relocations and resolves imports. Then it calls the export with the payload that executes the actual backdoor.

Interestingly, the PE header is valid, which also makes more common execution methods possible. If distributed in the original, unencrypted version, the backdoor could also be executed directly by having the DLL loaded by any executable. It would also be possible to inject it directly into another process using the reflective loader exported by the DLL. It is possible that these techniques were used by some older versions of the malware; however, we have only witnessed execution using the shellcode embedded in the DOS header, as illustrated in Figure 5.

⁵ SHA-1: 1CDC632E0A26F39E527ACF7B1CDECD829A6A2B3D

⁶ SHA-1: 38299BCF0BA25E331939683597F161A3D7121A26






Figure 5 // The valid PE header of the Okrum backdoor can also be interpreted as shellcode

3.1.3.1 Overview

Okrum can impersonate a logged on user's security context using a call to the ImpersonateLoggedOnUser API, in order to gain administrator privileges.

It automatically collects the following information about the infected computer:

- · computer name
- user name
- host IP address
- · primary DNS suffix value
- · OS version, build number
- architecture
- · user agent string
- locale info (language name, country name)

It starts communication with the C&C server and negotiates an AES key used in further communication. If not successful, a hardcoded key is used. Then, it registers the victim with the server by sending the collected information. Finally, it starts a loop in which the compromised computer queries for a backdoor command and then interprets it locally.

3.1.3.2 Network communication

Okrum communicates with the remote server over the HTTP protocol using GET, POST and HEAD requests:

- HTTP HEAD request to negotiate AES key
- HTTP GET request to get a command or download a file
- · HTTP POST request to upload a file

If any proxy servers are configured on the compromised system, Okrum is able to identify them and use them to make HTTP requests.

Hypertext Transfer Protocol
→ GET http:// finance.globaleducat.com images 21851 ppg?id: 2590762476 HTTP/1.1\r\n
Accept: */*\r\n
Accept-Language: <mark>en-US r</mark> \n
Accept-Encoding: gzip,deflate\r\n
[truncated]Cookie: g2LEwdO/8gRmxVUup5g5kEWi/LeTq05ozWW6ZmYKe0ACttv6du91EXrH60D59r2en+G0QGTv0Y2WHc2RQIO
User-Agent: Mozilla/4.0 (compatible; MSIE 6.0; Windows NT 5.1; SV1; .NET4.0C; .NET4.0E)\r\n
Host: finance.globaleducat.com\r\n
Proxy-Connection: Keep-Alive\r\n
Cache-Control: no-cache\r\n
Pragma: no-cache\r\n
\r\n
<pre>[Full request URI: http://finance.globaleducat.com/images/21851.jpg?id=2590762476]</pre>
[HTTP request 1/1]
C&C server domain name
Random number
Hash of computer name
<languageid>-<countryid></countryid></languageid>
Actual request encrypted with AES-CBC and then Base64-encoded

Figure 6 // Example of an HTTP GET request sent by Okrum to a remote server

In client->server direction of the communication, the data is transmitted in the **Cookie** header (additional data can be included in the HTTP Message Body if files are transmitted). In server->client direction, the data is embedded in the **Set-Cookie** header.

An example of a client->server HTTP request is illustrated in Figure 6. The URI is different for different types of requests, but the data is always transmitted within the Cookie header.

The data always consists of a series of parameters and values, separated by an ampersand, e.g.:

```
\label{tm} $$tm=01/09/2018 12:30:00\&hn=My-Computer\&un=JohnDoe\&dm=my.dns. suffix\&ip=127.0.0.1\&os=Windows Server 2016\&fg=finance
```

Several parameters are supported and which of them are used depends on the type of the request. In the client >server direction, the parameters identify the victim and the query made to the server; in the other direction, they determine the backdoor commands and arguments.

Just like in other backdoors attributed to the Ke3chang threat actor, a campaign name is always sent to the server as a part of the request, in order to help the operators keep track of the operation. In the Okrum samples we analyzed, we have encountered three campaign names:

- finance
- green⁷
- rehake

The data is always AES-CBC encrypted and base64 encoded. The AES key negotiated with the server is used in the communication.

Malware operators are trying to hide the malicious traffic with the C&C server within regular network traffic by registering seemingly legitimate domain names. For example, the samples that were used against Slovak targets communicated with a domain name mimicking a Slovak map portal:

support.slovakmaps[.]com

Similarly, in a sample that was detected in a Spanish speaking country in South America, the operators used a domain name that translates as "missions support" in Spanish:

misiones.soportesisco[.]com

⁷ Previous Ke3chang campaign names include "white" and "blue".

3.1.3.3 Backdoor commands

The backdoor commands are determined by the ct parameter embedded in the message from the remote server. A custom hash of this value is computed and compared with a hardcoded table. After interpreting a command, Okrum sleeps for a configurable amount of time.

The Okrum backdoor supports only basic commands, which indicates it is either a first-stage backdoor, or, more likely, the malware operators execute more complicated commands manually. The full list of backdoor commands can be found in Table 2.

Command ID	Command hash	Description
0	467BC6E8	Adjust sleep time
1	24196803	Execute a shell command
2	5F1C0F5B	Download a file
3	E16D3ACB	Execute a file / download a file / update itself
4	E008CB5C	Upload a file

Table 2 // Backdoor commands supported by Okrum malware

3.2 Auxiliary tools used by Okrum

Since the Okrum backdoor is not very technically complex, most of the malicious activity must be performed by manually typing shell commands, or by executing other available tools and software. This is a common practice of the Ke3chang group, as had also been pointed out previously in the <u>Intezer</u> and <u>NCC Group</u> reports monitoring Ke3chang group activity.

Not all of these tools are necessarily malicious – some of them are common utilities such as a RAR archiver; others are *potentially unsafe applications* that can be abused by the attackers. We have spotted tools for dumping passwords, enumerating network sessions and others. Information about all the utilities we have seen being used by the Okrum malware is listed in Table 3.

SHA-1	File name	Tool name / description / website
2D4713A598831E8F913857729CF4C193CA7B9B2E	csrss.exe	Keylogger
673F513186C5EFB465EBA1DFCEDE61979972F7FE	wnzip.exe	RAR archiver utility
3314780AB1C782D1B226BEAEE9DE16E9BEB00FD0	gp.exe	MimikatzLite
3FC6F7F66EEDA71B53C32B2086A4D737C94C4BCF	gpd.exe	MimikatzLite
E9D01DA30DA5FAE2EE333A8E446F0232E60AD8D9	Drives.exe	<u>DriveLetterView</u>
83A2F4F0E6DFFDFF5420048D9B37011FC50D45B4	nets.exe	Netsess (RiskWare)
007AB8DF56EC7E9D18A71EC6D15D36912258D94F	nets.exe	Netsess (RiskWare)
858A9E32DBF619C68E1325590E87670E940B0E45	tif.exe	Modified Quarks PwDump

Table 3 // Tools (ab)used by the Okrum backdoor

Similar utilities were observed being used by other Ke3chang malware, which is described in the next section. For example, a Ketrican backdoor from 2017 used NetSess, NetE, ProcDump, PsExec, RAR archiver utility, and <u>Get-PassHashes</u>.

4 KE3CHANG GROUP ACTIVITY IN 2015-2019 AND TIES TO OKRUM

From 2015 to 2019, we detected malware that evolved from the BS2005 backdoors from <u>operation</u>

<u>Ke3chang</u> – the Ketrican backdoors – and a new version of the RoyalDNS malware. In this section, we will go through these newly discovered samples, compare them to the malware families previously attributed to Ke3chang group, and explain how Okrum fits into the picture.

4.1 Ke3chang activity in 2015 - Ketrican

All of the analyzed Ketrican 2015 samples were backdoors supporting the same set of basic commands as malware used in operation Ke3chang, such as downloading and uploading files, executing files and shell commands, and sleeping for a configurable time. Likewise, each of the files has a hardcoded campaign name, the C&C server domain name and URI, as in the samples used in operation Ke3chang. The list of IoCs extracted from the Ketrican samples discovered in 2015 can be found in Table 4.

SHA-1	PE Timestamp	C&C server	URI	Campaign Name
2748A2928B6A4A528709ABA20AEF93D1EC9010F9	2014-03-12	dyname.europemis[.]com	twit4ter	name
94E6CB95585DBB59A61EC4029BC7EBB30BBA57E5	2014-03-17	dream.zepotac[.]com	whaced	water
D3A96C0FA84BFEE826E175D4664116A169D15D4E	2014-04-14	translate.europemis[.]com	twit4ter	baby
1C7559C57606B359EEB57F0416FE0B2784C01395	2014-09-04	view.beleimprensa[.]org	whaced	peach
233FF39DDE5A13CBF78EC1E9C020CF3CF18084E7	2015-01-28	store.ufmsecret[.]org	images	warm
A23EE1F17B746C1907293C7F8155E3E7DE135648	2015-06-18	daily.huntereim[.]com	whaced	pictu
10BD61F3FB03632E270FEF3AB6515677405A472F	2015-07-31	center.nmsvillage[.]com	content	video
809C53F71549D83ED8AB5BAB312249212F6F4149	2015-08-04	store.ufmsecret[.]org	images	warm
77369D3735B3B2C24CCAA93ECAA903D816EA9CD9	2015-09-15	control.mimepanel[.]org	whaced	panel
844E710D85DD63AA5BF245CEE94C1CC872429BD3	2015-11-06	rain.nmsvillage[.]com	twit4ter	snow
B49EDC05658907C888074905CE234BF3CF58D8A0	2015-11-18	wind.deltimesweb[.]com	whaced	cloud
4C1198F726ACAD7AF78B36F250A128D5E3C52D8C	2015-11-26	promise.miniaturizate[.]org	images	tree
1730D90FFB888877EA2F18198BCC592087218E9A	2015-09-29	item.amazonout[.]com	w4rmeg	fight

Table 4 // IoCs extracted from the analyzed Ketrican samples discovered by ESET in 2015

In the rest of this part of the paper, we will point out the major similarities between the coding style of the malware used in operation Ke3chang and the Ketrican backdoor samples discovered by ESET in 2015. These share the main features with the BS2005 malware family, but in some places, they have clearly evolved.

4.1.1 WORKING DIRECTORY

The first trait common to both BS2005 and some of the 2015 Ketrican samples is that they create a copy of the Windows Command Prompt (cmd.exe) in their working directories and then use it to interpret backdoor commands. Both BS2005 and Ketrican backdoors use similar command-line patterns to execute a file or shell command using their Command Prompt copy and redirect its output to a file, as seen in Figure 7.




Figure 7 // Files and commands are executed using a copy of Command Prompt

The files created by the malware are stored in a working directory in one of Windows special folders (e.g. Local Settings). The special folder location is updated in different versions of the backdoors from operation Ke3chang but the path to the folder is always retrieved by accessing the following registry key, rather than using the SHGetSpecialFolderLocation API function:

[HKEY_CURRENT_USER\Software\Microsoft\Windows\CurrentVersion\Explorer\Shell Folders]

The Shell Folders registry key is only supported by Windows <u>for backwards compatibility</u> and is not the recommended way to access these folders. It is a rather unusual technique to use this key and that links the samples used in operation Ke3chang to the samples discovered in 2015.

4.1.2 ANTI-EMULATION/ANTI-SANDBOX TRICK

One of the artifacts shared among the analyzed samples is a heuristic to detect an emulated environment or a sandbox. The GetTickCount function is called before and after a loop with 999,999,990 iterations of incrementing a value. If the returned value doesn't change between calls, emulation or a sandbox is detected and the process terminates itself.

According to the <u>FireEye report</u>, at least one of the BS2005 samples from operation Ke3chang contained the very same heuristic. We were able to locate the same heuristic in all Ketrican backdoors discovered in 2015, as <u>Figure 8</u> depicts.

Ketrican from 2015 BS2005 174 v6 = GetTickCount(); for (j = 0; ; ++j)v36 = GetTickCount(); 175 135 for (i = 0; i < 9999999990; ++i) 176 136 u28 = j; if (j >= 999999990) 177 137 if (v36 == GetTickCount()) 178 138 179 break; 139 exit(0); 180 181 if (v6 == GetTickCount()) 182 exit(0);

Figure 8 // A trick to detect an emulated environment or a sandbox

4.1.3 NETWORK COMMUNICATION

Just like the BS2005 family, the 2015 Ketrican samples control the Internet Explorer browser process using the IWebBrowser2 COM interface, to make their network communication look legitimate. Data is encrypted and encoded, and sent using the HTTP protocol.

The response from the server is an HTTP page with backdoor commands and arguments included in a hidden input field. This data is expected to have a specific format that varies across the samples, but the same pattern is used, as shown in Figure 9.

			BS2005	Ketr	ican from 2015			
push call mov nov push call push mov call push mov call push push call	edx ; lpWideCharStr exb. ps. ps. ps. ps. ps. ps. ps. ps. ps. ps	I pu cal no cal	sh ecx ; 1pWideCharStr 11	push call mov push call push push call push mov call push push coul push	ecx ; 1pVideCharStr sub.406470 esi, eax offset asc_418BDC ; "(†(" esi ; char * _strstr offset a? ; "#?#" esi ; char * [ebp+war_2058], eax _strstr offset asc_418BE# ; "^^*" esi ; char * edi, eax _strstr offset asc_418BE# ; "\$\$\$"	pu	strstr offset Buffer offset Buffer (ebpvar_file), eax strstr offset buffer strstr offset buffer offset	; "<<" ; char * ; ">>" ; char * ; " " ; char * ; " " ; char * ;
push push mov call push mov call push mov call push push mov call push push call	offset asc_M08770; """ edi ; Str [edp+150h-Str], eax ebx ; strstr offset asc_M08774; ""\$\$" edi ; Str [edp+150h-var_1180], eax ebx ; strstr offset off_M08778; SubStr edi ; Str edi ; Str edi ; Str edi ; Str ebx, eax ds:strstr offset asc_M0877C; ""%%" edi ; Str [edp+150h-var_1174], eax ds:strstr	I call put	Ceph+0604h+var_C16], eax sh cfset asc_419050; "%%%" sh esi strstr cfph+0604h+var_C30], eax sh cfset asc_419054; ")†)" sh esi strstr d esp, 28h v ebx, eax v ebp+0604h+var_C48], ebx v edx, [ebp+0604h+str5tring] sh dx stsfreeString dx dx stsfreeString	push mov call push push mov call mov add push mov call mov mov call	esi ; char * [ebp+var_2Du0], eax strstr offset asc_M18BEC; ")!)" esi ; char * [ebp+var_2Du0], eax strstr edx, [ebp+responseBody] esp, 28h edx ; bstrString edx, eax ds:SysFreeString eax, [ebp+IMTMLElement] ecx, [eax] edx, [ecx+IMTMLElementUtb1.Release] eax	I jz I te I jz I te I jz	ish offset Buffer iv ebx, eax ill stystr id esp, 28h ip [ebpvar, A01], 0 ic [ebpvar, A04], eax io [c414189 ist edi, edi io c414189 ist edi, edi io c414189 ist edi, ebx io c414189 ist edi, ebx io c414189 ist edi, ebx ist edi, ebx ist edi, ebx ist exp, eax	; "((" ; char *

Figure 9 // Specific format of data received from the C&C server in samples from operation Ke3chang (left) and 2015 Ketrican samples

4.1.4 DATA TRANSFORMATION

In the BS2005 malware samples, a specific two-step transformation is used for the data before it is sent to a remote server. First, the data is encrypted with a custom algorithm and then it is URL-safe, base64 encoded, meaning that all "+" characters are replaced with "*" characters, which allows the data to be transmitted as a part of the URL.

In one of the samples, the following *encryption algorithm* is used:

- Each byte has 0x27 plus its positional index byte added to it
- The byte is then XORed with its positional index byte

The same transformation is used in other samples from operation Ke3chang, except that constants other than 0x27 are used. In the samples discovered in 2015, the malware authors continued with this practice, as shown in Figure 10. Ketrican 2015 backdoors also use the combination of encryption and this URL-safe, base64 encoding and similarly vary the encryption method.

In some of the samples, a similar weak-encryption algorithm is used except that the constant is subtracted instead of being added. In yet other samples, the encryption algorithm has been changed to AES.




Figure 10 // Encryption algorithm used in a BS2005 sample and in a Ketrican backdoor discovered in 2015

4.1.5 FURTHER ATTRIBUTION CONSIDERATIONS

Our conclusions about the backdoors discovered in 2015 were also confirmed in a later Palo Alto Networks report about a malware family they call <u>TidePool</u>, which included two of the samples we analyzed⁸. The Palo Alto Network researchers claim the TidePool malware family is an evolution of BS2005 malware family, which is in accordance with our findings.

However, this fact alone would not be enough to attribute the malware samples detected in 2015 to the Ke3chang group, since we have to consider the possibility of malware reuse between different APT groups. As also stated in the *FireEye report*, the source code used in operation Ke3chang is likely shared among different developers or teams of developers. Thus, we cannot assume that anybody who uses this malware is automatically the Ke3chang group.

Nevertheless, we can confirm that the threat actor behind the samples discovered in 2015 had the same objectives and targeted the same type of organizations as the Ke3chang threat actor – diplomatic organizations and missions. This leads us to believe the group behind the Ketrican samples ESET discovered in 2015 is indeed the same actor that was behind operation Ke3chang.

4.2 Ke3chang activity in 2017 - Ketrican

The Ketrican samples from 2015 described in the previous section and Okrum samples from 2017 could easily look like being part of two independent operations targeted against the same organizations. However, we discovered a direct link between the two malware families - one of the Okrum backdoors⁹ was used to drop a 2017 Ketrican sample¹⁰.

This dropped backdoor had a PE Timestamp set to Aug 08 2017 that, according to our telemetry, appears to be valid. Our analysis showed it was – again – an evolution of backdoors used in operation Ke3chang, exhibiting the same coding style with several improvements. At some point, the attackers appear to have switched the Okrum backdoor to a freshly compiled Ketrican sample.

The samples detected in 2017 closely resemble BS2005 backdoors from operation Ke3chang. The same set of commands and methods of network communication are supported, and the main features remain unchanged.

⁸ SHA-1: 2748A2928B6A4A528709ABA20AEF93D1EC9010F9, 809C53F71549D83ED8AB5BAB312249212F6F4149

⁹ SHA-1: 1D271F22798313650C91C6FC34551CC8492A2019

¹⁰ SHA-1: D3BFB10DB08C6828C3001C1F825ED6A6BF6F6E01

Again, the authors continued to update the same parts of code as we have witnessed before. The special folder used as a working directory was updated to a new value (from Local Appdata/Local Settings to Templates/AppData).

Before the collected data is sent to a C&C server (using the very same technique as in the BS2005 malware), it undergoes the same transformation where encryption is combined with the same URL-safe base64 encoding. The encryption routine was updated to AES or RC4.

The authors also continue to use campaign names to keep track of the ongoing operations and to identify victims. Table 5 lists the IoCs extracted from the Ketrican samples detected in 2017.

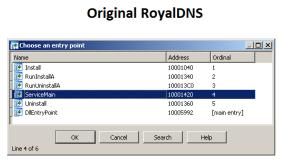
SHA-1	PE Timestamp	C&C server	URI	Campaign Name
58DEA3A56DE1D95353230BE9BBBA582599AFE624	2009-01-14	forcan.hausblow[.]com	-	blue
FE2BF0A613482A40CCF84157361054EE77C07960	2016-12-19	login.allionhealth[.]com	-	login
D3BFB10DB08C6828C3001C1F825ED6A6BF6F6E01	2017-08-08	buy.babytoy-online[.]com	region	fvejautoexp
2C8B145EF5AC177C99DFCB8C0221E30B3A363A96	2017-08-08	newflow.babytoy-online[.]com	-	blue
D8AA9E4918E464D00BA95A3E28B8707A148EC4D7	2017-08-09	buy.babytoy-online[.]com	region	fvejautoexp
9D41B44AF5BAAF581C0D9D7BEF466213BD8BE01A	2017-08-10	press.premlist[.]com	-	press
F2BFDA51BDA3EE57878475817AF6E5F24FFBBB28	2017-08-23	items.babytoy-online[.]com	-	blue

Table 5 // IoCs extracted from the analyzed Ketrican samples discovered by ESET in 2017

4.3 Ke3chang activity in 2017 - RoyalDNS

In 2017, the entities affected by the Ketrican 2015 and Okrum backdoors were targeted with a variation of the RoyalDNS malware, which has already been attributed to the Ke3chang group. Its main characteristic is using the DNS protocol to communicate with the C&C server.

The RoyalDNS sample from the <u>NCC Group</u> report was compiled on June 3, 2017 while the data in the PE header of the newly discovered sample point to a more recent date, September 25, 2017. Both of the samples export the same functions, as seen in Figure 11, and use the very same rare type of communication with the C&C server.



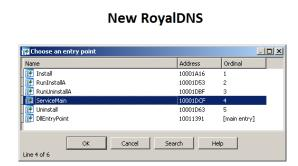


Figure 11 // The functions exported by the RoyalDNS backdoors

To communicate with the C&C server, a list of locally configured DNS servers is retrieved, and then the malware queries for specific TXT records of a C&C domain. The response from the DNS server encapsulates the backdoor commands. An example of such a DNS query packet is illustrated in Figure 12. The new RoyalDNS sample uses a different domain name than the original one:

menorustru[.]com

Figure 12 // DNS query as a method to communicate with the C&C server

4.4 Ke3chang activity in 2018 - Ketrican

In 2018, we discovered new Ketrican samples. Among all the versions of the Ketrican backdoors we've found, these have evolved the most.

An option to load a DLL was added to the traditional set of supported commands. The encryption algorithm has been replaced with the XOR cipher (volume serial number of the C volume is used as the key).

The 2018 Ketrican backdoors use the same method of network communication as the samples from the BS2005 family – a combination of an HTTP request made via an instance of IWebBrowser2 COM object and response HTML pages with hidden input fields. What is different is that instead of using the CoCreateInstance API function to create the COM object instance directly, a <u>registration-free COM</u> technique is used.

Finally, the 2018 Ketrican backdoors share another feature common for Ke3chang group backdoors. They are known to modify specific registry keys and values in order to weaken some security settings of the compromised machine, which can help them further extend their malicious capabilities to provide those not available via the backdoor itself.

For example, Internet Explorer Enhanced Security configuration can be disabled by setting the following registry value:

[HKEY_CURRENT_USER\Software\Microsoft\Windows\CurrentVersion\Internet Settings\ZoneMap]

```
"IEHarden" = 0
```

By setting this value, prevention of script execution and other valuable protections are disabled.

This is not a new feature; the same set of registry keys is changed in <u>BS2005 and Tidepool malware families</u>, and in the Ketrican samples discovered in 2015, 2017 and 2018. The samples from 2018 are, however, the first ones to use PowerShell scripts to modify the keys. The older versions of the malware used registry API functions or the <u>reg.exe</u> utility for that.

SHA-1	PE Timestamp	C&C server	URI	Campaign Name
C1C89A1A1779515EC1DFD0EFFF293615D523279E	2018-02-01	dsmanfacture.privatedns[.]org	-	-
09B7999160C5D0DC9A7443F0FC248B6C23BC0724	2018-07-17	compatsec[.]com	-	-
6BF0923577FE5939DEA66F466B74683AE2EBBC3E	2018-07-17	compatsec[.]com	-	-

Table 6 // IoCs extracted from 2018 Ketrican samples

4.5 Ke3chang activity in 2019 - Ketrican

In March 2019, we detected two new Ketrican samples, one of which was similar to the 2018 Ketrican backdoor, and the other that has evolved from it. The previous Ketrican samples and the samples detected in 2019 largely overlap in commands, network communication, and obfuscation. The 2019 version also modifies the same rare combination of registry values as all earlier Ketrican samples, which is explained in the section above.

There is one noteworthy difference between the previous Ketrican samples and the 2019 ones: instead of executing a new cmd.exe process for each PowerShell command (i.e. to change every registry value), there is only one instance of the process, which communicates with the malware over anonymous pipes.

SHA-1	PE Timestamp	C&C server	URI	Campaign Name
D98D258C234F5CEAD43FD897613B2EA2669AA7C0	2019-01-28	chart.healthcare-internet[.]com	-	-
CE94EC2CFB23D8C662F558C69B64104C78B9D098	2019-04-25	inicializacion[.]com	-	cion

Table 7 // IoCs extracted from 2019 Ketrican samples

5 CONCLUSION

The Ke3chang APT group (a.k.a. APT15) has rightfully been on the radar of security researchers because of its decade-long operation, targeting high-value victims such as diplomatic entities, and other geopolitical aspects associated with them.

While ESET does not engage in attribution of these activities to a particular nation-state, we do attempt attribution of individual malware-driven cyberattacks to a particular APT group.

In this paper we have documented the previously unknown malware, Okrum, detected by ESET in Slovakia, Belgium, Chile, Guatemala and Brazil, documented other suspected Ke3chang activity (using the Ketrican and RoyalDNS malware families), and provided evidence that drives us to the conclusion that all of this is indeed the work of the Ke3chang threat actor.

Just like other known Ke3chang malware, Okrum is not technically complex, but we can certainly see that the malicious actors behind it were trying to remain undetected by using tactics such as embedding the malicious payload within a legitimate PNG image, employing several anti-emulation and anti-sandbox tricks, as well as making frequent changes in implementation. As for the analyzed Ketrican samples, these show visible evolution and code improvements from 2015 to 2019.

What remains to be answered is how the malware was distributed to the victim machines.

ESET will continue to track the malicious activities of the Ke3chang threat group.

6 INDICATORS OF COMPROMISE (IOCS)

6.1 Okrum

6.1.1 ESET DETECTION NAMES

- Win32/Okrum.A
- · Win32/Okrum.B
- Win32/Okrum.C
- · Win32/Okrum.D
- Win32/Okrum.E
- Win32/Okrum.F
- Win32/Okrum.G
- Win32/Okrum.H
- Win32/Okrum.I

6.1.2 SHA-1

- 1CDC632E0A26F39E527ACF7B1CDECD829A6A2B3D
- 1D271F22798313650C91C6FC34551CC8492A2019
- 371B14F8BFD9B5DB098139E7FE2EBD4381CB259C
- 38299BCF0BA25E331939683597F161A3D7121A26
- 48F8BAFB334C6980FB578C09D7297A4B7F5E09E2
- 5FBAFB71CFDF0C93E19882630D05F37C1F756CBF
- 8D7E503D972C03C0F87F2D6F6EF65F1381D21BC6
- A426BCC6317F0D49F0F0B68091E8161C512E22C3
- AD740FD11688B2B39072C7024679CC22878E2619F0E2C3AF0297C80C0A14E95E151FC7DC319ACFC3
- F42A9D85ABE04E721461FE2B52DDC9E0EA411D9E

6.1.3 C&C SERVERS

- finance.globaleducat[.]com
- support.slovakmaps[.]com
- misiones.soportesisco[.]com

6.1.4 MUTEX NAMES

- qDJsxrGpPacRndLdsdIoqesGBv
- SnpcnSHPPxsdfcwzEkmtdv
- zSpgnEHPPcvAltcFzlIscD

6.2 Ketrican

6.2.1 ESET DETECTION NAMES

- Win32/Ketrican.A
- · Win32/Ketrican.B
- Win32/Ketrican.C
- · Win32/Ketrican.D
- Win32/Ketrican.E
- Win32/Ketrican.F
- Win32/Ketrican.G
- Win32/Ketrican.H
- Win32/Ketrican.I
- Win32/Ketrican.J
- Win32/Ketrican.K
- Win32/Ketrican.L
- Win32/Ketrican.M
- Win32/Ketrican.N
- Win32/Ketrican.O
- Win32/Ketrican.P
- Win32/Ketrican.Q
- Win32/Ketrican.R
- · Win32/Ketrican.S
- Win32/Ketrican.T

6.2.2 KETRICAN 2015

6.2.2.1 SHA-1

- 054EB61F2CE6DEB4FE011335CD88EBA530B8D09A
- 10BD61F3FB03632E270FEF3AB6515677405A472F
- 1730D90FFB888877EA2F18198BCC592087218E9A
- 1C7559C57606B359EEB57F0416FE0B2784C01395
- 233FF39DDE5A13CBF78EC1E9C020CF3CF18084E7
- 2748A2928B6A4A528709ABA20AEF93D1EC9010F9
- 43A4CC528134E218B9CEC2FF0C24B5912BF5C032
- 4636E5FB97AFA68F60BE9247F5EB9684CA9CDBA6
- 4C1198F726ACAD7AF78B36F250A128D5E3C52D8C
- 65E3947144F6A3C31BC88E445514A83FCB331AFD
- 7581337DB29E092101E4FD692D01AA26D65FA40A
- 77369D3735B3B2C24CCAA93ECAA903D816EA9CD9
- 809C53F71549D83ED8AB5BAB312249212F6F4149
- 844E710D85DD63AA5BF245CEE94C1CC872429BD3
 86513FE43F2F2D2C486D6265C9098315E774F791
- 94E6CB95585DBB59A61EC4029BC7EBB30BBA57E5
- A23EE1F17B746C1907293C7F8155E3E7DE135648
- AB7F63649BBC53E45DEEB7269BEBD54815AE9E27
- B49EDC05658907C888074905CE234BF3CF58D8A0
- D3A96C0FA84BFEE826E175D4664116A169D15D4E

- D3D0DED17D0029DFD90DA2AE74ADA885779E8926
- D7DFB547033B82765F8B0A6B70A22A4EC204D7A8
- DD753FCBAD4BE31066F278585D14C411DB3D7795

6.2.2.2 C&C servers

- · center.nmsvillage[.]com
- · control.mimepanel[.]org
- daily.huntereim[.]com
- · dream.zepotac[.]com
- dyname.europemis[.]com
- item.amazonout[.]com
- · promise.miniaturizate[.]org
- rain.nmsvillage[.]com
- store.ufmsecret[.]org
- translate.europemis[.]com
- view.beleimprensa[.]org
- wind.deltimesweb[.]com

6.2.3 KETRICAN 2017

6.2.3.1 SHA-1

- 2C8B145EF5AC177C99DFCB8C0221E30B3A363A96
- 58DEA3A56DE1D95353230BE9BBBA582599AFE624
- 9D41B44AF5BAAF581C0D9D7BEF466213BD8BE01A
- D3BFB10DB08C6828C3001C1F825ED6A6BF6F6E01
- D8AA9E4918E464D00BA95A3E28B8707A148EC4D7
- F2BFDA51BDA3EE57878475817AF6E5F24FFBBB28
- FE2BF0A613482A40CCF84157361054EE77C07960

6.2.3.2 C&C servers

- buy.babytoy-online[.]com
- forcan.hausblow[.]com
- items.babytoy-online[.]com
- login.allionhealth[.]com
- newflow.babytoy-online[.]com
- press.premlist[.]com

Note: We have not detected samples using the following C&C servers. We extracted them by observing the similarities in the C&C infrastructure used by the malware.

- grek.freetaxbar[.]com
- items.burgermap[.]org
- upcv.inciohali[.]com
- www1.sanpaulostat[.]com
- cv.livehams[.]com
- · info.audioexp[.]com

6.2.4 KETRICAN 2018

6.2.4.1 SHA-1

- 09B7999160C5D0DC9A7443F0FC248B6C23BC0724
- 6BF0923577FE5939DEA66F466B74683AE2EBBC3E
- C1C89A1A1779515EC1DFD0EFFF293615D523279E

6.2.4.2 C&C servers

- compatsec[.]com
- · dsmanfacture.privatedns[.]org

6.2.5 KETRICAN 2019

6.2.5.1 SHA-1

- D98D258C234F5CEAD43FD897613B2EA2669AA7C0
- CE94EC2CFB23D8C662F558C69B64104C78B9D098

6.2.5.2 C&C servers

- chart.healthcare-internet[.]com
- · inicializacion[.]com

6.3 RoyalDns

6.3.1 ESET DETECTION NAMES

- Win32/RoyalDNS.A
- Win32/RoyalDNS.B

6.3.2 SHA-1

• CE94EC2CFB23D8C662F558C69B64104C78B9D098

6.3.3 C&C SERVERS

menorustru[.]com

7 MITRE ATT&CK TECHNIQUES (OKRUM)

Tactic	ID	Name	Description
	<u>T1059</u>	Command-Line Interface	Okrum's backdoor uses cmd.exe to execute arbitrary commands.
Execution	<u>T1064</u>	Scripting	The backdoor uses batch scripts to update itself to a newer version.
	<u>T1035</u>	Service Execution	The Stage 1 loader creates a new service named NtmsSvc to execute the payload.
	<u>T1050</u>	New Service	To establish persistence, Okrum installs itself as a new service named NtmSsvc.
Persistence	<u>T1060</u>	Registry Run Keys / Startup Folder	Okrum establishes persistence by creating a .lnk shortcut to itself in the Startup folder.
Persistence	<u>T1053</u>	Scheduled Task	The installer component tries to achieve persistence by creating a scheduled task.
	<u>T1023</u>	Shortcut Modification	Okrum establishes persistence by creating a .lnk shortcut to itself in the Startup folder.

Tactic	ID	Name	Description
Privilege Escalation	<u>T1134</u>	Access Token Manipulation	Okrum can impersonate a logged on user's security context using a call to the ImpersonateLoggedOnUser API.
	<u>11140</u>	Deobfuscate/Decode Files or Information	The Stage 1 loader decrypts the backdoor code, embedded within the loader or within a legitimate PNG file. A custom XOR cipher or RC4 is used for decryption.
	<u>T1107</u>	File Deletion	Okrum's backdoor deletes files after they have been successfully uploaded to C&C servers.
	<u>T1158</u>	Hidden Files and Directories	Before exfiltration, Okrum's backdoor uses hidden files to store logs and outputs from backdoor commands.
Defense Evasion	<u>T1066</u>	Indicator Removal from Tools	Okrum underwent regular technical improvements to evade antivirus detection.
	<u>П036</u>	Masquerading	Okrum establishes persistence by adding a new service NtmsSvc with the display name Removable Storage in an attempt to masquerade as a legitimate Removable Storage Manager.
	<u>T1027</u>	Obfuscated Files or Information	Okrum's payload is encrypted and embedded within the Stage 1 loader, or within a legitimate PNG file.
	<u>T1497</u>	Virtualization/Sandbox Evasion	The Stage 1 loader performs several checks on the victim's machine to avoid being emulated or executed in a sandbox.
Credential Access	<u>T1003</u>	Credential Dumping	Okrum was seen using <u>MimikatzLite</u> and modified <u>Quarks PwDump</u> to perform credential dumping.
	<u>T1083</u>	File and Directory Discovery	Okrum was seen using <u>DriveLetterView</u> to enumerate drive information.
	<u>T1082</u>	System Information Discovery	Okrum collects computer name, locale information, and information about the OS and architecture.
Discovery	<u>T1016</u>	System Network Configuration Discovery	Okrum collects network information, including host IP address, DNS and proxy information.
Discovery	<u>T1049</u>	System Network Connections Discovery	Okrum used <u>NetSess</u> to discover NetBIOS sessions.
	<u>T1033</u>	System Owner/User Discovery	Okrum collects the victim user name.
	<u>T1124</u>	System Time Discovery	Okrum can obtain the date and time of the compromised system.
Collection	<u>T1056</u>	Input Capture	Okrum was seen using a keylogger tool to capture keystrokes.
	<u>T1002</u>	Data Compressed	Okrum was seen using a RAR archiver tool to compress data.
Exfiltration	<u>T1022</u>	Data Encrypted	Okrum uses AES encryption and base64 encoding of files before exfiltration.
	<u>T1041</u>	Exfiltration Over Command and Control Channel	Data exfiltration is done using the already opened channel with the C&C server.
	<u>T1043</u>	Commonly Used Port	Okrum uses port 80 for C&C.
	<u>T1090</u>	Connection Proxy	Okrum identifies a proxy server if it exists and uses it to make HTTP requests.
Command	<u>T1132</u>	Data Encoding	The communication with the C&C server is base64 encoded.
And Control	<u>T1001</u>	Data Obfuscation	The communication with the C&C server is hidden in the Cookie and Set-Cookie headers of HTTP requests.
	<u>T1071</u>	Standard Application Layer Protocol	Okrum uses HTTP for communication with its C&C.
	<u>T1032</u>	Standard Cryptographic Protocol	Okrum uses AES to encrypt network traffic. The key can be hardcoded or negotiated with the C&C server in the registration phase.

ABOUT ESET

For 30 years, <u>ESET®</u> has been developing industry-leading IT security software and services for businesses and consumers worldwide. With solutions ranging from endpoint and mobile security, to encryption and two-factor authentication, ESET's high-performing, easy-to-use products give consumers and businesses the peace of mind to enjoy the full potential of their technology. ESET unobtrusively protects and monitors 24/7, updating defenses in real time to keep users safe and businesses running without interruption. Evolving threats require an evolving IT security company. Backed by R&D centers worldwide, ESET becomes the first IT security company to earn <u>100 Virus</u> <u>Bulletin VB100</u> awards, identifying every single "in-the-wild" malware without interruption since 2003. For more information, visit www.eset.com or follow us on <u>LinkedIn</u>, <u>Facebook</u> and <u>Twitter</u>.

