APT

Sphinx (APT-C-15)

Targeted cyber-attack in the Middle East

Sphinx (APT-C-15)

Targeted cyber-attack in the Middle East

Table of Contents

1.	Ove	rview	3		
2.	Payl	oad Delivery	4		
	1)	Watering Holes on Social Websites	4		
	2)	Lure Documents	6		
	3)	Self-camouflage	8		
3.	Mal	ware Analysis - ROCK	9		
	1)	Functionality Brief	9		
	2)	Infrastructure	9		
	3)	C2 Communication1	1		
	4)	Attack Techniques1	3		
4.	Corr	elation Analysis14	4		
	1)	Attackers' Facebook Accounts14	4		
	2)	PDB Paths1	5		
	3)	Lure Documents	5		
	4)	njRAT1	5		
	5)	Geo-location of C21	6		
Арр	Appendix A: Sample Sources in Hebrew17				
Арр	endi>	B: Updated Detection Results of the Samples1	8		

Timeline of the report updates

April 29, 2016, brief report and sample analysis report were drafted.

May 12, 2016, comprehensive analysis report was completed.

June 20, 2016, the public version of the report was updated.

1. Overview

Operation Sphinx is a cyber-espionage activity in the Middle East. The main victims are political and military organizations in Egypt, Israel and possibly other countries. Sensitive data theft is what the attackers plotted for during the period from June, 2014 to November, 2015 when the activity was in its prime. We encountered some timestamps of the samples to be as early as December, 2011 which suggests the attack might be started much earlier, though further sound proof is needed. The main approach of Sphinx is watering hole attack on social websites. Until now, we have obtained 314 pieces of sample malicious codes and 7 C2 domains.

A common method attackers use to hide their trace is to cloak malicious exe files with Word or PDF icons so that users will not tell the difference without looking into the file attribution or property. The Sphinx attackers adopt it as well, but they also attempt to conceal the attacks by making the master program "invisible". In our analysis, Sphinx' master program was found to be disguised with Word icon in order to trap users to click. Upon clicking, the master program released several DLL files. The files can be categorized into 9 types of plugin modules by functionality. The core DLL fill could be self-started after registering as a plugin of the resource management panel. Then, based on different configurations, remote injection was triggered to inject other functional DLL to corresponding running process. This way, when the malware was running, the master program had already been split into several imperceptible pieces. That decreases the risk for the targets to realize the existence of the malware. Multiple encryption algorithms were adopted simultaneously to hamper the detection.

Seeing from the PDB paths, we suspect that the attackers were using continuous integration tools, which indicts that the scale of operation may massive and the developers of the malware are professionals in relevant fields. Furthermore, we speculate that some third party organizations were involved in helping develop the malware to support the Middle East's attackers.

2. Payload Delivery

1) Watering Holes on Social Websites

One of the lure documents was found in the comments area on Israeli Army's Facebook. It shows the attackers took advantage of this social websites to deliver the payload because their targets often visit it. This is the watering hole that has been seen as compromise vector in many cyber-attacks. Traditionally, watering holes attacks can be categorized into two types by approach:

- a. Attackers will usually study and capture the website that their targets often visit. Then malware code (usually the scripts exploit some vulnerability) is directly embedded on the site. Now, the site is infected with Trojan and the trap is ready for victims. When the targets visit the site and click infected pages, the malware will be implanted in their computer if the network environment matches attackers preset conditions.
- b. Attackers will capture a website and replace certain application or link on it with malicious download link. Once target visits the site and download the file in the link, malware will be implanted in the victim's computer. Typical cases are the Havex Trojan¹ (also known as Dragonfly or Energetic Bear) unrevealed in 2014 and OceanLotus in late May, 2015².

The commonness the two approaches share is attackers need to obtain the authorization to modify the website they aim to capture. However, in Sphinx attacks, it is much easier to get authorized to deploy the watering holes because they just need to simply register a Facebook account. That is all they need to be free to scatter malicious links in the comments' area. It is a new approach in setting up watering holes in APT attacks.

¹ Havex Hunts For ICS/SCADA Systems, <u>https://www.f-secure.com/weblog/archives/00002718.html</u>

² APT Group OceanLotus, <u>https://ti.360.com/upload/report/file/OceanLotusReport.pdf</u>



Picture 1 Location of the samples on Facebook

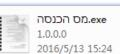
The table below shows detailed download link and MD5 of the RAR file from the link:

Malicious Download Link	hxxp://israelleaks.is-a-chef.com/leaks/isleaks.rar		
Status of the Domain	Invalid, already been marked as "sinkhole" by security vendors		
MD5 of the Downloaded RAR File	1e4ed1704e31917f8652aa0078a85459		

Lure documents in the RAR file are about the amendment on individual income tax regulations. The original exe icon has been replaced with a PDF or Word icon to induce targets to click.

PDF	pdf.מס הכנסה- עדכונים
Å	Adobe Acrobat Document
po	452 KB

W	docx.מס הכנסה
W ^a	Microsoft Word 文档
	10.4 KB



Picture 2 Lure documents in RAR file folder

With in-depth analysis, we found that 10 social website accounts in total were compromised in the attacks, including Israeli Army, Israeli Navy and other accounts related with Israeli military and government. Malicious comments are intense from late January to early February in 2015. The content containing a malicious link are mostly about the aforementioned adjustments of individual income tax.

*Please review Appendix A for a whole list of the sites.



Picture 3 C2 domain took over by Kaspersky using sinkhole technique

2) Lure Documents

There are two types lure documents and the contents can tell APT researchers what fields and geos the attackers were targeting.

(A) Egypt - Arabic

ملاحظات	رقم	المحافظة	تاريخ	مكان الاعتقال	الفرقة	الكلية	الأسم	
	المحضد		الاعتقال					
	ر							
	7399	القاهرة	12/28	داخل الحرم	الثالثة	دراسات	1 ألاء محمد عبد العال	.1
		16ش ابر اهيم		الجامعي		اسلامية وعربية	_	
		عبدالقادر_		Ť				
		الأميرية						
		الزيتون .						
بحوزتها شنطة	7399	القاهرة	12/28	داخل الحرم		دراسات	2 سارة محمد	.2
بها زجاجة خل		16ش ابر اهيم		الجامعي		اسلامية وعربية	عبدالعال	
وزجاجة خميرة		عبدالقادر		Ť				
وماسك غاز		الأميرية						
وسجادة صلاة		الزيتون .						
مدون على								
ظهرها مواعيد								
المظاهرات								
	7399	القاهرة _ 22	12/28	داخل الحرم	الاولى	كلية تجارة	3 ایات اللہ ممدوح	.3
		ش الهيئة		الجامعي	-		حسنين	
		العامة						
		لتعاونيات البناء						
		_ بالبساتين						

ملف المعتقلات بجامعة الازهر فك الله أسرهن

Picture 4 Lure documents – 1

In the original lure document³, the YouTube video links showing the arrests of students from Al-Azhar University that against the coup are included at the end of the file.

³ hxxps://docs.google.com/file/d/0ByavzARTLomhc3hFeFhGN1JOOE0/edit?pli=1



Picture 5 Lure Document - 2

The name "annonymous rabaa" on the picture is an Egyptian hacker group that compromise government official sites to protest the slaughter in August, 2013.



Picture 6 Lure document – 3

This document quotes the adjustments of Israeli individual income tax.

3) Self-camouflage

The malware either cloak itself with documentation and image icon, or with application icon. The picture below shows a fake Adobe Flash installer file.



Picture 7 Impersonation of a document



Picture 8 Impersonation of an Adobe Flash application

With the former approach, no document or image will pop-up upon clicking; while with the latter approach, the legitimate installer file will be released after the malware finishes its installation.

The 9 plugin modules are disguised as Office components. In earlier version of the malware, the installation directory is %UserProfile%\AppData\Roaming\officeplugin. But later versions changed the path to be under C:\Program Files\{GUID}, for instance, C:\Program Files\{59f0641e-45ac-11e5-af9e-b8ca3af5855f} is a piece of malware that pretends to be a system component.

属性	值
说明	
文件说明	dactyls. dll
类型	应用程序扩展
文件版本	1.0.0.0
产品名称	Microsoft Office Plugin
产品版本	1.0.0.0
版权	Copyright (c) Microsoft Corporati
大小	198 KB
修改日期	2016/4/18 13:56
语言	语言中性
原始文件名	dactyls. dll

Picture 9 File Property of the Malware

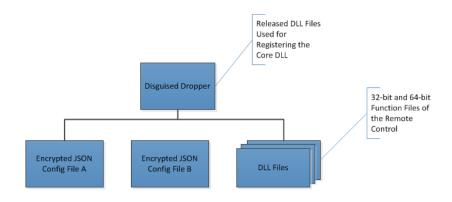
3. Malware Analysis - ROCK

1) Functionality Brief

ROCK Trojan plays a main role in the Sphinx attacks. This malware family was developed by the attackers themselves or was customer-made by a third party group. We also found a variant of the njRAT family in another sample which we will introduce in another chapter.

The malware impersonated Word documents, images or installation programs in the attempt to disguise itself as PDF files, pictures or Flash installers to induce the users to click.

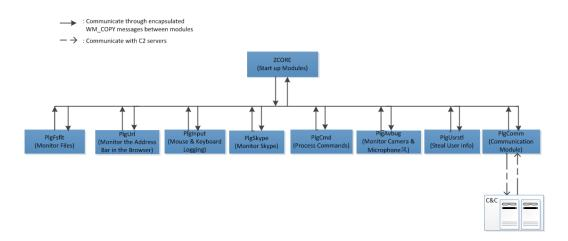
The main purpose is to steal sensitive information from the victims, such as system information, account & password and search history saved in the browser. It also monitors victims through Skype chatting history, cameras, microphones and keyboard & mouse logging. The information collected will then be encrypted and passed back to specific C2 servers.



2) Infrastructure

Picture 10 Infrastructure of the malware

Configuration data of all the modules is saved in JSON configuration file. The file decides, to name a few, whether to run the module or not, what encryption key to use on the data files, what pixels and intervals of the screenshots and audio recordings are required, as well we what running process the master program should be injected in. It also provides the user ID (rkuid), due date, C2 address, etc.



Picture 11 Modules and Functionalities

The dropper releases 20 DLL files in total with ten 32-bit and ten 64-bit. Each module is composed of two versions to be compliant with 32-bit and 64-bit system.

Module name	Functionality	
zcore	Master program	
zulib	API function encapsulation	
plgcmd	Obtain system info, screenshots, startup/end progress	
plgcomm	Communication	
plginput	Mouse and keyboard logging	
plgurl	Monitor the content in web browser's (IE, FireFox, Chrome) address bar	
plgskype	Save and pass back Skype chatting history, screenshots and audio records	
plgavbug	Monitor through camera and microphone, send back the records	
plgusrstl	Steal user information, including account name & password, search history,	
	cookies, Pidgin (IM software) account	
plgfsflt	Monitor and pass back data of specific file types like doc, docx, ppt, pptx, xls, xlsx,	
	odf, txt, pdf, rtf, jpg, jpeg, gif, png	

When the master program Zcore is started, it decrypts the configuration file under installation directory and decides whether to inject into certain process according to the module status (true/false) in the configuration file.

Function modules:

- Zcore.dll core module: mainly responsible for loading other function modules and injecting them to certain process; register, update and uninstall modules, distribute logs and messages
- Plgcmd.dll command module: obtain system information, delete file and directory, take screenshots, upload saved documents, start and end process.
- Plgcomm.dll communication module: transfer data generated and encrypted by other modules to specific C2 server. The module sends a request to the server per minute to

acquire remote commands.

The cross-process communication between each module is completed via WM_COPYDATA messages. Every message begins with 0x34AB541 which is the unique identification. The body of the message is transferred in JSON codes.

3) C2 Communication

The message is transferred in data package to server port 80 through HTTP POST. Sensitive strings in the package are replaced after querying the mapping table of JSON configuration file.

```
POST /nouba/gadling.php HTTP/1.1
Content-Type: multipart/form-data; boundary=1d1aacffe72bea0
User-Agent: Mozilla/5.0 (compatible; MSIE 10.0; Windows NT 6.1; Trident/6.0)
Host: 86.105.18.107
Content-Length: 81
Connection: Keep-Alive
--1d1aacffe72bea0
Content-Disposition: form-data; name="affront"
overdosage
HTTP/1.1 200 OK
Date: Tue, 10 May 2016 07:24:08 GMT
Server: Apache/2.2.22 (Ubuntu)
X-Powered-By: PHP/5.3.10-1ubuntu3.18
Content-Length: 32
Keep-Alive: timeout=5, max=100
Connection: Keep-Alive
Content-Type: application/json
{"overdosage":"-1572257467"} POST /nouba/gadling.php HTTP/1.1
Content-Type: multipart/form-data; boundary=1d1aacffed21cb0
User-Agent: Mozilla/5.0 (compatible; MSIE 10.0; Windows NT 6.1; Trident/6.0)
Host: 86.105.18.107
Content-Length: 183
Connection: Keep-Alive
--1d1aacffed21cb0
Content-Disposition: form-data; name="affront"
phenocryst
--1d1aacffed21cb0
Content-Disposition: form-data; name="liminess"
gubbinses
--1d1aacffed21cb0--
HTTP/1.1 200 OK
Date: Tue, 10 May 2016 07:24:08 GMT
Server: Apache/2.2.22 (Ubuntu)
X-Powered-By: PHP/5.3.10-1ubuntu3.18
Content-Length: 17
Keep-Alive: timeout=5, max=99
Connection: Keep-Alive
Content-Type: application/json
```

{"blanco":[]}

Picture 1 C2 Communication

```
POST /nouba/gadling.php HTTP/1.1
Content-Type: multipart/form-data; boundary=1d1aacffe72bea0
User-Agent: Mozilla/5.0 (compatible; MSIE 10.0; Windows NT 6.1; Trident/6.0)
Host: 86.105.18.107
Content-Length: 81
Connection: Keep-Alive
--1d1aacffe72bea0
Content-Disposition: form-data; name="request"
ip
HTTP/1.1 200 OK
Date: Tue, 10 May 2016 07:24:08 GMT
Server: Apache/2.2.22 (Ubuntu)
X-Powered-By: PHP/5.3.10-1ubuntu3.18
Content-Length: 32
Keep-Alive: timeout=5, max=100
Connection: Keep-Alive
Content-Type: application/json
{"ip":"-1572257467"}
POST /nouba/gadling.php HTTP/1.1
Content-Type: multipart/form-data; boundary=1d1aacffed21cb0
User-Agent: Mozilla/5.0 (compatible; MSIE 10.0; Windows NT 6.1; Trident/6.0)
Host: 86.105.18.107
Content-Length: 183
Connection: Keep-Alive
--1d1aacffed21cb0
Content-Disposition: form-data; name="request"
list
--1d1aacffed21cb0
Content-Disposition: form-data; name="type"
command
--1d1aacffed21cb0--
HTTP/1.1 200 OK
Date: Tue, 10 May 2016 07:24:08 GMT
Server: Apache/2.2.22 (Ubuntu)
X-Powered-By: PHP/5.3.10-1ubuntu3.18
Content-Length: 17
Keep-Alive: timeout=5, max=99
Connection: Keep-Alive
Content-Type: application/json
{"filelist":[]}
```

Picture 13 Restored Strings of C2 Communication

C2 communication modules is injected into the browser process and the port used to send data to C2 server is port 80, these two methods perfectly cloak the attack among the normal traffic.

4) Attack Techniques

Random file names

The module files are re-named randomly after being released by the Dropper and the names are stored in the JSON file (usually nouns in English, for instance, gendarme.dll, jerques.dll).

```
"name": "plugins",
" children ": [
  {
    "name": "plgcmd",
    "_children_": [
      {
        "value": "explorer.exe",
        "name": "procname"
      },
      {
        "value": "puggree.dll",
        "name": "binary name"
      },
        "value": "birthright.dll",
        "name": "binary_name32"
      },
      {
        "value": 5,
        "name": "timeout"
      },
```

Picture 14 File name of the modules

String Encryption

All the strings are encrypted by several encryption algorithms.

```
push
        48h
        edx, OAh
mov
        dword_1002BB24, 0D600F4h
MOV
mov
        ecx, offset dword 1002BB24
        dword_1002BB28, 0C700CBh
MOV
        dword_1002BB2C, 0D700C1h
mov
        dword_10028830, 0ED00D7h
mov
mov
        dword_1002BB34, 0A400C0h
call
        decode1_
```

Picture 15 String Encryption

API function encapsulation

A great amount of API functions (over 300) are encapsulated in zulib (a dynamic dll library) to hamper static analysis from security software.

xor	eax, eax
mov	[ecx], ax
call	ds: <mark>RUDD_113</mark>
push	10h
push	offset xmmword_10029634
mov	dword_1002962C, eax
call	ds:RUDD_199
push	offset xmmword_10029634
push	20h
push	offset xmmword_10029644
call	ds:RUDD_329

Runtime without master program

The core module is started up as an extension of explorer.exe. Other modules are injected into certain processes according to the configuration file. Therefore, there is no master program running during the malware runtime which makes the malicious activities hard to be noticed. Even though sometimes users may sense the abnormity, they would still relax their vigilance at last with checking attempt ending up in vain.

Process injection

The master module runs in a legitimate explorer which security software will not intercept. Communication module is usually injected into the browser process. But if there is no browser process, the malware will give up communicating with C2 server. The data theft module is injected into security software so as to make the malware's trace inconspicuous when it traverses files.

PE and config file encryption

PE files in the dropper are compressed by zlib and encrypted by AES algorithms, as well as the configuration files released by the dropper.

No matter on dynamic or static combat, the attack tactics indicts that these malware developers must have spent time and efforts studying security software to compile customer-made malware so as to avoid detection and cover its trace.

4. Correlation Analysis

1) Attackers' Facebook Accounts

Attackers' Facebook account
https://www.facebook.com/ofir.hadad.963
https://www.facebook.com/rafi.partook
https://www.facebook.com/people/%D7%90%D7%95%D7%94%D7%93-%D7%A4%D7%93%D7%
99%D7%93%D7%94/100007696628947
https://www.facebook.com/tuti.rotam.5

These Facebook accounts played important roles in the watering hole attacks.

2) PDB Paths

PDB paths
C:\Users\user\bamboo-agent-home\xml-data\build-dir\ROCK-RW2-BRW6R\x64\Release-RkLibDll
Z:\rootkits\windows\zico\x64
Z:\build\rootkits\windows\zico\Release

We have the below discoveries based on the PDB paths:

- The ID of the developer is zico
- The name of the program is ROCK-RW2-BRW6R
- The internal name used is rootkits

3) Lure Documents

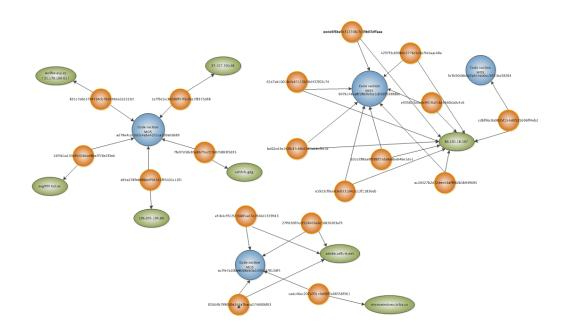
File Name	English		
أسرهن الله فك الازه ربجامعة الصعتق لات مف	Detention of Al-Azhar University students the		
(1).pdf	file may Allah free them(1).pdf		
للمقاومة الثوري الحراك استراتيجية	Revolutionary movement of people's		
File1.pdf\لاشتعبية	resistance strategy/File1.pdf		
pdf.עדכונים -הכנסהמס∖מלכודת הכנסהמס	Adjustment on individual income tax.pdf		
File1.pdf\ال ثورية ال مجموعات تنظيم	Organizing revolutionary groups/File1.pdf		
امن الد كامن السيطرة مخططسديذاء ولاية	The state of the Sinai-scheme/underlying		
pdf.ال مطار د	security control Chaser.pdf		
توجيه\ال كامن الاسديطرة مخططسديناء ولاية	The state of the Sinai-scheme/underlying car		
pdf.ال مبانيضد ال مفخخة السيارات	bombs directed against buildings control.pdf		
The state of the Sinai-scheme/unde هنسبة\الكامن الاسيطرة مخططسديناء ولاية			
pdf.ف اسطين من الـ المتفجرات	explosives engineering control of		
	Palestine.pdf		

The file names give us the hint that the attacks are related with Egypt and Israel.

4) njRAT

52f461a133e95328ccd9ba7f70e2f3e6 is a remote control released by the samples and disguised in an Adobe.pdf icon. The remote control is a variant of njRAT malware family which is prevalent in the Middle East.

5) Geo-location of C2



Picture 16 Associations between samples and CC

C2 IP 196.205.194.60 is one of the samples that locate in Egypt. Incoherence, the C2 IP 196.205.194.61 of njRAT released by it is also in Egypt.

MD5	Malware Family	C&C IP	Geo location
52f461a133e95328ccd9ba7f70e2f3e6	ROCK	196.205.194.60	Egypt
c80b3fb9293a932b4e814a32e7ca76d3	njRAT	196.205.194.61	Egypt

Appendix A: Sample Sources in Hebrew

Links to Social Websites	Site Owners	Dates
hxxps://www.facebook.com/320924244852/photos/pb.32092424485222075	Shayetet 13 - Israeli	9:01pm, Jan. 31, 2015
20000.1449772632./10150705915184853/?type=3&theater	special forces unit	
hxxps://www.facebook.com/527045137305930/videos/918743024802804/	Israel Defense Forces (IDF)	8:33pm, Jan. 31, 2015
hxxp://statuscope.co.il/%D7%9E%D7%99-%D7%94%D7%99%D7%90-%D7%94	Israeli Navy	11:15:25, Feb. 4, 2015
%D7%99%D7%97%D7%99%D7%93%D7%94-%D7%94%D7%98%D7%9B%D7%		
A0%D7%95%D7%9C%D7%95%D7%92%D7%99%D7%AA-%D7%A9%D7%9C-%D		
7%96%D7%A8%D7%95%D7%A2-%D7%94%D7%99%D7%9D-%D7%90%D7%A9		
%D7%A8-%D7%96%D7%9B%D7%AA%D7%94-%D7%91%D7%AA%D7%97%D7		
%A8%D7%95%D7%AA?id=c917c8e2		
hxxps://www.facebook.com/555898814436639/photos/a.556290817730772.	Israeli political	3:36pm, Feb. 2, 2015
145251.555898814436639/1019290754764107/?type=3&p=10	commentaries	
hxxps://www.facebook.com/miri.regev.il/photos/a.538483556248464.10737	Israeli Culture and Sports	6:09pm, Feb. 3, 2015
41833.118410851589072/751248248305326/?type=1&theater	Minister - Miri Regev	
hxxps://www.facebook.com/maarivonline/videos/641901115916051/	Israeli media -Maariv	6:22pm, Feb. 1, 2015
	Online	
hxxps://webcache.googleusercontent.com/search?q=cache:nBi1mbSVr4MJ:ht	Caracal Batallion -	5:33, Jan. 31, 2015
tps://www.facebook.com/%25D7%2592%25D7%2593%25D7%2595%25D7%2	infantry combat battalion	
593-%25D7%25A7%25D7%25A8%25D7%25A7%25D7%259C-60398431629646	of the IDF	
6/+&cd=6&hl=en&ct=clnk≷=us		
hxxps://webcache.googleusercontent.com/search?q=cache:rtCajoBx_3QJ:htt	Israeli Army	2:14, Feb. 1, 2015
ps://www.facebook.com/Israe.Army/+&cd=8&hl=en&ct=clnk≷=us		
hxxps://www.facebook.com/%D7%97%D7%99%D7%9C-%D7%94%D7%99%D	Israeli Navy	9:00pm, Jan. 31, 2015
7%9D-553700681378193/		
hxxps://www.facebook.com/IAFGiyus/photos/a.364384073628468.82320.32	Israeli Air Force	Feb. 3, 2015
1086041291605/846002125466658/?type=1&theater		

Appendix B: Updated Detection Results of the Samples

SHA256: f9ec1f6e1895f147758e1f	4845b24659d5f54e43f3386a6a08cc80550a91d642	
文件名: Uninstaller 19.0		() () () () () () () () () () () () () ()
检出率: 1 / 56		0 🙂 0
分析日期: 2016-05-12 02:54:33 UT	C(2 天, 5 小时 前)	
■ 分析 Q File detail 1 其他信息	● 评论 0	
反病毒软件	结果	病毒库日期
Qihoo-360	HEUR/QVM10.1.Malware.Gen	20160512
ALYac	•	20160512
AVG	•	20160512
AVware	•	20160511
Ad-Aware	•	20160512
AegisLab	•	20160512
AhnLab-V3	•	20160511
Alibaba	•	20160511
Antiy-AVL	•	20160512
Arcabit	•	20160512
Avast	ø	20160512
Avira (no cloud)	0	20160512
Baidu	٥	20160511