The Arsenal Behind the Australian Parliament Hack

blog.yoroi.company/research/the-arsenal-behind-the-australian-parliament-hack

ZLAB-YOROI

February 26, 2019



Introduction

In the past days, an infamous cyber attack targeted an high profile target on the APAC area: the Australian Parliament House. As <u>reported</u> by the Australian prime minister there was no evidence of any information theft and the attack has been promptly isolated and contained by the <u>Australian Cyber Security Centre</u> (ACSC), however the attackers gained access the ruling Liberal and National coalition parties networks as well as the opposition Labor Party, just few months before the federal election. The first technical insight points to sophisticate state sponsored threat actors operating in the Pacific region, but no official statement has been published and the speculation that China was behind the attack is not confirmed in any way.

Contextually to the cyber incident disclosure to the public, the ACSC declassified some of the samples involved in the parliament hack, so the Cybaze-Yoroi ZLab team decided to investigate these artifacts to have an insight of Tools and Capabilities of part of this APT cyber arsenal.

Technical analysis

All the analyzed files seem to be related to a post-exploitation phase, where the attacker leveraged them to conduct data exfiltration and lateral movements. All the modules don't belong to an open-source post-exploitation framework, like Metasploit or Empire, but they seem to be written from scratch using the high-level language C# on top of the .NET Framework.

The LazyCat DLL

The firstly analyzed sample is known in the InfoSec community. The malware is named LazyCat, mainly derived by the famous Mimikatz pentest tool.

Hash	Sha256: 1c113dce265e4d744245a7c55dadc80199ae972a9e0ecbd0c5ced57067cf755b
Threat	LazyCat
Descrip- tion	LazyCat DLL to perform local privilege escalation
Ssdeep	1536:kxnT6jqsSwI1ChVKt5QtkJBDbFw+IPpUuOE7qBp69bfeL:kxCpSz1CyIGrbgKuN- S69bA

Table 1: Information about LazyCat sample.

A first static analysis shows the library is written in .NET, with no heavy obfuscation, and therefore easily revertable to its source-code like representation.

□ Sile: 1c113dce265e4d744245a7(55dadc80199ae972a9e0ecbd0c	File Name	C:\Users\admin\Desktop\1c113dce265e4d744245a7c5				
ced57067cf755b.dll	File Type	Portable Executable 32 .NET Assembly				
── II Dos Header ─── II Nt Headers	File Info	No match found.				
I File Header 	File Size	83.00 KB (84992 bytes)				
 Data Directories [x] 	PE Size	83.00 KB (84992 bytes)				
— 🗉 Section Headers [x] — 🗀 Import Directory	Created	Tuesday 19 February 2019, 10.50.27				
Carl Contractory Carl Contractory Carl Contractory Carl Contractory	Modified	Monday 18 February 2019, 11.35.08				
	Accessed	Tuesday 19 February 2019, 10.50.27				
└──	MD5	3D129263F6A48647F103A04446FB0C2F				
	SHA-1	8C4371C6431777FC50A83BD0BC3D82DBAB016823				

Figure 1: Static info about LazyCat sample.

LazyCat (1.0.0.0)	. 16	
🚽 🔛 LazyCat.dll		
Þ 🖴 PE		t // Token: 0x02000004 RID: 4
Riferimenti		// IOKMI: 0X220000 ALD: 4
▶{}.		
A { } LazyCat		// Token: 0x06000018 RID: 24 RVA: 0x00002190 File Offset: 0x00000390
LazyCatFunc @02000004		public static Process[] OpenProcess(string ProcessName, int ProcessID)
4 { } LazyCat.Extension		
ArrayExtension @0200001		Token.GetCurrentThreadToken(983551u).EnablePrivilege("SeDebugPrivilege");
♦ <t> AutoList <t> @0200001D</t></t>		if (ProcesSID != 0)
BinaryReaderExtension @		
FileMapping @02000021		
Handle @02000022		
IntPtrExtension @0200002		Process.GetProcessById(ProcessID)
Log @02000020		
ProcessExtension @02000		if (ProcessName != null && ProcessName != string.Empty)
ProcessModuleExtension		
Psapi @0200002A		return Process.GetProcessesByName(ProcessName);
ServiceControllerExtensio		
SystemScope @02000027		
Token @02000029		
TokenPrivilege @0200002		// Token: 0x06000019 RID: 25 RVA: 0x000021DC File Offset: 0x000003DC
LazyCat.local_privilege_escala		public static Token[] GetProcessIder(Process) process, string Filter, bool FechAll)
RottenPotato @0200001C		Juit static tokenij detrocesstoken(rocess process, stoing riter, dool rechti)
I LazyCat.LogEraser		return process.GetProcessToken(Filter, FechAll);
4 { } LazyCat.Network		
TcpRelay @02000012		
4 { } LazyCat.WinApi		
Advapi32 @02000005		public static void DumpNemory(Process Process, string Output)
ComUtils @0200000B		
DbgHelp @0200000C		using (FileStream fileStream = new FileStream(Output, FileMode.Create))
IEnumSTATSTG @0200000		DbgHelp.MiniDumpWriteDump(Process.Handle, Process.Id, fileStream.SafeFileHandle, DbgHelp.MINIDUMP TYPE.MiniDumpWithFullMemory, IntPtr.Zero, IntPtr.Zero
IMarshal @0200000A		
IStorage @02000009		
Kernel32 @0200000D		FileSecurity accessControl = File.GetAccessControl(Output);
Netapi32 @0200000E		NTAccount identity = new SecurityIdentifier(WellKnownSidType.BuiltinUsersSid, null).Translate(typeof(NTAccount)) as NTAccount;
Ntdll @0200000F		accessControl.AddAccessRule(new FileSystemAccessRule(identity, FileSystemRights.FullControl, AccessControlType.Allow)):
Secur32 @02000010		File.SetAccessControl(Output, accessControl):

Figure 2: Part of malware's code.

An interesting function spotted in the code reveal its capability to inspect and gather the contests of an arbitrary process memory, through the usage of the *MiniDumpWriteDump* function belonging to *DbgHelp* library. The function's result will be stored in a file just created using "Output" string parameter as name (Figure 3).



Figure 3: *DumpMemory* function.

Moreover, the malware is able to start a "TcpRelay" service, probably with the intent of create a route between the attacker's network and the victim's one and then to make the lateral movements easier.



Figure 4: StartTcpRelay function.

Exploring source code, a particular module named "RottenPotato" emerges. It contains some interesting functions, such as "findNTLMBytes" and "HandleMessageAuth", related to the post-exploitation phase in MS Windows environments. After a quick search, it is possible to discover it is an open source tool publicly available on GitHub at <u>https://github.com/foxglovesec/RottenPotato</u>.

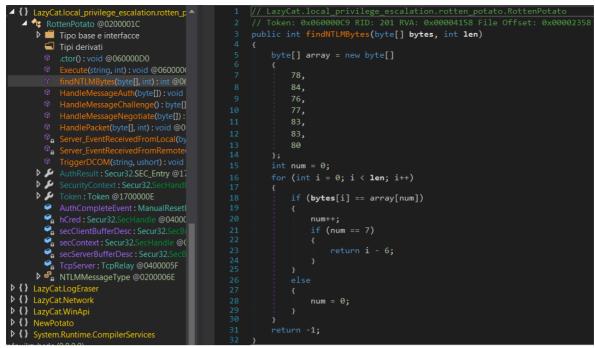


Figure 5: findNTLMBytes function.

Making a diff analysis between the Github source code and the malware's one, emerges that some functions included into malware's *RottenPoteto* are not present into public source code. This indicates that the cyber attacker has further weaponized the code to make it more effective for the malicious goal. At the same time, the usage of code publicly available and open source tools makes more difficult a punctual attribution of the weapons to a particular cyber group.

The LazyCat sample owns a specific module clerks to cover tracks, named "LogEraser".

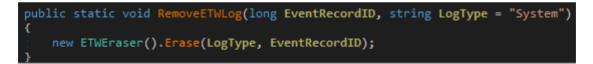


Figure 6: LazyCat.LogEraser module.

The main function of the module is "*RemoveETWLog*" which has the purpose of delete the ETW (Event Tracing for Windows) files related to the malicious actions the attacker has done.



Figure 7: Code to delete Windows log events.

As shown in the above figure, the malware scans all the records belonging to the Windows Log and, if the record ID is equal to the given ID, it will be deleted.

At time of analysis, the sample had a middle-low detection rate, probably due to the customization of open source code-snippets; the result of VirusTotal analysis is visible in the following figure:

28/70	File name Lazy File size 83 Ki	3dce265e4d744245a7c55dad Cat.dll	c80199ae972a9e0ecbd0c5cec	57067cf755b	
Ad-Aware	Trojan.Gener	icKD.41028461	AegisLab	Trojan.M	SIL.Agent.4!c
ALYac	A Backdoor.Za	pchast	Arcabit	Trojan.Ge	eneric.D2720B6D
BitDefender	🛕 Trojan.Gener	icKD.41028461	CrowdStrike Falcon	🛕 win/mali	icious_confidence_100% (W)
Emsisoft	Trojan.Gener	icKD.41028461 (B)	eScan	Trojan.Ge	enericKD.41028461
ESET-NOD32	a variant of N	ISIL/HackTool.LazyCat.A	Fortinet	MSIL/Laz	zyCat.A!tr
GData	Win32.Trojar	n.Agent.1U5LUN	K7AntiVirus	Hacktool	(0054820e1)
K7GW	Hacktool (00	054820e1)	Kaspersky	A Backdoor	r.MSIL.Agent.aaem
McAfee	HackTool-La	zyCat	McAfee-GW-Edition	HackTool	l-LazyCat
Microsoft	HackTool:MS	IL/LazyCat.YA!MTB	Palo Alto Networks	generic.n	nl
Panda	Trj/GdSda.A		Qihoo-360	Win32/B	ackdoor.3a0
Sophos AV	Troj/MSIL-M	BS	Sophos ML	heuristic	
Symantec	Hacktool		Tencent	Msil.Back	kdoor.Agent.Lkdu
TrendMicro	TROJ_FRS.0N	IA103BK19	TrendMicro-HouseCall		S.0NA103BK19
ViRobot	Trojan.Win32	2.Z.Agent.84992.QN	ZoneAlarm	A Backdoor	r.MSIL.Agent.aaem
Acronis	Clean		AhnLab-V3	Clean	
Alibaba	Clean		Antiy-AVL	🕑 Clean	

Figure 8: LazyCat detection.

The Powerkatz DLL

Hash	Sha256: 08a85f5fe8714b4842180c12c4d192bd186500af01ee39825f6d5100a2019ebc
Threat	Generic
De- scrip- tion	powerkatz DLL
Ssdeep	192:RPmh9ncu5qqTz3XQUOsnoGWX4L4Lzn066HVV1GfzacScaz/69ek4VUAVc:ucuqq-

Table 2: key information about powerkatz (sample 2)

Tz3gUOsnoGWoL4Lz0661V1PcS5V

Hash	Sha256: a95c9fe29a8ae0f618536fdf4874ede5412281e8dfb380bf1370a8d8794f787a
Threat	Generic
De- scrip- tion	powerkatz DLL
Ssdeep	192:BPmh9ncu5qqTz3XQUOsnoGWX4L4Lan066HVV1GfzacScazu69ek4VUf:ecuqq- Tz3gUOsnoGWoL4L00661V1PcS57

Table 3: key information about powerkatz (sample 3)

Despite the different hashes, the malicious functionalities within the DLL are the substantially the same, the attacker simply modified some strings and variables names, probably to evade av detection. The similarity between the samples is shown in Figure 9, where is possible to see the differences are minimal and they don't impact the overall behavior.

powerkat	z.dll>	<																	
∓ Edit A	s: He>	\sim	Run	Scrip	t∽	Run	Tem	plate	~										
-	Ò		2			5	Ģ			9	Ą	B	Ċ	Ď	Ē		012	23456789ABCI)ĒĒ
1970h:	00	00	01	00	41	05	00	00	00	00	02	00	00	00	00	00		.A	
1980h:	00	00	00	00	00	00	50	02	35	07	00	00	00	00	00	00	· · · ·	P.5	
1990h:	00	3C	4 D	6F	64	75	6C	65	3E	00	61	66	70	75	6A	6B	. </th <th>Iodule>.afp</th> <th>ujk</th>	Iodule>.afp	ujk
19A0h:	7A	79	62	73	64	63	00	43	бF	6D	6D	бF	бE	46	75	6E	zyk	sdc.Commonl	Fun
19B0h:	63	73	00	41	73	79	6E	63	54	61	73	6B	00	41	54	61	cs.	AsyncTask.	ATa
19C0h:	73	6B	53	65	73	73	69	бF	6E	00	41	70	70	00	6D	73	skS	Session.App	.ms
19D0h:	63	6F	72	6C	69	62	00	53	79	73	74	65	6D	00	4 F	62	cor	lib.System	. Ob
19E0h:	6A	65	63	74	00	74	61	73	6B	50	72	65	66	69	78	00	jed	t.taskPref:	ix.
19F0h:	57	72	69	74	65	54	61	73	6B	52	65	73	00	47	65	74	Wri	teTaskRes.	Get
1A00h:	41	76	61	69	6C	61	62	6C	65	43	6F	75	6E	74	00	47	Ava	ilableCount	t.G
1A10h:	65	74	43	68	75	6E	6B	53	69	7A	65	00	47	65	74	4D	eto	hunkSize.Ge	etM
4-001	~ ~	-	• •				- •		50		~ *	<i>.</i>	- •	~ *					
2391675								×											
¥Edit A:	s: He> 0	<∼ 1	Run 2	Scrip 3	t∨ 4	Run 5	Tem 6	plate 7	8	0	A		~	ъ	Е		010	23456789ABCI	
1970h:	00	+ 00	ب 01	ڊ 00	41			/ 00	00	9 00	<u>я</u> 02	В 00	Ç 00	D D	<u></u> р 00	F 00		.3450789ABCI	ОË Е
1970H.	00	00	00	00	41 00	00	50	02	35	07	02	00	00	00	00	00		P.5	
1980h:	00	3C	4D	6F	64	75	50 6C	65	35 3E	00	69	75	75	64	70	74		iodule>.iuu	
1990h: 19A0h:	6E		4D 76	73	68	74	00	43	6F	6D	69 6D	75 6F	6E		75	74 6E		sht.Commonl	
19A0H: 19B0h:	63	67 73	00	41	73	79	6E	43 63	54	61	73	6B	00	46 41	54	61		AsyncTask.	
19B0h:	73	73 6B	53	41 65	73	73	о <u>ь</u> 69	65 6F	54 6E	00	41	ов 70	70	41 00	54 6D	73		Session.App	
19C0H: 19D0h:	63	6F	53 72	6C	69	62	00	53	79	73	41 74	65	6D	00	4F	62		lib.System	
	6A	65	63	74	00	02 74	61	53 73	6B	50	72		66					t.taskPref:	
19E0h: 19F0h:	57	72	69	74	65	54	61	73	ов 6В	50	65	65 73	00	69 47	78 65	00 74	-	teTaskRes.	
19F0H:	41	76	61	69	6C	54 61	62	6C	65	43	65 6F	75	6E	74	00	47		ilableCount	
	65	74	43	68	75			53	69	43 7A	65	00	47	65	74	47 4D		hunkSize.Ge	
1A10h:	00	74	43	00	75	0E	05	23	09	/A	00	00	4/	00	74	4D	eu	.nunksize.Ge	e um
Compare																			
															Jsers			op\powerkatz.dll	
			Resu			Addr	ess A	1	S	ize A		A	ddre	ss B		Size	B		
		=	latch		0h				38h			0h			88	h			
			Differe	ence	88	h		3	ßh			88h			3h				
		_	latch		8B				.90Fh	۱		8Bh				0Fh			
			oiffere			9Ah			Ch _			199/			Ch				
		=	latch			A6h			396h			19A				6h			
		=	Differe			3Ch			.0h			253			10				
		=	latch			4Ch			64h			254				4h			
		=	oiffere			B0h			.7h			2BB			17				
		=	latch			C7h			55h			2BC			55				
		=)iffere			1Ch			.7h			2C1			17				
11			latch		20	:33h		3	SCDh			2C3	3N		30	Dh			

Figure 9: Diff analysis between the samples.

The decompiled source code of the main class also confirms this similarity, i.e. inside the AsyncTask class in Figure 10. For this reason we will reference a single sample in the following paragraphs.

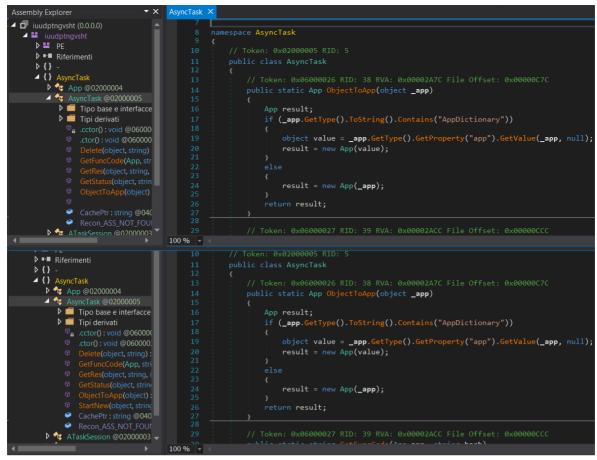


Figure 10: Comparison between AsyncTask class of both samples.

The sample is composed by few classes and functions, one of them seems a good starting point for our analysis: the *"StartNew"*. As intended by its name, it is able to start a new asynchronous task on the victim's machine, executing the task object passed as *_app* parameter. Once the task is started, the function waits its completion using repeated 1-sec sleeps cycle, and then it returns a valid code status to the function caller. Probably this module can be used in conjunction with some other functions, belonging to other pieces of the implant, to perform malicious actions in background, making all more stealth.

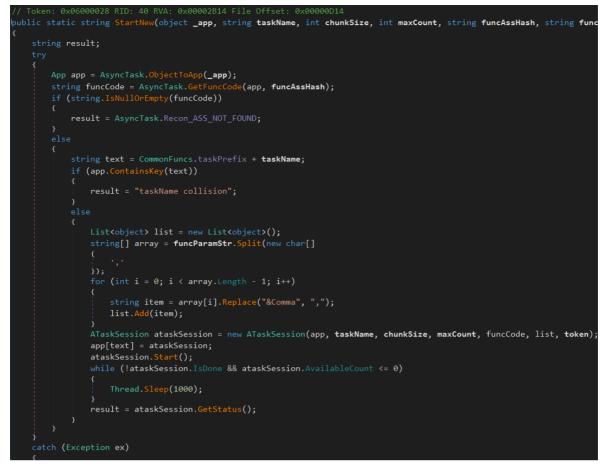


Figure 11: Source code of the *StartNew* function.

The name of this sample, *Powerkatz*, reminds to a tool available on GitHub (<u>https://github.com/digipenguin/powerkatz</u>) but even if the name is the same, the code is different. As the previous sample, also the detection rate of this sample, 28 of 70, is not high, as shown in Figure 11. 3/5/2019

The Arsenal Behind the Australian Parliament Hack - Yoroi Blog

			Bennia die Australian I al	8				
	28 engines de	tected this file						
28 / 70	SHA-256 File name File size Last analysis Community score	08a85f5fe8714b4842180c12c afpujkzybsdc 12 KB 2019-02-21 02:24:32 UTC -2	4d192bd186500af01ee39825f6d5	5100a2019ebc				
Detection Details	Community	0						
Ad-Aware	🛕 Troja	n.GenericKD.31711503	AegisLab	Trojan.MSIL.Tasker.4!c				
ALYac	A Backo	loor.Zapchast	Arcabit	Trojan.Generic.D1E3E10F				
Avast	Win3.	2:Malware-gen	AVG	Win32:Malware-gen				
BitDefender	🛕 Troja	n.GenericKD.31711503	CrowdStrike Falcon	win/malicious_confidence_100% (W)				
Emsisoft	🛕 Trojai	n.GenericKD.31711503 (B)	eScan	Trojan.GenericKD.31711503				
ESET-NOD32	🛕 a vari	ant of MSIL/Agent.TBW	Fortinet	MSIL/Agent.TBW!tr				
GData	A Win3	2.Trojan.Agent.O8UO3K	K7AntiVirus	Trojan (005482101)				
K7GW	🛕 Troja	n (005482101)	Kaspersky	Trojan.MSIL.Tasker.d				
McAfee	A Back	Door-FDWH!37CD353621B0	McAfee-GW-Edition	Artemis!Trojan				
Microsoft	🛕 Troja	n:MSIL/SchdTask.YB!MTB	Palo Alto Networks	generic.ml				
Panda	🛕 Trj/Go	dSda.A	Qihoo-360	Trojan.Generic				
Sophos AV		MSIL-MBS	Sophos ML	heuristic				
Symantec	A Hack	tool.Mimikatz	TrendMicro	TROJ_FRS.0NA103BK19				
TrendMicro-HouseCa	all 🔥 TROJ	_FRS.0NA103BK19	ZoneAlarm	Trojan.MSIL.Tasker.d				
Acronis	🕑 Clean		AhnLab-V3	Clean				
Alibaba	🕑 Clean	1	Antiy-AVL	🔮 Clean				

Figure 12: Samples detection rate.

The Recon Module

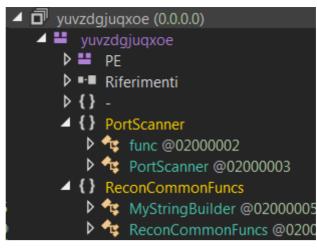
Hash	Sha256: b63ae455f3deaca297b616dd3356063112cfda6e6c5434c407781461ae69361f
Threat	generic
Descrip- tion	port scanner DLL
Ssdeep	192:P4NjWnNsFM+5lc8l5OG/i1/5gK0kbhdeODo3:P4NWnuf5lc8l21iK0lhDS

Table 4: key information about port scanner sample

Like other samples, it is written C# programming language too. It has two main classes named "PortScanner" and "ReconCommonFuncs", providing a direct clue of the actions enabled by this part of the implant.

Figure 13: Sample's classes.

Reading the first one's code, in fact, the "portScan" contains an Integer array listing few of the well-known network ports, covering major local network services such as HTTP, TELNET, RDP, POP, IMAP, SSH, SQL ...



<pre>public clas {</pre>	s PortScanner
	en: 0x06000003 RID: 3 RVA: 0x00002188 File Offset: 0x00000388 List <string> portScan(string hosts, string ports, int timeout)</string>
{	
int	:[] array = new int[]
{	
	80,
	23,
	443,
	21,
	3389,
	110,
	445,
	139,
	143,
	53,
	135,
	3306,
	8080,
	22,
	1723,
	1720,
	113,
	81,
	8443,
	1433
};	

Figure 14: Array containing the port numbers to scan.

For each declared port, the function is able to perform a TCP scan, trying to connect to it. If there is an available service behind the port, it responds with its own service banner, which will be stored into a "*StringBuilder*" object. The malware concatenates the responses from all the scanned ports and finally it writes the results in a file using the "*ReconCommonFuncs*" class.

3/5/2019

The Arsenal Behind the Australian Parliament Hack - Yoroi Blog

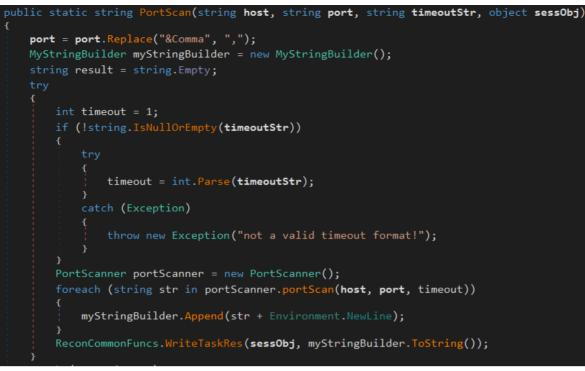


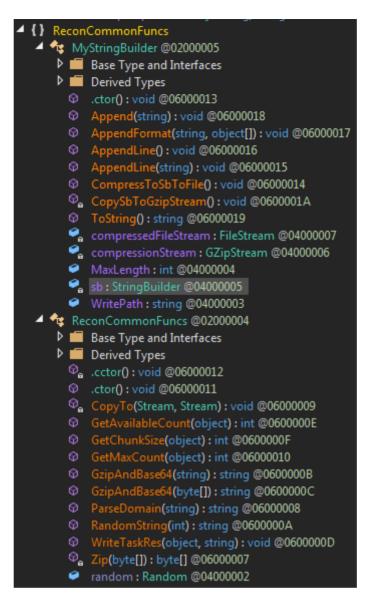
Figure 15: Code to perform port scan.



Figure 16: Usage of *TcpClient* C# class to perform scan.

The "ReconCommonFuncs" class, instead, provides some utility functions, such as "Append" or "GZipAndBase64", which are self-explanatory.

Figure 17: Functions belonging to *ReconCommonFuncs* class.



The Powershell Agent

Hash	Sha256: 1087a214ebe61ded9f61de81999868f399a1105188467e4e44182c02ee264a19
Threat	generic
De- scrip- tion	OfficeCommu DLL
Ssdeep	3072:JbMNa4pc+32UhnsZFM7iCHF6aZ4oFlSAsBycrxAqSPWy3it5r2py2jYN/lroVbpm:Jb- Wa4xmZcl9fFlSBtuZWQ6qp8DrhFJ

Table 5: key information about the sample

The last sample analyzed by Yoroi ZLab – Cybaze is called "OfficeCommu.dll", probably with the intent of being confused with the legit Office Communication module available on most Windows machines.

Also this sample is a sort of utility, probably used in the post-exploitation phase, with the purpose of creating a "PowershellAgent", a stager component of the implant able to parse and execute Powershell commands.



Figure 18: PowershellAgent's main function.

Conclusion

The analyzed samples show the attackers choose a multi-modular approach for the development of their cyber-arsenal, realizing a complex implant leveraging an ecosystem of libraries providing proper functionalities to conduct advanced, and offensive, cyber operations.

Despite these functions and libraries does not appear to contain any zero-day exploit or techniques, the detection of these modules within a high value perimeter such as the Australian Parliament provides important indication on cyber arsenal development strategies of this threat actor, revealing the abuse and the customization of open-source PenTest tools and proof of concept is one of the preferred way the attackers used to build their arsenal, possibly due to the lower the "time-to-market" and resources required to write it, without impacting its effectiveness and dangerousness.

Showing also, how these supposedly "known" techniques and tools can be easily repackaged in evasive and silent implants, capable to bypass the traditional kinds of security boundaries.

Indicator of Compromise

Hashes

```
\label{eq:starter} 1c113dce265e4d744245a7c55dadc80199ae972a9e0ecbd0c5ced57067cf755b\\ 08a85f5fe8714b4842180c12c4d192bd186500af01ee39825f6d5100a2019ebc\\ a95c9fe29a8ae0f618536fdf4874ede5412281e8dfb380bf1370a8d8794f787a\\ b63ae455f3deaca297b616dd3356063112cfda6e6c5434c407781461ae69361f\\ 1087a214ebe61ded9f61de81999868f399a1105188467e4e44182c02ee264a19\\ \end{tarter}
```

Yara Rules

```
import "pe"
rule LazyCat_22_02_2019{
        meta:
        description = "Yara Rule for LazyCat"
        author = "Cybaze Zlab Yoroi"
        last_updated = "2019_02_22"
        tlp = "white"
        category = "informational"
        strings:
                $a = "LazyCat"
                $b = {48 74 74 70 53 65 72 76 65 72 4C 6F}
                $c = {0A 58 73 9E 00 00 0A 2A 0F 00 28 B0}
                $d = {80 A1 4E CD 13 56 80 9F}
        condition:
                pe.number_of_sections == 3 and pe.machine == pe.MACHINE_I386 and
(($b and $c and $d) or ($a))
}
import "pe"
rule Powerkatz_22_02_2019{
        meta:
        description = "Yara Rule for Powerkatz"
        author = "Cybaze Zlab_Yoroi"
        last_updated = "2019_02_22"
        tlp = "white"
        category = "informational"
        strings:
                a1 = \{C7 \ E8 \ 3F\}
                b1 = \{7C \ 43 \ 3D\}
                $a2 = {A4 58 24 8A 3A 36 8D 4B 89 15 15 33 CE 1D 1D F2}
                $b2 = {A9 B5 2D 2A 00 47 AC 44 97 7A F5 D0 04 09 75 13}
        condition:
                pe.number_of_sections == 3 and pe.machine == pe.MACHINE_I386 and
(($a1 or $b1) and ($a2 or $b2))
}
import "pe"
rule Office_Commu_22_02_2019{
        meta:
        description = "Yara Rule for Office_Commu"
        author = "Cybaze Zlab_Yoroi"
        last_updated = "2019_02_22"
        tlp = "white"
        category = "informational"
        strings:
                $a = {61 E0 4B A1 1D C6 2F A7}
                $b = {8F D2 A9 E3 70 5A B4 D9 92 1D BA}
                $c = "Kill"
                $d = {DB 71 F5 4C B0 29 27 20 B8}
                $e = "get IsAlive"
        condition:
                pe.number_of_sections == 3 and all of them
```

```
}
```

```
import "pe"
rule eba_sample_22_02_2019{
       meta:
       description = "Yara Rule for 1eba_sample"
       author = "Cybaze Zlab_Yoroi"
        last_updated = "2019_02_22"
       tlp = "white"
        category = "informational"
       strings:
                $a = {4A 02 73 29 00 00 0A 7D}
                $b = {F8 01 7A 00 1B 00 54 28}
                $c = "portScan"
                $d = {C9 45 99 B9 AA AD C7 46}
                $e = "parseHost"
       condition:
                pe.number_of_sections == 3 and all of them
}
```

This blog post was authored by Davide Testa, Antonio Farina and Luca Mella of Cybaze-Yoroi Z-LAB