How Tortoiseshell created a fake veteran hiring website to host malware

blog.talosintelligence.com/2019/09/tortoiseshell-fake-veterans.html



By Warren Mercer and Paul Rascagneres with contributions from Jungsoo An.

Introduction

Cisco Talos recently discovered a threat actor attempting to take advantage of Americans who may be seeking a job, especially military veterans. The actor, previously identified by Symantec as Tortoiseshell, deployed a website called hxxp://hiremilitaryheroes[.]com that posed as a website to help U.S. military veterans find jobs. The URL is strikingly close to the legitimate service from the U.S. Chamber of Commerce, https://www.hiringourheroes.org. The site prompted users to download an app, which was actually a malware downloader, deploying malicious spying tools and other malware.

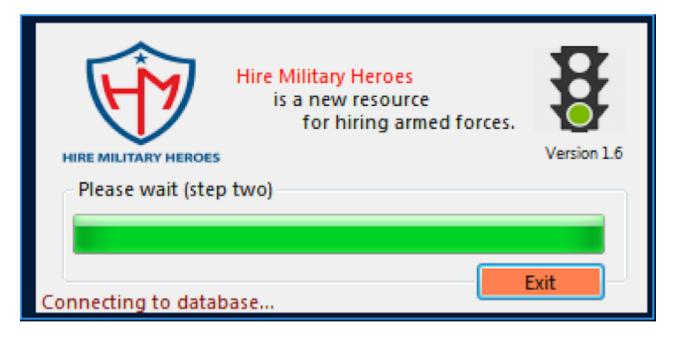
This is just the latest actions by Tortoiseshell. Previous research showed that the actor was behind an attacker on an IT provider in Saudi Arabia. For this campaign Talos tracked, Tortoiseshell used the same backdoor that it has in the past, showing that they are relying on some of the same tactics, techniques and procedures (TTPs).

Fake veteran hiring website


The fake website, called "Hire Military Heroes" (hxxp://hiremilitaryheroes[.]com/), which immediately goes after veterans with an image from the movie "Flags of our Fathers."



The website is only composed of three links to download a desktop app for free. The app is a fake installer. Contrary to standard malware installers, this one does not need to be silent, as the user expects an installation. Here's a look at the user interface, and the error message is always displayed to suggest something has "stopped" the app from accessing its database.



The progress bar almost fills up entirely, and then displays an error message:



The installer checks if Google is reachable. If not, the installation stops. If it is reachable, the installer downloads two binaries from hxxp://199[.]187[.]208[.]75/MyWS.asmx/GetUpdate? val=UID:

GET /MyWS.asmx/GetUpdate?val=H7ddew3rfJid97fer374887sdnJDgsdterkudhf2 HTTP/1.1

Host: 199.187.208.75 Connection: Keep-Alive

HTTP/1.1 200 OK

Cache-Control: private, max-age=0 Content-Type: text/xml; charset=utf-8

Server: Microsoft-IIS/8.5 X-AspNet-Version: 4.0.30319

X-Powered-By: ASP.NET

Date: Wed, 11 Sep 2019 08:51:42 GMT

Content-Length: 118189

<?xml version="1.0" encoding="utf-8"?>

<string xmlns="http://tempuri.org/">TVqQAAMAAAEAAAA//

vZGUuDQ0KJAAAAAAAAABQRQAATAEDACocS84AAAAAAAAAAAAAAIgALATAAAEYAAAASAQAAAAAAMmUAAAAgAAAAgAAAAA AAAGAucnNyYwAAANQOAQAAgAAAABABAABIAAAAAAAAAAAAAAAAAAAABABALnJlbG9jAAAMAAAAAKABAAACAAAAWAEAA. bwMAAAYAKiICKA8AAAoAKhswBgCkEQAAAgAAEQAAKBAAAApyAQAACCgRAAAKKBIAAAoLBywXACgQAAAKcgEAAHAoEQA xQAAAoTBAARBAhvFQAACm8WAAAKAADeDREELAgRBG8XAAAKANwA3gBzGAAACgoGbxkAAAoXbxoAAAoABm8ZAAAKFm8b. AKAAZvGQAAChdvHgAACgAGbxkAAAoWbxsAAAoABm8fAAAKJgZvIAAAChMFABEFbyEAAApvIgAAChMGEQY5Zw4AAAAARB: RBXJhAABwKBAAAApyUwAAcCgRAAAKKCMAAApvFgAACgARBXJ5AABwKBAAAApyUwAAcCgRAAAKKCMAAApvFgAACgARBX BXKpAABwKBAAAApyUwAAcCgRAAAKKCMAAApvFgAACgARBXLDAABwKBAAAApyUwAAcCgRAAAKKCMAAApvFgAACgARBXL XIzAQBwKBAAAApyUwAAcCgRAAAKKCMAAApvFgAACgARBXJxAQBwKBAAAApyUwAAcCgRAAAKKCMAAApvFgAACgARBXK/ AQBwKBAAAApyUwAAcCgRAAAKKCMAAApvFgAACgARBXINAgBwKBAAAApyUwAAcCgRAAAKKCMAAApvFgAACgARBXJbAgBi gBwKBAAAApyUwAAcCgRAAAKKCMAAApvFgAACgARBXLHAgBwKBAAAApyUwAAcCgRAAAKKCMAAApvFgAACgARBXL1AgBw BwKBAAAApyUwAAcCgRAAAKKCMAAApvFgAACgARBXJRAwBwKBAAAApyUwAAcCgRAAAKKCMAAApvFgAACgARBXKfAwBwK wKBAAAApyUwAAcCgRAAAKKCMAAApvFgAACgARBXILBABwKBAAAApyUwAAcCgRAAAKKCMAAApvFgAACgARBXIpBABwKB, KBAAAApyUwAAcCgRAAAKKCMAAApvFgAACgARBXLFBABwKBAAAApyUwAAcCgRAAAKKCMAAApvFgAACgARBXITBQBwKBA. BAAAApyUwAAcCgRAAAKKCMAAApvFgAACgARBXKvBQBwKBAAAApyUwAAcCgRAAAKKCMAAApvFgAACgARBXL9BQBwKBAA AAAADyUwAAcCgRAAAKKCMAAADyFgAACgARBXKZBgBwKBAAAADyUwAAcCgRAAAKKCMAAADyFgAACgARBXLnBgBwKBAAA.

The downloaded binaries are stored in base64. One of the binaries is a tool used to perform a reconnaissance stage on the system and the second is the Remote Administrative Tool. The RAT is executed as a service. The installer installs the service first (for the -install argument) and then stops/starts the service with the command and control (C2) server IP in argument:

```
this.progressBar1.Value = 90;
  Process process = new Process();
  process.StartInfo.CreateNoWindow = true;
  process.StartInfo.UseShellExecute = false;
  process.StartInfo.WindowStyle = ProcessWindowStyle.Hidden;
  process.StartInfo.FileName = fileName;
  process.StartInfo.Arguments = "-install";
  process.Start();
  process.WaitForExit();
  Process process2 = new Process();
  process2.StartInfo.CreateNoWindow = true;
  process2.StartInfo.UseShellExecute = false;
  process2.StartInfo.WindowStyle =
ProcessWindowStyle.Hidden;
  process2.StartInfo.FileName = "cmd.exe";
  process2.StartInfo.Arguments = "/C sc stop dllhost";
  process2.Start();
  process2.WaitForExit();
  Process process3 = new Process();
  process3.StartInfo.CreateNoWindow = true;
  process3.StartInfo.UseShellExecute = false;
  process3.StartInfo.WindowStyle =
ProcessWindowStyle.Hidden;
  process3.StartInfo.FileName = "cmd.exe";
  process3.StartInfo.Arguments = "/C sc start dllhost
http://66.42.78.193";
  process3.Start();
  process3.WaitForExit();
```

If something fails during the installation, an email is sent to the attacker. The credentials are hardcoded in the installer. The email account is ericaclayton2020@gmail[.]com and the error email is sent to marinaparks108@gmail[.]com.

Reconnaissance phase

The downloaded reconnaissance tool is named "bird.exe" on the system and the internal name is Liderc. Liderc is a unique supernatural being of Hungarian folklore. The original form of this creature is a chicken, that would explain the name of the dropped PE on the system, "Bird.exe."

The purpose is to collect a lot of information on the victim machine:

```
1 date /t
2 time /t
3 systeminfo
4 mode
5 SCHTASKS
6 fsutil fsinfo drives
7 dism /online /get-packages
8 dism /online /get-features
9 DIR A:\\ /A:H /-C /N /Q /R /S /X /4
10 DIR B:\\ /A:H /-C /N /Q /R /S /X /4
11 DIR C:\\ /A:H /-C /N /Q /R /S /X /4
12 Tree /F c:
13 DIR D:\\ /A:H /-C /N /Q /R /S /X /4
14 Tree /F d:
15 DIR E:\\ /A:H /-C /N /Q /R /S /X /4
16 Tree /F e:
17 DIR F:\\ /A:H /-C /N /Q /R /S /X /4
18 Tree /F f:
19 DIR G:\\ /A:H /-C /N /Q /R /S /X /4
20 Tree /F g:
21 DIR H:\\ /A:H /-C /N /Q /R /S /X /4
22 DIR I:\\ /A:H /-C /N /Q /R /S /X /4
23 DIR J:\\ /A:H /-C /N /Q /R /S /X /4
24 DIR K:\\ /A:H /-C /N /Q /R /S /X /4
25 DIR L:\\ /A:H /-C /N /Q /R /S /X /4
26 DIR M:\\ /A:H /-C /N /Q /R /S /X /4
27 DIR N:\\ /A:H /-C /N /Q /R /S /X /4
28 DIR O:\\ /A:H /-C /N /Q /R /S /X /4
29 DIR P:\\ /A:H /-C /N /Q /R /S /X /4
21 DIR P:\\ /A:H /-C /N /Q /R /S /X /4
22 DIR D:\\ /A:H /-C /N /Q /R /S /X /4
23 DIR D:\\ /A:H /-C /N /Q /R /S /X /4
24 DIR M:\\ /A:H /-C /N /Q /R /S /X /4
25 DIR H:\\ /A:H /-C /N /Q /R /S /X /4
26 DIR M:\\ /A:H /-C /N /Q /R /S /X /4
27 DIR N:\\ /A:H /-C /N /Q /R /S /X /4
28 DIR O:\\ /A:H /-C /N /Q /R /S /X /4
29 DIR P:\\ /A:H /-C /N /Q /R /S /X /4
30 gpresult /r /2
31 tasklist /v
32 driverquery -si
33
```

```
whic product get /ALL

decomputersystem get Yams, domain, Manufacturer, Model, NumberofProcessors, PrimaryOwnerName, Username, Roles, totalphysicalmemory /formatilist

decomputersystem get Yams, domain, Manufacturer, Model, NumberofProcessors, PrimaryOwnerName, Boles, totalphysicalmemory /formatilist

decomputersystem get Yams, domain, Manufacturer, Model, Name, PrevirtualMemory, LastBootUpTime, NumberofProcesses, NumberofUsers, Organization, RegisteredUser, Status

decomputersystem of the Work of Manufacturer of Manufacturer, Manufacturer of Manufacturer of Manufacturer of Manufacturer, Manufacturer of Manufacturer, Manufac
```

```
mic share list brief
mic logicaldisk get Name, Compressed, Description, DriveType, FileSystem, FreeSpace, SupportsDiskQuotas, VolumeDirty, VolumeName
mic diskdrive get Name, Manufacturer, Model, InterfaceType, MediaLoaded, MediaType
mic diskdrive get Name, Manufacturer, Model, InterfaceType, MediaLoaded, MediaType
mic diskdrive get Name, Manufacturer, Model, InterfaceType, MediaLoaded, MediaType
mic SOFTNAREELEMENT get Attributes, BuildNumber, CodeSet, Description, IdentificationCode, InstallDate, InstallState, LanguageEdition, Manufacturer, Name
quser
ipconfig /all
net state -rs
net view
net view /domain
net localgroup administrators
net localgroup administrators /domain
net localgroup users
net localgroup users /domain
net group /domain admins\" /domain
net group /'domain computers\" /domain
net group /'domain of //domain //domain
net group /'domain //domain //domain
net group //domain //domain //domain
net group //domain //domain //domain
net
```

The attacker retrieves information such as the date, time and drivers. The attacker can then see information on the system, the patch level, the number of processors, the network configuration, the hardware, firmware versions, the domain controller, the name of the admin, the list of the account, etc. This is a significant amount of information relating to a machine and makes the attacker well-prepared to carry out additional attacks. The attacker even gets the size of the screen by using WMI, which is potentially a trick to identify if the system is a sandbox.

All this information is sent by email by using the same emails:

```
MailMessage mailMessage = new MailMessage();
SmtpClient smtpClient = new SmtpClient("smtp.gmail.com");
mailMessage.From = new MailAddress("ericaclayton2020@gmail.com");
mailMessage.To.Add("marinaparks108@gmail.com");
string fileName = Path.Combine(Path.GetTempPath(), "si.abc");
Attachment attachment = new Attachment(fileName, "application/octet-stream");
mailMessage.Attachments.Add(attachment);
attachment.Name = "si.abc";
mailMessage.Subject = "Feedback from PC";
mailMessage.Body = "Hey! this is some good text.";
smtpClient.UseDefaultCredentials = false;
smtpClient.Port = 587;
smtpClient.Credentials = new NetworkCredential("ericaclayton2020@gmail.com", "3mKc2v7i$XWOaPqN9PiAQ7t");
smtpClient.EnableSsl = true;
smtpClient.DeliveryMethod = SmtpDeliveryMethod.Network;
smtpClient.Send(mailMessage);
flag2 = true;
```

Remote access tool

This actor also deploys a RAT named "IvizTech" on the system. The code and features are similar to the ones outlined by Symantec. The IP is put in argument to the service. The attackers hoped that this would make it impossible to get to the C2, as the installer is needed — you can't just get there with the RAT itself. This allows an attacker to have a malware that they can add modules onto (no need to recompile when you want to update the C2). Requiring the installer also could make it more complicated for researchers to access the C2 and get hands-on analysis of the malware.

The malware has four features:

kill_me: It stops the service and removes the malware

- Upload: It downloads a file on the internet
- · Unzip: It uses PowerShell to unzip and execute code on the system
- · And finally, the malware can execute a command

Conclusion

This new campaign utilizing the malicious hiring website represents a massive shift for Tortiseshell. This particular attack vector has the potential to allow a large swath of people to become victims of this attack. Americans are quick to give back and support the veteran population. Therefore, it's this website has a high chance of gaining traction on social media where users could share the link in the hopes of supporting veterans.

At the time of publication, we do not have a method of distribution used, nor do we have proof of this existing in the wild. The level of sophistication is low as the .NET binary used has poor OPSEC capabilities, such as hard-coded credentials, but then other more advanced techniques by making the malware modular and aware that the victim already ran it. There is a possibility that multiple teams from an APT worked on multiple elements of this malware, as we can see certain levels of sophistication existing and various levels of victimology.

Coverage


Intrusion prevention systems such as SNORT® provide an effective tool to detect Tortoiseshell activity due to specific signatures present at the end of each command. In addition to intrusion prevention systems, it is advisable to employ endpoint detection and response tools (EDR) such as Cisco AMP for Endpoints, which gives users the ability to track process invocation and inspect processes. Try AMP for free here.

Additional ways our customers can detect and block these threats are listed below.

Cisco Cloud Web Security (CWS) orWeb Security Appliance (WSA) web scanning prevents access to malicious websites and detects malware used in these attacks.

Email Security can block malicious emails sent by threat actors as part of their campaign.

Network Security appliances such asNext-Generation Firewall (NGFW), Next-Generation Intrusion Prevention System (NGIPS), and Meraki MX can detect malicious activity associated with this threat.



AMP Threat Grid helps identify malicious binaries and build protection into all Cisco Security products.

Umbrella, our secure internet gateway (SIG), blocks users from connecting to malicious domains, IPs, and URLs, whether users are on or off the corporate network.

Open Source SNORT® Subscriber Rule Set customers can stay up to date by downloading the latest rule pack available for purchase on Snort.org.

IOCs

Network

hxxp://199[.]187[.]208[.]75/MyWS.asmx/GetUpdate?val=H7ddew3rfJid97fer374887sdnJDgsdte

hxxp://66[.]42[.]78[.]193/response/

hxxp://66[.]42[.]78[.]193/statement/

hxxp://hiremilitaryheroes[.]com/

Samples

Installers:

c121f97a43f4613d0a29f31ef2e307337fa0f6d4f4eee651ee4f41a3df24b6b5 2a9589538c563c006eaf4f9217a192e8a34a1b371a31c61330ce2b396b67fd10 55b0708fed0684ce8fd038d4701cc321fe7b81def7f1b523acc46b6f9774cb7b

Reconnaissance PE:

ec71068481c29571122b2f6db1f8dc3b08d919a7f710f4829a07fb4195b52fac

RAT:

51d186c16cc609ddb67bd4f3ecd09ef3566cb04894f0496f7b01f356ae260424

Additional IOCs related to this actor

41db45b0c51b98713bc526452eef26074d034b2c9ec159b44528ad4735d14f4a 78e1f53730ae265a7eb00b65fbb1304bbe4328ee5b7f7ac51799f19584b8b9d4 46873290f58c25845b21ce7e560eae1b1d89000e887c2ff2976d931672390dd8 f31b5e14314388903a32eaa68357b8a5d07cbe6731b0bd97d2ee33ac67ea8817 f1c05ff306e941322a38fffb21dfdb5f81c42a00a118217b9d4e9807743d7275 1848f51d946fa8b348db8ef945a1ebff33ff76803ad26dfd175d9ea2aa56c7d0 ed150d9f6e12b6d669bcede3b7dc2026b7161f875edf26c93296e8c6e99152d5 2682328bde4c91637e88201eda5f5c400a3b3c0bdb87438d35660494feff55cf e82a08f1514ccf38b3ae6b79e67d7605cb20b8377206fbdc44ddadfb06ae4d0d

185[.]43[.]108[.]134 162[.]220[.]55[.]249

Spreadme[.]international

"You rock" installer snippet:

