Mikroceen: Spying backdoor leveraged in high-profile networks in Central Asia

welivesecurity.com/2020/05/14/mikroceen-spying-backdoor-high-profile-networks-central-asia

Peter Kálnai May 14, 2020

In this joint blogpost with fellow researchers from Avast, we provide a technical analysis of a constantly developed RAT that has been used in various targeted campaigns against both public and private subjects since late 2017. We observed multiple instances of attacks involving this RAT, and all of them happened in Central Asia. Among the targeted subjects were several important companies in the telecommunications and gas industries, and governmental entities.

Moreover, we connect the dots between the latest campaign and three previously published reports: Kaspersky's Microcin against Russian military personnel, Palo Alto Networks' BYEBY against the Belarussian government and Checkpoint's Vicious Panda against the Mongolian public sector. Also, we discuss other malware that was typically a part of the attacker's toolset together with the RAT. We chose the name Mikroceen to cover all instances of the RAT, in acknowledgement of Kaspersky's initial report on the family. The misspelling is intentional, in order to avoid the established microbiological notion, but also to have at least phonemic agreement.

Clustering

First let's discuss the clustering of Mikroceen, which is a simple RAT, and show our reasons for thinking reports from Kaspersky, Palo Alto Networks and Checkpoint write about the same specific malware family (among other malicious tools mentioned). Figure 1 provides a comparison of the decryption loop that is used for configuration data consisting of the C&C domain, a name and a password associated with each sample of the RAT. The loop is practically the same and it is implemented in three copies in a row. Checkpoint also discussed the similarities of the HTTP headers in the data sections between BYEBY and Vicious Panda, and a shared logging message V09SS0IO that base64 decodes to WORKIN. The encoded string is also present in Microcin.




Figure 1. Part of the code used to decipher internal data; the exported DLL name is at the bottom

In the section *Attackers' arsenal* below we also compare the command grammars of the RAT's features and typical error messages that are logged during execution with its previous instances. To support the evidence, the preferred provider of the attackers' infrastructure and the most typical malware simultaneously found on the compromised networks. All these clues should evoke strong confidence that it's the same malware family.

Timeline & victimology

Figure 2 sketches the evolution how the threat was tracked in time. As we mentioned earlier, the Central Asian region joined Russia, Belarus and Mongolia as areas with victims of Mikroceen intrusions. These victims were not desktop users, but endpoints in corporate networks where a higher level of security is expected.



Figure 2. Timeline of events related to Mikroceen



Figure 3. The recent campaigns in Central Asia surrounded by the previously reported ones

Attackers' arsenal

Let us describe the tools the attackers used in their campaign in Central Asia. Unfortunately, we were unable to discover how they got into the compromised networks.

RAT (client-side backdoor)

Once the intruders establish a foothold on a victim machine, the code in Figure 4 serves to install the RAT on the system. Note the parameter start= auto, which establishes the malware's persistence after a reboot.

- 1 @echo off
- 2 sc stop PCAudit
- 3 sc delete PCAudit
- 4 sc create PCAudit binpath= "C:\WINDOWS\syswow64\svchost.exe -k netsvcs" type= share start= auto displayname= "Windows Upload Manager" 5
- sc description PCAudit "Windows Help Service is a microsoft Windows component for System(Important). If this service is stopped, users will be unable to get useful information"
- 7 sc failure PCAudit reset= 0 actions= restart/0
- 8 reg add HKLM\SYSTEM\CurrentControlSet\Services\PCAudit\Parameters /v ServiceDII /t REG_EXPAND_SZ /d %SystemRoot%\Syswow64\pcaudit.dll
- reg add HKLM\SYSTEM\CurrentControlSet\Services\PCAudit\Parameters /v ServiceMain /t REG_SZ /d NtHelpServiceMain
- reg add HKLM\SYSTEM\CurrentControlSet\Services\PCAudit\Parameters /v ServiceDllUnloadOnStop /t REG_DWORD /d 1 11
 - del %0

10

Figure 4. Installation batch code

sc start PCAudit

As we mentioned earlier, each bot comes with configuration data: C&C, client name and client password. The name of the bot appears in the server-side interface. What is quite unusual is that an operator needs to authenticate by entering the client's password in order to control the client. We can only speculate about the purpose, but it could serve as protection against botnet takeover, in case a competing actor or law enforcement seize their infrastructure. So, we see that certain effort was put on the security of the client-server connection. Moreover, the client can connect directly to the C&C server or route the traffic via a proxy, which could be useful – especially in corporate networks. The connection is further secured by a certificate and this is a feature that distinguishes Mikroceen from the legion of backdoors we have seen since previously.

Mikroceen uses the same basic features as already described Palo Alto Networks about BYEBY. The grammar of commands is quite specific, because each command is truncated to 6 letters and then base64 encoded. That results an 8-letter incomprehensible word in the code. While in previous cases the encoding was straightforward, in the campaign in Central Asia there's additional unknown encryption layer added. The connection of the 8-letter words with the commands in that case was done by agreement on the code level.

Command	Microcin, BYEBY, Vicious Panda	Mikroceen
hello!	aGVsbG8h	AmbZDkEx
GOODBY	R09PREJZ	eYTS5lwW
BYE BY	QIIFIEJZ	bo7aO8Nb

Command	Microcin, BYEBY, Vicious Panda	Mikroceen
DISCON	REITQ09O	6GEI6owo
LIST D	TEITVCBE	Ki0Swb7I
STARTC	U1RBUIRD	h71RBG8X
COMMAN	Q09NTUFO	5fdi2TfG
TRANSF + (UPLOAD, DOWNLO)	VFJBTING + (VVBMT0FE, RE9XTkxP)	J8AoctiB + (QHbU0hQo, hwuvE43y)
EXECUT	RVhFQ1VU	gRQ7mlYr

Table 1. Command grammar of various instances of the RAT

During execution, the client logs debug messages in a temporary file. This varies among various Mikroceen instances. Table 2 provides a comparison of these messages from case to case and gives additional evidence that links the instances of Mikroceen.

	Microcin	BYEBY	Vicious Panda	Mikroceen	Mikroceen	
				32-bit	64-bit	
Folder	% CSIDL_COMMON_DOCU- MENTS%	%TEMP%	% CSIDL_COMMON_DOCU- MENTS%	%TEMP%	%TEMP%	
Filename	7B296FB0.CAB	vmunisvc cab	5E8C6FF0.CAB	7B296FB0.CAB	W52G86ST.TMP	
Keywords at main	V09SS0IO U3RhcnQ=	V09SS0IO U3RhcnQ=	V09SS0IO U3RhcnQ=	V09SS0IO	GvFa8Sei	
Keyword at connect	ZGlyZWN0	ZGlyZWN0	ZGIyZWN0	wfZ155bJ	wfZ155bJ	

Table 2. Logging messages in a temporary file

Simultaneously occurring malware

The previous reports always mention a wide arsenal of tools that are used in the attacks. In our case it was the same – not just Mikroceen, but other malware as well. Here are the three most important tools we observed in the compromised networks.

Lateral movement via Mimikatz

The attackers used their implementation of Mimikatz, delivered via a two-stage mechanism: the first stage was a dropper usually called installer.exe or Yokel64.exe, which dropped the main payload with an indicative external DLL name mktz64.dll in the second stage. While Mikroceen has never come with debug information, here we can see the string E:\2018_\MimHash\mimikatz\Bin\mktzx64.pdb

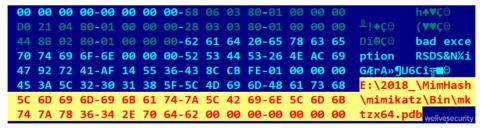


Figure 5. A PDB string in the Mimikatz payload

Mimikatz is an open source project by French security researcher Benjamin Delpy, developed since 2007. It's a robust tool that, among other things, can bypass various Windows authentication schemes, basically by dumping credential data from the Windows Local Security Account database. It's mainly used by red teams in IT security but also misused across the spectrum of APT actors, e.g. Lazarus Group, Telebots, Okrum etc. After running it in a test virtual environment, its output is (the incorrect spaces before the commas are in the original):

- 1 #1 domain = MSEDGEWIN10, user = Administrator, nthash=FC525C9683E8FE067095BA2DDC971889.
- 2 #2 domain = MSEDGEWIN10, user = IEUser , nthash=FC525C9683E8FE067095BA2DDC971889.

Lateral movement via WMI

The attackers use an additional tool to spread in the hosting network. This time they leverage Windows Management Instrumentation (WMI). All relevant data is needed as the file's name, as during the execution it expects @@<ComputerName>,<Password>,.exe. In the first step, a console to a remote computer is established, where the connection is identified by <ComputerName> and authenticated with (<UserName>, <Password>). Afterwards, proxy

security is set to the strict level, which means arguments of each remote procedure call are encrypted and the server's access to local resources is allowed. Then WMI is used again to retrieve the Win32_Process class, which in turn is used to create a process with given parameters. When all the work is done, the tool terminates itself.

Gh0st RAT

This infamous, old RAT was created around 2008. In this instance it was found as rastls.dll on the compromised systems, while the exported DLL name is usually svchost.dll. It tries to connect with https://yuemt.zzux[.]com:443, which resolves to an IP address in China. This is an exception with no explanation, because the server doesn't belong to any of the C&C providers used by Mikroceen. From our point of view, it seems redundant to use this additional backdoor, whose capacity is fully provided by Mikroceen itself.

To recognize this backdoor, one observes the string Gh0st within the binary. The character string uwqixqze) is used as a placeholder for the C&C domain.

```
esi, ds:lstrcpyA
         dword ptr [esi], offset
                                                              mov
                             ; lpWSAData
push
         eax
                                                              push
                               wVersionRequested
                                                                        edi, offset byte_10017C98
         ds:WSAStartup
                                                              push
                                                                       offset g_Server
                                                                                             lpString1
                                                              push
                                                                        edi
                               bInitialState
push
         ebx
                                                              call
                                                                       esi
                                                                                           ; lpString2
push
                               bManualReset
                                                              push
                                                                       offset g_Placeholder
push
                               lpEventAttributes
                                                              push
         ds:CreateEventA
dword ptr [esi+0A8h], 0FFFFFFFFh
[esi+0ACh], eax
                                                                       g_Port, 443
call
                                                                       g_Timeout, 12000
                                                              call
mov
                                                                       esi ; lstrcpyA
ax, word ptr g_Port
offset byte_10017CBC ; lpString2
          eax, [ebp+Src]
                                                              mov
                             : Size
                                                              push
                                                                       offset name
                                                                                          ; lpString1
push
                               Src
                                                              push
                                                                       word_1000F6D4,
lea
         eax, [esi+0B0h]
push
                             : Dst
                                                                        eax, dword_10017CDC
          [esi+0B5h], bl
                                                              mov
                                                              pop
           ebp+Src], 47h
mov
                                                                        hostshort, eax
           ebp+var_13], 68h
           ebp+var_12], 30h
ebp+var_11], 73h
ebp+var_10], 74h
                                                                        eax, g_Timeout
                                                                       dword_1000F6D0,
                                                              mov
                                                              xor
                                                                       eax, eax
                                                                                  welivesecurit
```

Figure 6. Gh0st RAT malware (fragment)

C&C panel (server-side interface)

The previous reports already mention the poor operational security of the attackers (their open directories were observed by Kaspersky and Checkpoint), and the actors behind continue to leak tools not necessarily leveraged on the victims' side. We were able to get our hands on an older version of RAT's control panel. On the lower part of Figure 7 there's a graphical interface through which all bots are commanded. It is very minimalistic, which may be due to an older version from 2017, but still, just compare it with the greater than 10-year-old panel of Gh0st RAT. There's not much improved since, visually or functionally, so the introduction of SSL connections seems like the main shift between the projects (the text box for "CN Name" on the figure). It seems that the operators of the botnet are content customers of Vultr services, a child company of Choopa LLC, as their operational infrastructure is mostly hosted there, and this was also observed in the Vicious Panda campaign by Checkpoint. This is a bullet-proof provider, documented by researchers from Cisco as early as 2015.

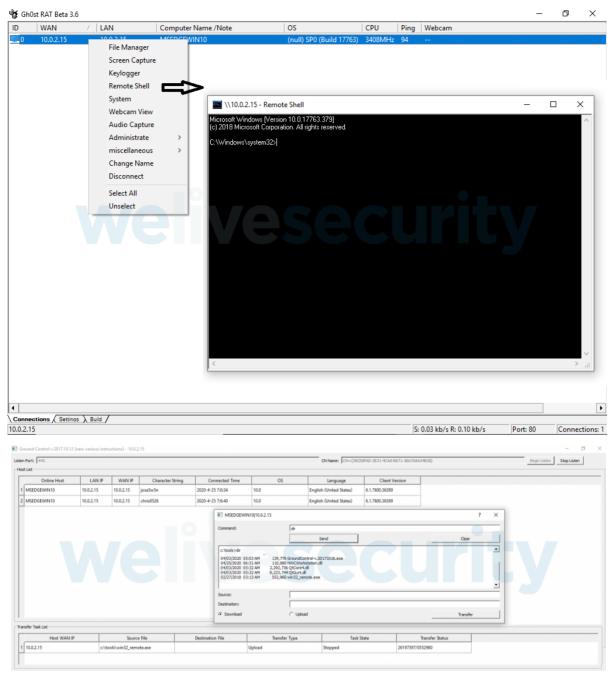


Figure 7. Interfaces for controlling bots: Gh0st RAT (2008) vs. Mikroceen's interface (2017)

Conclusion

We have presented the analysis of a custom implementation of a client-server model developed for spying purposes. The malware developers put great effort into the security and robustness of the connection with their victims and the operators managed to penetrate high-profile corporate networks. Moreover, they have a larger toolset of attack tools at their disposal and their projects are under constant development, mostly visible as variations in obfuscation.

Indicators of Compromise (IoCs)

Here are the hashes of samples described in the article. Additional IoCs collected from the attacks can be found on ESET's GitHub or Avast's GitHub.

SHA	Time- stamp	Description	ESET detection name
d215bb8af5581b31f194248fc3b- d13d999a5991c	2016- 06-29 00:34:42	Microcin (Kaspersky) 7771e1738fc2e4de210ac06a5e62c534	Win32/Mikroceen.A
7a63fc9db2bc1e9b1e- f793723d5877e6b4c566b8	2017- 07-06 08:15:31	BYEBY (PANW) 383a2d8f421ad2f243cbc142e9715c78f867a114b037626c2097cb3e070f67d6	Win32/Mikroceen.B

SHA	Time- stamp	Description	ESET detection name
2f80f51188d- c9aea697868864d88925d64c26abc	2017- 01-28 11:33:43	Vicious Panda (Checkpoint)	Win32/Mikroceen.C
302cf1a90507efbd- ed6b8f53e380591a3eaf6dcb	2019- 04-25 01:15:40	Mikroceen 32-bit	Win32/Mikroceen.H
21ffd24b8074d7cffdf4cc339d1- fa8fe892eba27	2018- 12-10 07:46:25	Mikroceen 64-bit	Win64/Mikroceen.C
5192023133dce042- da8b6220e4e7e2e0dcb000b3	2019- 03-11 12:14:09	Mimikatz	Win64/Riskware.Mimikatz
c18602552352fee592972603262fe1 5c2cdb215a	2015- 03-16 03:29:39	Lateral Movement via WMI	Win32/HackTool.Agent.Ne
4de4b662055d3083a1bc- cf2bc49976cdd819bc01	2015- 12-31 03:10:15	Gh0st RAT	Win32/Farfli.CSY

References

- Vasily Berdnikov, Dmitry Karasovsky, Alexey Shulmin: "Microcin malware", Kaspersky Labs 2017-9-25
- · Josh Grunzweig, Robert Falcone: "Threat Actors Target Government of Belarus Using CMSTAR Trojan", September 2017
- Checkpoint Research: "Vicious Panda: The COVID Campaign", 2020-03-12
- SecDev Group & Citizenlab, "Tracking GhostNet: Investigating a Cyber Espionage Network", March 2009,
- · Dhia Mahjoub, Jeremiah O'Connor, Thibault Reuille, Thomas Mathew: "Phishing, Spiking, and Bad Hosting", Cisco Umbrella Blog, 2015-09-14
- "Mimikatz: A little tool to play with Windows security"
- Peter Kálnai, Anton Cherepanov. "Lazarus KillDisks Central American casino", WeLiveSecurity.com, April 2018
- Anton Cherepanov, Robert Lipovský: "New TeleBots backdoor: First evidence linking Industroyer to NotPetya", WeLiveSecurity.com, October 2018
- Zuzana Hromcová: "Okrum: Ke3chang group targets diplomatic missions", WeLiveSecurity.com, July 2019
- Avast Threat Intelligence, GitHub repository
- ESET Threat Intelligence, GitHub repository

MITRE ATT&CK techniques

Tactic	ID	Name	Description
Execution	T1035	Service Execution	The RAT is configured to run as a service at startup via sc.exe.
	T1059	Command-Line Interface	The RAT can execute a command line.
	T1064	Scripting	The attackers used batch scripts for malware installation and execution.
	T1105	Remote File Copy	The RAT can download files to the victim's machine
	T1106	Execution through API	The RAT launches the Windows console via CreateProcess.
Persistence	T1050	New Service	The RAT is executed automatically
Defense Evasion	T1136	Masquerading	The RAT disguises itself as various types of legitimate services.
	T1140	Deobfuscate/Decode Files or Information	The commands of the RAT and some of its components are encoded/encrypted.
Discovery	T1082	System Information Discovery	The RAT sends information, like the version of the operating system to be displayed, in operator's panel.
	T1016	System Network Configuration Discovery	The RAT collects network information, including host IP address and proxy information.
	T1033	System Owner/User Discovery	The RAT sends information, like the username to be displayed, in operator's panel.
Credential Access	T1103	Credential Dumping	Mimikatz is used in the attack.
Command and Control	T1032	Standard Cryptographic Protocol	The RAT uses SSL for encrypting C2 communications.
	T1043	Commonly Used Port	The RAT uses port 443.

Tactic	ID	Name	Description
	T1071	Standard Application Layer Protocol	The RAT uses the Schannel implementation of SSL.
	T1001	Data Obfuscation	The RAT's interface controls the client with obfuscated commands.
	T1030	Proxy Connection	The RAT has a proxy option that masks traffic between the malware and the remote operators.
Exfiltration	T1041	Exfiltration Over Command and Control Channel	The operator of the RAT can download any desired file from a victim.
Collection	T1113	Screen Capture	The RAT can capture the victim's screen.

Peter Kálnai 14 May 2020 - 02:00PM