North Korea's Lazarus APT leverages Windows Update client, GitHub in latest campaign

blog.malwarebytes.com/threat-intelligence/2022/01/north-koreas-lazarus-apt-leverages-windows-update-client-github-inlatest-campaign

Threat Intelligence Team

January 27, 2022



This blog was authored by Ankur Saini and Hossein Jazi

Lazarus Group is one of the most sophisticated North Korean APTs that has been active since 2009. The group is responsible for many high profile attacks in the past and has gained worldwide attention. The Malwarebytes Threat Intelligence team is actively monitoring its activities and was able to spot a new campaign on Jan 18th 2022.

In this campaign, Lazarus conducted spear phishing attacks weaponized with malicious documents that use their known job opportunities theme. We identified two decoy documents masquerading as American global security and aerospace giant Lockheed Martin.

In this blog post, we provide technical analysis of this latest attack including a clever use of Windows Update to execute the malicious payload and GitHub as a command and control server. We have reported the rogue GitHub account for harmful content.

Analysis

The two macro-embedded documents seem to be luring the targets about new job opportunities at Lockheed Martin:

- Lockheed_Martin_JobOpportunities.docx
- Salary_Lockheed_Martin_job_opportunities_confidential.doc

The compilation time for both of these documents is 2020-04-24, but we have enough indicators that confirm that they have been used in a campaign around late December 2021 and early 2022. Some of the indicators that shows this attack operated recently are the domains used by the threat actor.

Both of the documents use the same attack theme and have some common things like embedded macros but the full attack chain seems to be totally different. The analysis provided in the blog is mainly based on the "Lockheed_Martin_JobOpportunities.docx" document but we also provide brief analysis for the second document

(Salary_Lockheed_Martin_job_opportunities_confidential.doc) at the end of this blog.

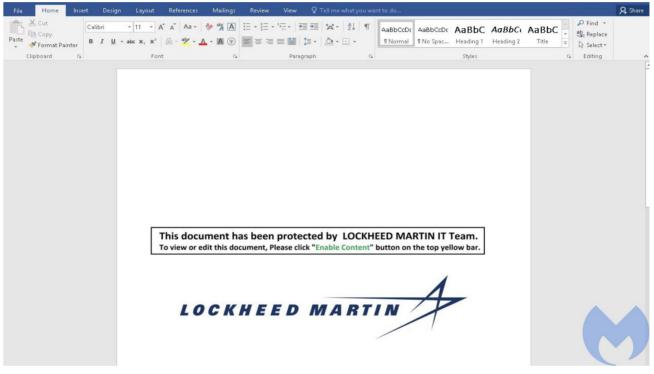


Figure 1: Document Preview

Attack Process

The below image shows the full attack process which we will discuss in detail in this article. The attack starts by executing the malicious macros that are embedded in the Word document. The malware performs a series of injections and achieves startup persistence in the target system. In the next section we will provide technical details about various stages of this attack and its payload capabilities.

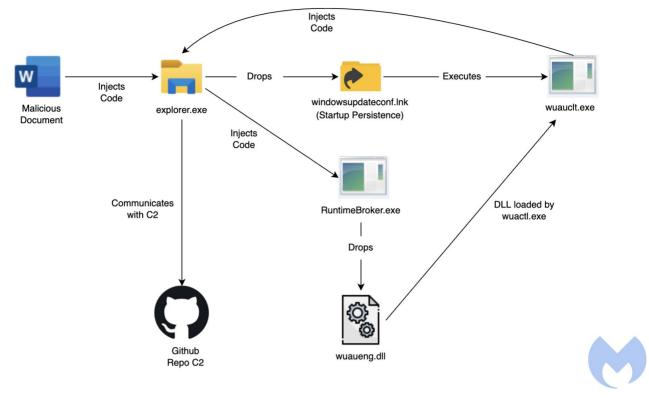
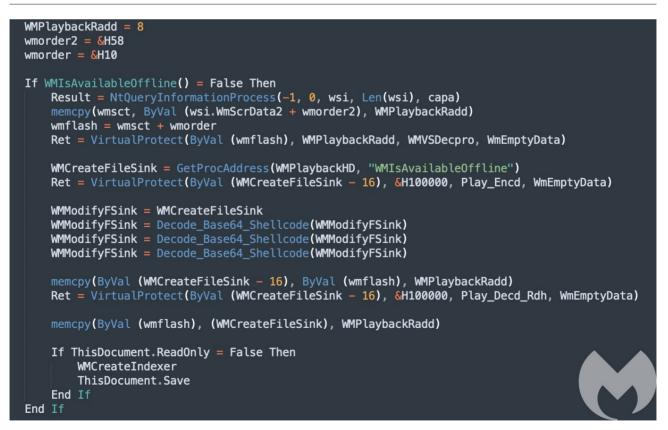
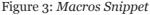


Figure 2: Attack Process

Macros: Control flow hijacking through KernelCallbackTable





The above code uses a very unusual and lesser known technique to hijack the control flow and execute malicious code. The malware retrieves the address of the *"WMIsAvailableOffline"* function from *"wmvcore.dll"*, then it changes the memory protection permissions for code in *"WMIsAvailableOffline"* and proceeds to overwrite the code in memory with the malicious base64 decoded shell-code.

Another interesting thing happening in the above code is the control flow hijacking through the *KernelCallbackTable* member of the *PEB*. A call to *NtQueryInformationProcess* is made with *ProcessBasicInformation* class as the parameter which helps the malware to retrieve the address of *PEB* and thus retrieving the *KernelCallbackTable* pointer.

0:002> dps 0x7fff3	7b72070 L0n98	
		USER32!_fnCOPYDATA
00007fff`37b72078	00007fff`37b6aa70	USER32! fnCOPYGLOBALDATA
00007fff`37b72080	00007fff`37b00f60	USER32!_fnDWORD
00007fff`37b72088		USER32!_fnNCDESTROY
00007fff`37b72090		USER32!_fnDWORDOPTINLPMSG
00007fff`37b72098		USER32!_fnINOUTDRAG
00007fff`37b720a0		USER32!_fnGETTEXTLENGTHS
00007fff`37b720a8		USER32!_fnINCNTOUTSTRING
00007fff`37b720b0		USER32!_fnINCNTOUTSTRINGNULL
00007fff`37b720b8		USER32!_fnINLPCOMPAREITEMSTRUCT
00007fff`37b720c0		USER32!fnINLPCREATESTRUCT
00007fff`37b720c8	00007fff`37b6b0c0	USER32!_fnINLPDELETEITEMSTRUCT

Figure 4: KernelCallbackTable in memory

KernelCallbackTable is initialized to an array of *callback* functions when *user32.dll* is loaded into memory, which are used whenever a graphical call (GDI) is made by the process. To hijack the control flow, malware replaces the *USER32!_fnDWORD* callback in the table with the malicious *WMIsAvailableOffline* function. Once the flow is hijacked and malicious code is executed the rest of the code takes care of restoring the *KernelCallbackTable* to its original state.

Shellcode Analysis

The shellcode loaded by the macro contains an encrypted DLL which is decrypted at runtime and then manually mapped into memory by the shellcode. After mapping the DLL, the shellcode jumps to the entry point of that DLL. The shellcode uses some kind of custom hashing method to resolve the APIs. We used hollows_hunter to dump the DLL and reconstruct the IAT once it is fully mapped into memory.

48:8D6C24 A9	lea rbp, gword ptr ss: [rsp-57]	
48:81EC B0000000	sub rsp,80	
BB 08B70100	mov ebx,18708	
BA 7A340000	mov edx, 347A	
8BCB	mov ecx, ebx	
E8 44020000	call 25848D40340	
BA C4340000	mov edx, 34C4	
48:8945 E7	mov gword ptr ss:[rbp-19],rax	[rbp-19]:memcpy, rax:GetProcAddressStub
8BCB	mov ecx, ebx	
E8 34020000	call 25848D40340	
BA FCEF0000	mov edx, EFFC	
48:8945 EF	mov gword ptr ss: [rbp-11], rax	[rbp-11]:memset, rax:GetProcAddressStub
8BCB	mov ecx, ebx	
E8 24020000	call 25848D40340	
BA 2C477000	mov edx,70472C	
48:8945 F7	mov gword ptr ss:[rbp-9],rax	[rbp-9]:_stricmp, rax:GetProcAddressStub
8BCB	mov ecx.ebx	[ibp 5]. Der temp; taxtader toexaal ebberab
E8 14020000	call 25848D40340	
BA 2CE7C301	mov edx,1C3E72C	
48:8945 07	mov gword ptr ss:[rbp+7],rax	[rbp+7]:RtlAllocateHeap, rax:GetProcAddressStub
8BCB	mov ecx,ebx	[Top7].RefArfocaceneap, Tax.GetFfocAddressStub
E8 04020000	call 25848D40340	
BB 884E0D00	mov ebx,D4E88	[rbp-1]:RtlReAllocateHeap, rax:GetProcAddressStub
48:8945 FF 8BCB	<pre>mov qword ptr ss:[rbp-1],rax mov ecx,ebx</pre>	[rbp-1]:KtikeAriocateneap, raxidetriocAddressStub
BA 86570D00	mov edx,D5786	
E8 EF010000	call 25848D40340	
BA FA8B3400	mov edx, 348BFA	
48:8945 CF	mov qword ptr ss:[rbp-31],rax	[rbp-31]:LoadLibraryAStub, rax:GetProcAddressStub
8BCB	mov ecx,ebx	
E8 DF010000	call 25848D40340	
BA 42310E00	mov edx,E3142	
48:8945 D7	mov qword ptr ss:[rbp-29],rax	[rbp-29]:GetProcAddressStub, rax:GetProcAddressStub
8BCB	mov ecx,ebx	
E8 CF010000	call 25848D40340	
BA 3CD13800	mov edx,38D13C	
48:8945 1F	mov qword ptr ss:[rbp+1F],rax	rax:GetProcAddressStub
8BCB	mov ecx,ebx	
E8 BF010000	call 25848D40340	
BA 8E180700	mov edx,7188E	
48:8945 37	mov gword ptr ss:[rbp+37],rax	rax:GetProcAddressStub
8BCB	mov ecx.ebx	
E8 AF010000	call 25848D40340	
BA D4400D00	mov edx,D40D4	
48:8945 2F	mov gword ptr ss:[rbp+2F],rax	rax:GetProcAddressStub
SBCB	mov ecx, ebx	
E8 9F010000	call 25848D40340	
BA AC923400	mov edx.3492AC	

Figure 5: API resolving

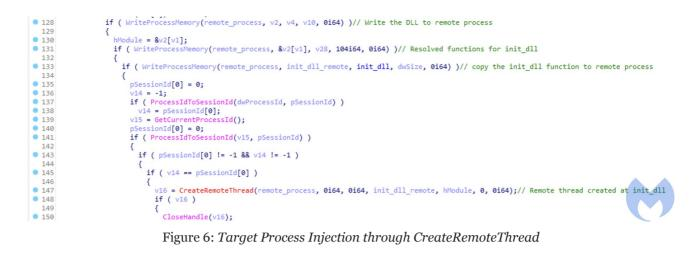
The hashing function accepts two parameters: the hash of the DLL and the hash of the function we are looking for in that DLL. A very simple algorithm is used for hashing APIs. The following code block shows this algorithm:

```
def string_hashing(name):
    hash = 0
    for i in range(0, len(name)):
        hash = 2 * (hash + (ord(name[i]) | 0x60))
    return hash
```

The shellcode and all the subsequent inter-process Code/DLL injections in the attack chain use the same injection method as described below.

Code Injection

The injection function is responsible for resolving all the required API calls. It then opens a handle to the target process by using the *OpenProcess* API. It uses the *SizeOfImage* field in the NT header of the DLL to be injected into allocated space into the target process along with a separate space for the *init_dll* function. The purpose of the *init_dll* function is to initialize the injected DLL and then pass the control flow to the entry point of the DLL. One thing to note here is a simple CreateRemoteThread method is used to start a thread inside the target process unlike the KernelCallbackTable technique used in our macro.



Malware Components

stage1_winword.dll – This is the DLL which is mapped inside the Word process. This DLL is responsible for restoring the original state of *KernelCallbackTable* and then injecting *stage2_explorer.dll* into the *explorer.exe* process.



Figure 7: Restoring KernelCallbackTable to original state

stage2_explorer.dll - The winword.exe process injects this DLL into the explorer.exe
process. With brief analysis we find out that the .data section contains two additional DLLs.
We refer to them as drops_lnk.dll and stage3_runtimebroker.dll. By analyzing
stage2_explorer.dll a bit further we can easily understand the purpose of this DLL.

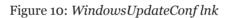
```
droplnk dll = 0x5A4D;
• 14
• 15
      strcpy(FileName, "C:\\Windows\\system32\\wuaueng.dll");
• 16
      stage3 runtimebroker[0] = 0x5A4D;
• 17
      if ( access(FileName, 0) )
  18
      {
        v1 = execute dll in current process(( int64)&droplnk dll);
• 19
        v2 = v1;
20
21
        if ( v1 )
  22
        {
          *( QWORD *)*v1 = 0i64;
23
24
          v3 = GetProcessHeap();
25
          HeapFree(v3, 0, (LPVOID)*v2);
          *v2 = 0i64;
26
          v2[1] = 0i64;
27
28
          v2[2] = 0i64;
29
          v2[3] = 0i64;
0 30
          v2[4] = 0i64;
31
          v2[5] = 0i64;
• 32
          v2[6] = 0i64;
33
          v2[7] = 0i64;
34
          Sleep(0xEA60u);
0 35
          v4 = get explorer handle();
          v8 = create_runtimebroker(v6, v5, v7, v4);
36
37
          if ( v8 )
  38
          {
            inject into runtimebroker(v8);
39
          }
  40
  41
          else
  42
          {
            v9 = execute_dll_in_current_process(( int64)stage3_runtimebroker);
43
44
            if ( v9 )
45
              sub 10D51460(( int64)v9);
  46
  47
        3
  48
49
      return 0i64;
50 }
```

Figure 8: *stage2_explorer main routine*

The above code snippet shows the main routine of *stage2_explorer*.dll. As you can see it checks for the existence of "*C*:*Windows\system32\wuaueng.dll*" and then if it doesn't exist it takes its path to drop additional files. It executes the *drops_lnk.dll* in the current process and then tries to create the RuntimeBroker process and if successful in creating RuntimeBroker, it injects *stage3_runtimebroker.dll* into the newly created process. If for some reason process creation fails, it just executes *stage3_runtimebroker.dll* in the current *explorer.exe* process.

drops_lnk.dll – This DLL is loaded and executed inside the explorer.exe process, it mainly
drops the lnk file (WindowsUpdateConf.lnk) into the startup folder and then it checks for
the existence of wuaueng.dll in the malicious directory and manually loads and executes it
from the disk if it exists. The lnk file (WindowsUpdateConf.lnk) executes
"C:\Windows\system32\wuauclt.exe"/UpdateDeploymentProvider
C:\Windows\system32\wuaueng.dll /RunHandlerComServer. This is an interesting
technique used by Lazarus to run its malicious DLL using the Windows Update Client to
bypass security detection mechanisms. With this method, the threat actor can execute its
malicious code through the Microsoft Windows Update client by passing the following
arguments: /UpdateDeploymentProvider, Path to malicious dll and
/RunHandlerComServer argument after the dll.

```
60
24 memset(pszPath, 0, 0x208ui64);
SHGetSpecialFolderPathW(0i64, pszPath, 7, 0); // CSIDL_STARTUP == 7, path to startup folder
.
   26
         v1 = &v19;
    27
        do
                                                 Figure 9: Startup folder path
     CoInitializeEx(0i64, 0);
unknown_libname_11(a1, &v7, &v6, 0, v5);
• 11
• 12
• 13
      if ( CoCreateInstance(&rclsid, 0i64, 1u, &riid, &ppv) >= 0 && (**ppv)(ppv, &unk_18000C370, &v4) >= 0 )
 14
      {
        (*(*ppv + 160i64))(ppv, L"wuauclt");
if ( (*(*ppv + 88i64))(ppv, L"/UpdateDeploymentProvider C:\\Windows\\system32\\wuaueng.dll /RunHandlerComServer") >= 0 )
15
• 16
 17
       {
• 18
            *(*v4 + 48i64))(v4, a1, 1i64);
          (*(*v4 + 16i64))(v4);
(*(*ppv + 16i64))(ppv);
0 19
20
 21
       }
                                                 22
      3
23
      CoUninitialize();
```



stage3_runtimebroker.dll – This DLL is responsible for creating the malicious directory (*"C:\Windows\system32\"*) and then drops the *wuaueng.dll* in that directory, furthermore it sets the attributes of the directory to make it hidden.

```
NumberOfBytesWritten = a3;
v3 = CreateFileW(L"C:\\Windows\\system32\\wuaueng.dll", 0x4000000u, 3u, 0i64, 2u, 0x80u, 0i64);
v4 = v3;
if ( v3 == (HANDLE)-1i64 )
  return 0i64;
WriteFile(v3, &unk_1800148E0, 0x38DE8u, &NumberOfBytesWritten, 0i64);
CloseHandle(v4);
return 1i64;
```

 $Figure \ {\tt 11:} \ stage {\tt 3_} runtime broker \ main \ routine$

wuaueng.dll – This is one of the most important DLLs in the attack chain. This malicious DLL is signed with a certificate which seems to belong to *"SAMOYAJ LIMITED"*, Till 20 January 2022, the DLL had (0/65) AV detections and presently only 5/65 detect it as malicious. This DLL has embedded inside another DLL which contains the core module (*core_module.dll*) of this malware responsible for communicating with the Command and Control (C2) server. This DLL can be loaded into memory in two ways:

– If *drops_lnk.dll* loads this DLL into *explorer.exe* then it loads the *core_module.dll* and then executes it

– If it is being executed from *wuauclt.exe*, then it retrieves the PID of explorer.exe and injects the *core_module.dll* into that process.



Figure 12: wuaueng.dll main routine

The Core module and GitHub as a C2

Rarely do we see malware using GitHub as C2 and this is the first time we've observed Lazarus leveraging it. Using Github as a C2 has its own drawbacks but it is a clever choice for targeted and short term attacks as it makes it harder for security products to differentiate between legitimate and malicious connections. While analyzing the core module we were able to get the required details to access the C2 but unfortunately it was already cleaned and we were not able to get much except one of the additional modules loaded by the *core_module.dll* remotely (thanks to @jaydinbas who shared the module with us).

```
28
       strcpy(directory, "images");
  29
       qmemcpy(repo name, "ERPLocalSys", 44);
  30
       qmemcpy(token, "ghp fRswJaj03mGDClR5oUblJtWIiwTKfi1uiRtz", 160);
  31
       v0 = GlobalAlloc(0x40u, 0xCAui64);
  32
  33
       hMem = 0i64;
  34
       v17 = 0;
  35
      v1 = GetTickCount();
   36
       srand(v1);
       while (1)
  37
   38
       {
  39
         v2 = get_module_from_repo(username, repo_name, directory, token);
  40
         v3 = v2;
         41
  42
         ł
  43
           v4 = map module((v2 + 0x181C5));
  44
           v5 = v4;
           if ( v4 )
  45
  46
           ł
             module function = find GetNumMethods(v4);
  47
             **v5 = 0i64;
  48
  49
            v7 = GetProcessHeap();
  50
            HeapFree(v7, 0, *v5);
             *v5 = 0i64;
51
  52
            v5[1] = 0i64;
  53
            v5[2] = 0i64;
  54
            v5[3] = 0i64;
•
  55
            v5[4] = 0i64;
  56
             v5[5] = 0i64;
             v5[6] = 0i64;
.
  57
  58
            v5[7] = 0i64;
  59
             if ( module function )
              module function(&hMem, &v17);
  60
```

Figure 13: core_module.dll C2 communication loop

There seems to be no type of string encoding used so we can clearly see the strings which makes the analysis easy. *get_module_from_repo* uses the hardcoded *username*, *repo_name*, *directory*, *token* to make a http request to GitHub and retrieves the files present in the "*images*" directory of the repository.



Figure 14: get_module_from_repo function

The HTTP request retrieves contents of the files present in the repository with an interesting validation which checks that the retrieved file is a PNG. The file that was earlier retrieved was named *"readme.png"*; this PNG file has one of the malicious modules embedded in it. The strings in the module reveal that the module's original name is *"GetBaseInfo.dll"*. Once the malware retrieves the module it uses the *map_module* function to map the DLL and then looks for an exported function named *"GetNumberOfMethods"* in the module. It then executes *GetNumberOfMethods* and saves the result obtained by the module. This result is committed to the remote repo under the metafiles directory with a filename denoting the time at which the module was executed. This file committed to the repo contains the result of the commands executed by the module on the target system. To commit the file the malware makes a PUT HTTP request to Github.

Additional Modules (GetBaseInfo.dll)

This was the only module which we were able to get our hands on. Only a single module does limit us in finding all the capabilities this malware has. Also its a bit difficult to hunt for these modules as they never really touch the disk which makes them harder to detect by AVs. The only way to get the modules would be to access the C2 and download the modules while they are live. Coming back to this module, it has very limited capabilities. It retrieves the *Username, ComputerName* and a list of all the *running processes* on the system and then returns the result so it can be committed to the C2.



Figure 15: GetBaseInfo module retrieving the information

GitHub Account

The account with the username "*DanielManwarningRep*" is used to operate the malware. The account was created on January 17th, 2022 and other than this we were not able to find any information related to the account.

https://aj	ttps://api.github.com/user				🖺 Save 🗸 🌔				
GET	~	https://api.github.com	/user				s	Send	~
Params Headers	Authoriz		Body Pre-r	equest Script Tests Settings				Cookie	S
KE	Y			VALUE	DESCRIPTION	000	Bulk Edit	Presets	\sim
Use	User-Agent			Mozilla/5.0 (Windows NT 10.0; Win64; x64) AppleW					
Acc	Accept			application/vnd.github.v3+json					
Aut	Authorization			token ghp_fRswJaj03mGDCIR5oUbIJtWliwTKfi1uiRtz					
Key	Key			Value	Description				



Figure 16: Account details from the token used

Second Malicious Document used in the campaign

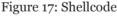
Malicious Document – Salary_Lockheed_Martin_job_opportunities_confidential.doc (0160375e19e606d06f672be6e43f70fa70093d2a30031affd2929a5c446d07c1)

The initial attack vector used in this document is similar to the first document but the malware dropped by the macro is totally different. Sadly, the C2 for this malware was down by the time we started analyzing it.

This document uses KernelCallbackTable as well to hijack the control flow just like our first module, the injection technique used by the shellcode also resembles the first document. The major difference in this document is that it tries to retrieve a remote HTML page and then executes it using *mshta.exe*. The remote HTML page is located at *https[:]//markettrendingcenter[.lcom/member.htm* and throws a 404 Not Found which make

https[:]//markettrendingcenter[.]com/member.htm and throws a 404 Not Found which makes it difficult for us to analyze this document any further.





Attribution

There are multiple indicators that suggest that this campaign has been operated by the Lazarus threat actor. In this section we provide some of the indicators that confirm the actor behind this attack is Lazarus:

- Using job opportunities as template is the known method used by Lazarus to target its victims. The documents created by this actor are well designed and contain a large icon for a known company such as LockHeed Martin, BAE Systems, Boeing and Northrop Grumman in the template.
- In this campaign the actor has targeted people that are looking for job opportunities at Lockheed Martin. Targeting the defense industry and specifically Lockheed Martin is a known target for this actor.
- The document's metadata used in this campaign links them to several other documents used by this actor in the past.

	Rule	Detections Size	First seen	Last seen	Submitters	
8168375E19E686086F5728E6E43F79FA7083302439831AFFD292945C44087C1 ③ ③ ○ c:\vindows\ystem32\p7toxuspc.dl1 doc open-Tile exe-pattern uri-pattern macros run-dli calts-wmi	Lazarus_jan_2022	27 / 60 1.23 ME	2022-01-21 06:46:46	2022-01-21 06:46:46	1	New campaign
8081824F7666F38CF78F16E497E41E686226F4C49C5F87A40A8CC8A494844EC98 [b] ∽ 4b ⊻ ③ ③ ○ Lockheed.Martin.JobOpportunities.docx [b] doc open-file exe-patern uri-patern detect-debug-environment (macros run-dl _	Lazarus_jan_2022	23 / 58 2.27 MB	3 2022-01-18 16:13:22	2022-01-18 16:13:22	1	
AB9915C2288844B4DFFE688996A4368F948A3842F88388A8842/431A6A6F2E4 ③ ③ ab9915c2388b44b4dffe689996a4388f3a8a3942F88388ab842a431a6a6f2e4.doc doc obluscated open-file runtime-modules checks-network-adapters macros run-dt	Lazarus_jan_2022	35 / 62 2.00 M	3 2021-01-23 01:25:16	2021-04-15 10:24:23	2]
5210736728CC1079664400433165ED49EA136AE756E64071067E7205167489934 ③ ③ ⑦ f0000eb5dc20244894b8b3d90ed6abd8.doc doc	Lazarus_jan_2022	1 / 62 2.00 M	2021-03-16 16:39:23	2021-03-16 16:39:23	1	Past campaigns
490593882088794M2A69E5822445A792F8272C474A8E4A3899678F1E8C5E83E ⑦ ⑦ ⑦ 72f634146851f5ca16c48748a38d4548.doc @cc	Lazarus_jan_2022	1 / 62 2.71 ME	2021-03-16 16:04:42	2021-03-16 16:04:42	1	
148A7555C5885CA89930E28A1178E4FC861A24955E6913848845D205E14988 ③ ③ ③ BAE SYSTEIKS_Job_Offer - 2028.doc ③ cobluscated open-file nuntime-modules checks-network-adapters macros nun-dil	Lazarus_jan_2022	37 / 61 2.71 ME	2021-03-09 11:10:53	2021-03-09 11:10:53	1	

Figure 18: Attribution based on metadata

- Using Frame1_Layout for macro execution and using lesser known API calls for shellcode execution is known to be used by Lazarus.
- We also were able to find infrastructure overlap between this campaign and past campaigns of Lazarus (Figure 19).

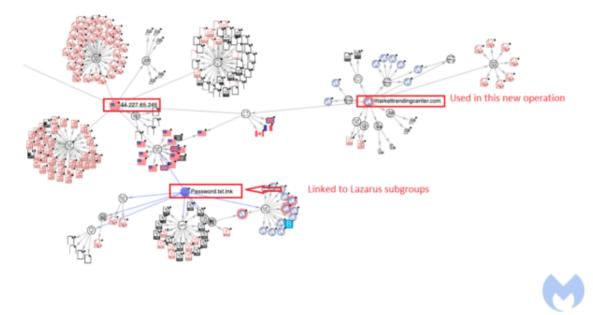
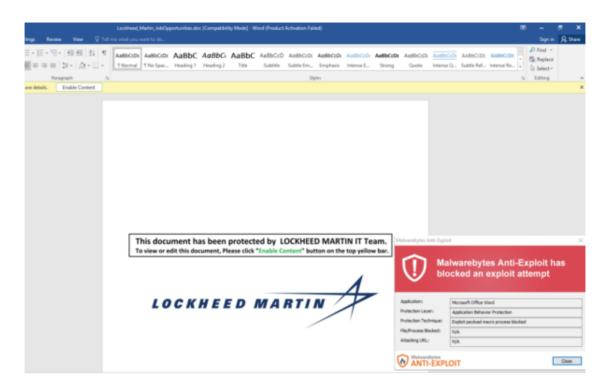


Figure 19: Connection with past campaigns

Conclusion

Lazarus APT is one of the advanced APT groups that is known to target the defense industry. The group keeps updating its toolset to evade security mechanisms. In this blog post we provided a detailed analysis about the new campaign operated by this actor. Even though they have used their old job theme method, they employed several new techniques to bypass detections:

- Use of KernelCallbackTable to hijack the control flow and shellcode execution
- Use of the Windows Update client for malicious code execution
- Use of GitHub for C2 communication



IOCs:

Maldocs:

odo1b24f7666f9bccfof16ea97e41e0bc26f4c49cdfb7a4dabcc0a494b44ec9b Lockheed_Martin_JobOpportunities.docx

0160375e19e606d06f672be6e43f70fa70093d2a30031affd2929a5c446d07c1 Salary_Lockheed_Martin_job_opportunities_confidential.doc

Domains:

markettrendingcenter.com lm-career.com

Payloads:

Name	Sha256
readme.png	4216f63870e2cdfe499d09fce9caa301f9546f60a69c4032cb5fb6d5ceb9af32
wuaueng.dll	829eceee720b0a3e505efbd3262c387b92abdf46183d51a50489e2b157dac3b1
stage1_winword.dll	f14b1a91ed1ecd365088ba6de5846788f86689c6c2f2182855d5e0954d62af3b
stage2_explorer.dll	660e60cc1fd3e155017848a1f6befc4a335825a6ae04f3416b9b148ff156d143
drops_Ink.dll	11b5944715da95e4a57ea54968439d955114088222fd2032d4e0282d12a58abb
stage3_runtimebroker.dll	9d18defe7390c59a1473f79a2407d072a3f365de9834b8d8be25f7e35a76d818
core_module.dll	c677a79b853d3858f8c8b86ccd8c76ebbd1508cc9550f1da2d30be491625b744
GetBaseInfo.dll	5098ec21c88e14d9039d232106560b3c87487b51b40d6fef28254c37e4865182