Blog Home (https://researchcenter.paloaltonetworks.com/) > Unit 42 (https://researchcenter.paloaltonetworks.com/unit42/) > Comnie Continues to Target Organizations in East Asia

Comnie Continues to Target Organizations in East Asia



By Josh Grunzweig (https://researchcenter.paloaltonetworks.com/author/josh-grunzweig/) January 31, 2018 at 5:00 AM Category: Unit 42 (https://researchcenter.paloaltonetworks.com/unit42/) Tags: Comnie (https://researchcenter.paloaltonetworks.com/tag/comnie/)

- 1,606 1(2)
 - (https://twitter.com/home?

status=https%3A%2F%2Fresearchcenter.paloaltonetworks.com%2F2018%2F01%2Funit42-comnie-continuestarget-organizations-east-asia%2F+Comnie+Continues+to+Target+Organizations+in+East+Asia) (https://www.facebook.com/sharer/sharer.php? u=https%3A%2F%2Fresearchcenter.paloaltonetworks.com%2F2018%2F01%2Funit42-comnie-continuestarget-organizations-east-asia%2F) (https://www.linkedin.com/shareArticle? mini=true&url=https%3A%2F%2Fresearchcenter.paloaltonetworks.com%2F2018%2F01%2F01%2Funit42-comniecontinues-target-organizations-eastasia%2F&title=Comnie+Continues+to+Target+Organizations+in+East+Asia&summary=&source=) (//www.reddit.com/submit)

Unit 42 has been tracking a series of attacks using a remote backdoor malware family named Comnie, which have been observed targeting organizations in the East Asia region. Comnie, first named by Sophos seemingly after the Windows LNK file name it created, is a custom malware family that is used in targeted attacks, and has been observed in the wild since at least April 2013. The Comnie malware family is notable in that it leverages online blogs and third-party services to obtain command and control (C2) information. Recent instances of the malware have been observed leveraging github.com, tumbler.com, and blogspot.com.

Attackers using Comnie are leveraging malicious macros that initially hide decoy documents and shows them when the victim enables macros. These decoys documents pertain to various subject matters that the targets would be likely to be interested in. The contents of these documents suggest that the main interests of threat actor likely included the organizations in the following industries, located in Taiwan:

- Telecommunication
- Defense
- Government
- High Tech

The most recent attacks, in November 2017, likely targeted organizations in the following industries, located in South Korea:

- Aerospace
- Defense

Additionally, while researching this campaign, we identified historical attacks that appear to target the Taiwan government, an IT service vendor based in Asia, and a journalist of a Tibetan radio station.

Activities Involving Comnie

Beginning in mid of 2015, we observed the Comnie malware family delivered via malicious macros with various file names and decoy subject matters. Original file names, as well as information revealed within the decoy documents used by these samples provide clues as to who the targets may be. In the most recent attacks in November 2017, the information suggests that these attacks have most likely taken place against Aerospace and Defense industry targets in South Korea.

Original File Name	Translation	Decoy	Location	Most Likely Target
관계기관번 호.xls	Affiliate numbers.xls	Affiliate phone numbers for a South Korean international airport	KR	Aerospace
PBCS_관련 _현황_보 고.doc	PBCS_related_status_report.doc	Report on the status of Performance- Based Communication and Surveillance (PBCS)	KR	Aerospace Defense

The following decoy contents are only shown to the victim after macros have been enabled:

	$\times \checkmark f_{i}$										
BF			0				н		_	I	
				04-5081~5 / F	AX 73-	3615					
	상황	51-97	00~2		051-	3621					
	051-	3364			051-9	757					
	항공	-972-4			051-	5795					
	과 0:	73-192			승기	51-89	80				
	통제	51-97	03		법무	51-97	53				
	관독	51-89	75		법무	51-97	42~3				
	대 05	4-353			상황	51-97	32				
	010-	-8586			의무	51-97	88				
	면세	51-89	13		당직	51-89	00				
	선안	(층) 0	74-3772		물로	논 (국)	70-77	040			
	선안	?층) 0	74-3773		물보	논 (국:	70-41	250			
	검색	51-97	21		신고	51-66	51				
	호실 (73-01			휴대	051-	7245				

Figure 1 Decoy document discussing an airport contact list in Korean

🗐 🔒 🖘 🗸	∓ PBCS_관련_현황_보고.doc [Compatibility Mode] - Word		? 📧	- □ >
FILE HOME	INSERT DESIGN PAGE LAYOUT REFERENCES MAILINGS REVIEW VIEW			Sign in
	لي			
	<u>항공</u> PBCS <u>관련 현황 보고</u> ,			
	ų			
	<u> दे</u> दे			
	1. PBCS : 성능기반 통시 및 감시 (Performance Based Comminication and			
	Surveilance) PBN 과 함께 CNS-ATM 의 핵심요소로서 대양상공과 같은.			
	<u>곳에서도 위성통신을 통한 DAT ALINK 를 이용하여 항공기의 감시</u> 및.			
	<u>통신을 가능하게 하는 기술. DATALINK 를 통한 통신(</u> CPDLC) 및 <u>감시</u> ,			
	(ADS-C <u>)를 가능하게 하기위해 항공기에</u> FANS 1/A <u>장착되어야</u> 함.			
	e)			
	2. PBCS 관련 국제규정(근거) :-			
	ICAO PBCS MANUAL (DOC 9869).			
	Global Operational Data Link (GOLD) Manual (DOC 10037),			
	Regional Supplementary Procedures(DOC 7030).			
5E1 OF 3 809 WO	RDS [] ² CHINESE (PRC)	.		+ 110 %

Before the attacks against South Korean targets, the same malicious macros were used to deliver the Comnie malware family to targets in Taiwan as early as 2015. Again, based on the original file names and the decoy contents, the most commonly witnessed targets in attacks that occurred in 2017 included those involving the Telecommunication, Defense, and High-Tech industries in Taiwan.

Original File Name	Translation	Decoy	Location	Most Likely Target
1060315 本部 發言參考.doc	1060315 Headquarters Speech Reference.doc	Defense Industry Development Strategy	ΤW	Defense
轉給苦逼的網管 兄弟.doc	Passing to cool fellow network administrators.doc	Network administration jokes	TW	High Tech Telecommunication
2.SC OAM Firewall Policy_0306.xls	2.SC OAM Firewall Policy_0306.xls	Network topology diagrams	TW	High Tech Telecommunication



Figure 3 Decoy document discussing Taiwan's defense industry development strategy

ELE HOME INSERT	bf6ee8426245b167a69292e513c0841d818b310dda87daea649221f4e0afd1b3.doc [Compatibility Mode] - Word ? 📧 — 🗆 🗙 DESIGN PAGE LAYOUT REFERENCES MAILINGS REVIEW VIEW Sign in 🎑
	Nonitor Mode Config Mode Vitual Service Service Group Service Table (Config Mode) Vitual Service Group Service Service Image Control of the
	172.31.31

(https://researchcenter.paloaltonetworks.com/wp-content/uploads/2018/01/figure4_comnie.png)

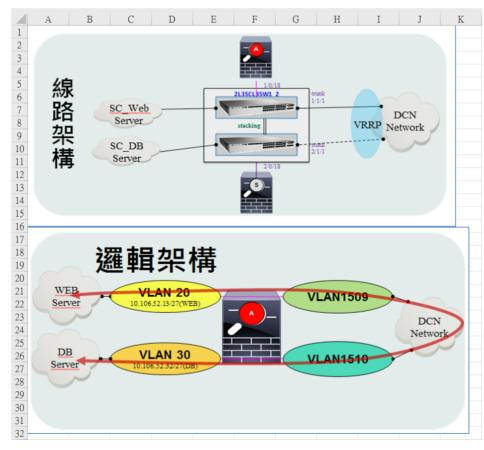


Figure 4 Network firewall configuration description for a major telecommunication company in Taiwan

Figure 5 Decoy document providing network topology information

It is worth noting that in the attack that made use of the decoy document in Figure 4, the attacker also included related firewall logs and appears to have originated from a compromised an IT service vendor.

Looking at earlier attacks between 2013 and 2016, we believe Comnie was also used in targeted attacks against the following individuals or organizations:

• Taiwan government

- IT service vendor in Asia
- Journalist of a Tibetan radio station

5 🖬 🖻	(5 ↑ ↓ ∓		The Third European Tibetan Youth Parliament - Message (HTML)	?	Æ	-		\times
FILE ME	iSSAGE 2013-09-04 (수) 오후 5:03							
То	The Third European	n Tibetan Youth Parlia	ment					
Message	Chin.doc (115 KB)	🗑 Eng.doc (119 KB)	10.doc (119 KB)					
that was of contact me Sincerely,	-day conference from ficilly handed over to	the Kashag and the	ember, the Third European Tibetan Youth Parliament has concluded successfully and app Fibetan Parliament in Exile. Please find the resolution in the attachment. For further inform whone number					
www.we-a	uth Association in Eu re-united.org	rope						¥
 See more ab (r 		hcenter.paloal	tonetworks.com/wp-content/uploads/2018/01/figure6_con	nnie.	png	1)	1	^

Figure 6 Email sent to Journalist of Tibetan radio station

Malicious Macros

The malicious macro documents used to deliver Comnie initially hide the content inside and requests that the user enables macros prior to viewing the document. Once the user enables macros, the macro will perform the following actions:

- 1. Displays decoy content
- 2. Checks for the existence of a file at %APPDATA%\wscript.exe
- 3. If %APPDATA%\wscript.exe does not exist, the macro converts an embedded hex-encoded string into bytes and saves this data to the %APPDATA%\wscript.exe.
- 4. Executes the newly created wscript.exe payload



Figure 7 Example macro used to delivery Comnie

An interesting discovery was made when examining the macros used to deliver Comnie. Based on evidence gleaned from both the macro and other data collected from the samples, it appears that the threat actor did not generate these documents from scratch. Instead, they appear to have been created based on an existing sample available via public sample repositories. The existing sample in question was created by a red team penetration tester at a financial institution for internal testing. The following image shows a comparison of macro code extracted from Comnie dropper and financial institution's penetration test sample.

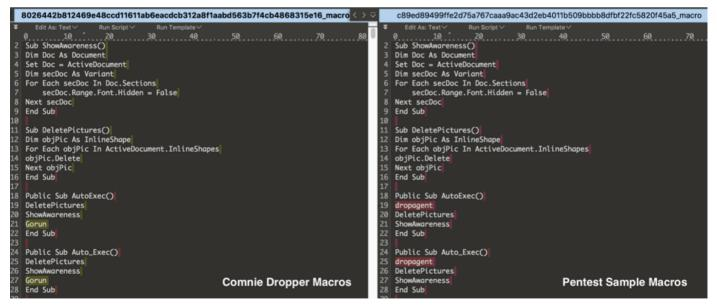


Figure 8 Comparison of macros extracted from Comnie dropper versus a pentest sample used by a financial organization

Comnie Malware Family

Comnie uses the RC4 algorithm in multiple locations both to obfuscate strings used by the malware, as well as for network communication. Additionally, the malware looks for multiple security products on victim machines and sometimes alters its behavior depending on the products present. More information about how Comnie handles identified security products may

be found in the technical analysis in the Appendix. These security products included those that are known to be most widely used within South Korea and Taiwan.

Comnie is able to achieve persistence via a .lnk file that is stored within the victim's startup path. When originally run, Comnie will convert itself from an executable file to a DLL and will write this newly created DLL to the host machine's %APPDATA% directory. The built-in Windows utility rundll32.exe is then used to load this DLL by the original .lnk file.

Unit 42 has observed a total of two variants of Comnie. One of the ways the variants differ is in how they obtain their command and control (C2) information. Both variants make use of third-party online services in an attempt to prevent DNS based blocking of their first stage communications. However, the obfuscation mechanism varies slightly. In older variants, Comnie was found to look for the '++a++' markers. The example C2s used by older variants of Comnie demonstrates this:

bokeboke的博客	football						
首页 日志 LOFTER 相册 博友 关于我							
++a++bcd*fb*cai*cba jaaa++a++ 2013-3-1 15:04:53 ++a++bcd*fb*cai*cba jaaa++a++ 阅读(93) 评论(0) 阅读全文> 盘看所有日志>>	Monday, November 18, 2013 football Football refers to a number of sports that involve, to varying degrees, kicking a ball with the foot to score a goal. The most popular of these sports worldwide is association football, ++a++fj*bii*cdj*cbi]eed+iaaa+iaia++a++ more commonly known as just "football" or "soccer". Unqualified, the word football applies to whichever form of football is the most popular in the regional context in which the word appears, including association football, as well as American football, Australian rules football, Canadian football, Gaelic football, rugby league, rugby union, ^[1] and other related games. These variations of football are known as football codes.						

Figure 9 Old Comnie variants collecting C2 information

Please refer to the Appendix for a script that may be used to decode C2 information from the older Comnie variants.

Newer Comnie variants, such as the ones witnessed in the most recent attacks, instead look for the 'magnet:/' and '?' markers, such as in the following recent example:

	Popula	r renosi	tories										
		, repos		dks	ooff doe	esn't ha	ve any	public re	positori	ies yet.			
ooff	1 contr		in the la										
Follow	Mon	Jan	Feb	Mar	Apr	May	Jun	Jul	Aug	Sep	Oct	Nov	Dec
or report user	Wed												
gnet:/?HuruPI/yhC9XdS1f	Lea	rn how we	count contr	ibutions.							Less		More
Obfuscated C2 Data	Contrib	oution a	ctivity								Jump to	÷	2017
oblastated of para	Decembe	er 2017											
			(dksooff	has no a	ctivity y	et for t	his perio	d.				

Figure 10 New Comnie variants determining their C2 information via a GitHub profile.

After Comnie collects the remote C2 information, it will communicate with these remote servers using HTTP requests. These requests are encrypted using the RC4 algorithm. Comnie will upload information about the victim. It also allows the attacker to provide and subsequently execute a batch script (BAT), executable file (EXE), or dynamic-link library (DLL).

More detailed information about how C2 information is decoded and additional technical analysis of Comnie may be found in the Appendix.

Conclusion

Comnie is far from a new threat, however, it continues to remain active. In the past year, we have observed multiple low volume attacks in various regions of East Asia. Based on clues provided by the malware's original file names, as well as the decoy content embedded within these samples, we can make a reasonable estimation that these attacks targeted organizations in Taiwan in the Telecommunication, Defense, Government, and High-Tech industries. Additionally, those same estimations may be made for attacks in South Korea targeting the Aerospace and Defense industries.

While we have witnessed modifications to the attacker's toolsets, the overall architecture and operations of the Comnie malware family have remained consistent, suggesting that the attackers have been able to stay below the radar of the security community.

The Comnie malware family is notable in that it leverages third-party online services to download and parse C2 information. Because these third-party online services are legitimate, it allows Comnie to circumvent a number of security preventions that may be present in the environment. This overall technique has previously been referred to as using a "Dead Drop Resolver" or DDR. (https://www.microsoft.com/en-us/wdsi/threats/malware-encyclopedia-description? Name=Trojan:Win32/Barlaiy.A!dha)

Palo Alto Networks customers are protected from this threat in the following ways:

- All identified samples have been flagged as malicious by WildFire and Traps
- · Customers may track this threat using the 'Comnie' AutoFocus tag
- · Traps appropriately catches the macro execution from the malware and prevents it

Additionally, blogspot, tumblr, and github have been alerted to the malicious activity discovered.

Appendix

SHA256

Comnie Technical Analysis

For the analysis of the Comnie malware family, we investigated the following sample:

18ec68e1bd9b11f22e481d48c415f8d80edb76e9032ba4e1d31d87e16eed9959

When the sample is initially executed, it will attempt to create a mutex with a name of 'tmutexabc' to ensure only a single instance of Comnie is running at a given time. Should this mutex already be found to exist, the malware will immediately exit.

Comnie continues to load an embedded bitmap (BMP) file and decrypt data at offset 0x512.

```
00000000
          42 4d 82 48 00 00 00 00
                                    00 00 76 00 00 00 28 00
                                                               | BM.H...
          00 00 30 00 00 00 30 00
                                    00 00 01 00 04 00 00 00
                                                                                         BMP Header Data
00000010
                                                              1..0...0..
00000020
          00 00 80 04 00 00 00 00
                                    00 00 00 00 00 00 00 00
                                                              1...
00000030
          00 00 00 00 00 00 00 00
                                    00 00 00 00 80 00 00 80
          00 00 00 80 80 00 80 00
                                             00 80 00 80 80
00000040
                                    00 00 80
00000050
          00 00
                c0
                   c0 c0
                         00 80 80
                                    80 00
                                          00
                                             00
                                                ff
                                                    00
                                                      00
                                                          ff
00000060
          00 00 00
                   ff
                      ff
                         00
                            ff
                                00
                                    00 00
                                          ff
                                             00
                                                ff
                                                    00
                                                       ff
                                                          ff
00000070
          00 00 ff ff
                      ff
                         00 ff
                                ff
                                    ff
                                       ff ff ff ff
                                                       ff ff
                                                   ff
00000080
          ff
             ff ff
                   ff
                      ff
                         ff
                             ff
                                ff
                                    ff
                                       ff
                                          ff
                                             ff
                                                ff
                                                   ff
                                                       ff
                                                          ff
[TRUNCATED]
000004f0
          ff ff ff ff ff ff
                            70
                               43
                                    00 00 68 43 00
                                                   00 68 43
                                                              |....pC..hC..hC|
00000500
          00
             00
                b2
                   96
                      53
                         e9
                            91
                                19
                                    9d 4d
                                          32
                                             38
                                                e4
                                                   80
                                                       a7
                                                          6e
                                                              |....S....M28...n|
00000510
            d7
                91
                   86
                      64
                         41
                            11
                                23
                                    31 9d
                                          41
                                             c3
                                                   39
                                                         87
                                                              |....dA.#1.A..9..
          a2
                                                ed
                                                       aa
                                38
                                    b6 e5
                                                       3d 69
00000520
          eb 44
                80
                   b9
                      9f
                         03 67
                                          65
                                             27
                                                58
                                                   f7
                                                              |.D....g8..e'X.=i|
                                                              |.....qH..e...G.|
00000530
          da 87 e2 0f
                      96 80 71 48
                                    8b f6
                                          65
                                             b2
                                                ff
                                                   e8 47 df
                                                                                          Encrypted Data
00000540
          16 e2 8a a3 a7
                         36 ec 79
                                    6d 42
                                          32
                                             1b
                                                6d 2a
                                                      76 57
                                                              |....6.ymB2.m*vW|
00000550
          72 c4 76 a1 95 ac a9 8b
                                    41 05
                                             50
                                                0a 8c 6a 76
                                                              |r.v....A..P...jv|
                                          ed
00000560
          40 e4 3b e4 3c fe 5e 5e
                                    fc 62
                                          7f
                                             5d c7 dd 72 c6
                                                              [@.;.<.^^.b.]..r.
00000570
          c9 eb b5 8c 86 1b cb 3c
                                    e1 13 86 6f
                                                ba e0 9a 3f
                                                              |....<.....
          0a dd 38 7a 25 59 22 59
                                                              ...8z%Y"Y...s0.Fs.
00000580
                                    c5 e8 73 30 9c 46
                                                      73 a8
00000590
          3b 9e 75 4d 5a 41 6d 47
                                    bd 10
                                          75
                                             aa
                                                27
                                                   f0 5d d6
                                                              [;.uMZAmG..u.'.].|
000005a0
          01 63 22 1b 15 36 00 8a
                                    b1
                                       46
                                          3e
                                             2f
                                                94
                                                   59
                                                       fb 57
                                                              |.c"..6...F>/.Y.W|
000005b0
          65 2b f0 bc 0b 08
                            f7
                               39
                                    16 b4
                                          98
                                             eb
                                                62
                                                   b2 22 08
                                                              |e+....b.
000005c0
          fe f2 11 d4 65 6c 80 e7
                                    80 a4 aa f3 0a fa 1f 48
                                                              |....H
```

Figure 11 Embedded BMP file containing encrypted string data

RC4 is used to decrypt this data using a 16-byte key that is stored within the BMP file at offset 0x502. Once decrypted, we are provided with a large list of strings, as seen below (note that the data has been truncated for brevity):

Crc%d WaitTime%d FileName%d ResultFile%d Crc%d [HTTPGetData]Call %s failure,error:%d. X-Session: SessionID=%s; Content-Length: %d [HttpGetData]Ret=%d,Status:%d. X-Session: SessionID=%s; Content-Length: %d [HTTPPostData]HttpSendRequestEx Start, Data Len=%d... [HTTPPostData]Response= %S. [HTTPPostData]Ret=%d,Status:%d! .asp?pid= .asp?iid= h=%s&f=%s&c=%s& Open %s's result %s failure,error:%d. [%s] result [%s] empty. SessionID= [HTTPPostData]Call %s failure,error:%d. magnet:/? FuncName%d

Figure 12 Decrypted strings from embedded BMP file

After these strings are decrypted, the malware will load a series of Microsoft Windows API calls to be used later on. After these functions are loaded, Comnie determines if it is running within the %TEMP% directory of the victim machine. In the event it is not running within this directory, it will copy itself to %TEMP% and execute this newly created file with an argument of the original file's path. A total of 64MB of garbage data is appended to this copied file, likely as a way to deter any security products in place that may be scanning files on disk. After running within the %TEMP% path, Comnie will delete the original file.

After Comnie has been copied to the %TEMP% directory, it will look for the presence of the 'DQuit.tmp' file in this path. It is unclear how this file is used exactly, as it does not appear to ever be written during runtime by Comnie.

Comnie continue to enter its installation routine. In doing so, it will attempt to detect the following Anti-Virus products via various techniques:

- Trend Micro
- Kaspersky
- Symantec
- Avira
- AVG
- ALYac
- Ahnlab

Ahnlab and ALYac are the most widely used Anti-Virus solutions in South Korea (http://www.dt.co.kr/contents.html? article_no=2017102502101260041001), and Trend Micro and the rest are also known to be most widely used in Taiwan. These are in-line with the targeting of the victims witnessed by the attackers using Conmie.

With a few exceptions, Comnie will perform the following actions regardless of what security product, if any, is discovered:

- Convert itself to a temporary DLL with a default export of 'Dm' in the %TEMP% directory.
- If running with administrator privileges on a 32-bit host:
 - Copy the temporary DLL in %TEMP% to %WINDOWS%\LINKINFO.dll
- Otherwise:
 - Copy the temporary DLL in %TEMP% to %APPDATA%\cnagnt.dll
 - Delete the temporary DLL in %TEMP%
 - Write a 'Conime.Ink' file in the user's startup path. This shortcut file points to 'C:\Windows\system32\rundll32.exe "%APPDATA%\cnagnt.dll",Sd'

One of the exceptions to the installation routine above is in the event Symantec is detected. In such a scenario, Comnie will drop a temporary VBS script to write the 'Conime.Ink' file.

Additionally, in the event Kaspersky is detected, the malware will immediately run the 'Conime.Ink' shortcut file in a new process after it is created.

After the installation routine, the malware will decrypt an embedded blob of data using RC4 with an embedded 8-byte static key of '\x11\xcc\xd1\x32\x61\x21\xd1\xe2'. The results of the decoded data may be seen below:

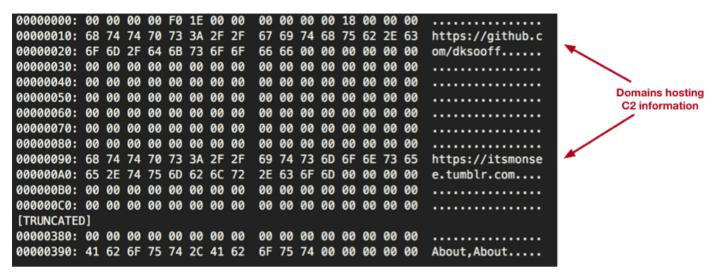


Figure 13 Decrypted information

The decrypted data contains URLs for various online services that will be used by the attacker for downloading data that will contain the command and control (C2) server(s) and port(s) to be used by Comnie.

Comnie will make requests to these URLs, looking for base64-encoded data after an identifier of 'magnet:/', as seen in the example below:

	Overvie	w R	Repositori	es O	Stars	0	Followe	ers O	Follow	ving 0			
	Popular	reposi	tories										
				dks	ooff does	sn't ha	ave any	public re	epositori	ies yet.			
dksooff	1 contri	oution i	in the las	st year									
UKSOOII		Jan	Feb	Mar	Apr	May	Jun	Jul	Aug	Sep	Oct	Nov	Dec
Follow	Mon												•
Block or report user	Wed Fri												
Comparent /2Llum/DI/ub/COVdC16	Lear	how we d	count contri	butions.							Less		More
 magnet:/?HuruPI/yhC9XdS1f Joined 24 days ago 	Contrib	ution ad	ctivity								Jump to		2017
Obfuscated C2 Data			ourry								oump to		2017
	December	2017											
	dksooff has no activity yet for this period.												
	November	2017											

Figure 14 GitHub storing Comnie C2 information

In the example above, the C2 information is being stored within the user's URL parameter within GitHub. In order to decode this data, Comnie first decodes it using base64 with the following non-standard alphabet (note that it is simply the original alphabet in reverse):

/+9876543210zyxwvutsrqponmlkjihgfedcbaZYXWVUTSRQPONMLKJIHGFEDCBA

The resulting data is then parsed and decrypted using RC4. The first 64 bytes are used as the key. The next 4 bytes represent the underlying data's length, and the remaining data is the C2 data. The prior example decrypts to the following:

mailto:121.126.211[.]94:8080;80;80

The following Python script may be used to decode the C2 data used by the newest Comnie variant:

```
1
    import base64
2
    import sys
3
   import re
4
   from string import maketrans
5
   from struct import *
6
   import requests
7
8
9
   def rc4_crypt(data, key):
     S = range(256)
10
11
     j = 0
     out = []
12
13
      for i in range(256):
        j = (j + S[i] + ord( key[i % len(key)] )) % 256
14
15
        S[i], S[j] = S[j], S[i]
      i = j = 0
16
      for char in data:
17
        i = ( i + 1 ) % 256
j = ( j + S[i] ) % 256
18
19
20
        S[i], S[j] = S[j], S[i]
     out.append(chr(ord(char) ^ S[(S[j] + S[i]) % 256]))
return ''.join(out)
21
22
23
   def decode(data):
24
25
     0 =
26
     for d in data:
27
        od = ord(d)
        o += chr((4 * (16 * od | od & 0xC) | (((od >> 4 | od & 0x30) >> 2))) & 0xFF)
28
29
      return o
30
31 base64fixTable = maketrans("ABCDEFGHIJKLMNOPORSTUVWXYZabcdefahijklmnoparstuvwxyz0123456789+/"[::-1], "ABCDEFGHIJKLMNOP
   QRSTUVWXYZabcdefghijklmnopqrstuvwxyz0123456789+/");
32
   def trans(string):
33
34
      return str(string).translate(base64fixTable)
35
36
   def altdecode(string):
37
     return base64.b64decode(trans(string))
38
39 req = requests.get(sys.argv[1])
40 fd = req.text
41
42
   original_data = re.search("magnet:/\?([^\?]+)\?", fd).group(1)
43
   parsed_data = altdecode(original_data)
44
45 dataLength = unpack("<I", parsed_data[64:68])[0]
46 key = decode(parsed_data[0:64])
47
   data = parsed_data[dataLength*-1:]
48
49
   d = rc4_crypt(data, key)
50
51 print(d)
```

Comnie will make attempts at connecting to the IP address above using the various ports specified. Data is sent via HTTP, and is encrypted against using the RC4 algorithm. The URIs used in the HTTP requests are randomly generated. Data is provided first via the 'pid' GET parameter initially, and via the 'iid' GET parameter when POST requests are made by Comnie. Initially, Comnie will send the following request:

GET /XsGaAqYjLePyRvIxDeUsUqDd.asp?pid=Fe9vbu4bHnvbxsK3k4s7/i0mpAqIRTtXk4phsxz9 HTTP/1.1
X-Session: SessionID=911dfa4ef96f267f7752b826ab68782795dd180b7a8bd27c711c19a1f4ad37e6;
Content-Length: 0
User-Agent: Mozilla/5.0 (Windows NT 5.1) AppleWebKit/537.17 (KHTML, like Gecko) Chrome/24.0.1312.57 Safari/537.17
Host: 113.196.70.11:8080
Connection: Keep-Alive
Cache-Control: no-cache
HTTP/1.1 200 OK
Server: Apache
Content-Length: 107
Content-Transfer-Encoding: binary
Content-Type: application/octet-stream
Cache-Control: private
Connection: Keep-Alive
.....*,gB./.\.*.[..0,...I..C.TC....;
'C.Sy.*Q][K.nV%...6...m'....Kw.g].vb.!v\.XG.4i..... N.

In order to decrypt the data provided within the 'pid' parameter, a key is generated using the SessionID information, which is randomly generated. This particular data is decoded from hex and bytes at offsets 0, 2, 4, 6, 8, 10, 12, and 14 are used to form an 8-byte RC4 key. After applying this decryption algorithm, we are presented with the following data:

h=HOSTNAME-PC&f=mission.ini&c=&

The response made by the C2 server uses the same RC4 key for encryption. The data above contains the hostname ('HOSTNAME-PC') of the victim machine, as well as an instruction. In this case, the instruction is asking for information that is to be written to a temporary BAT file within the %TEMP% directory. The following example information is provided by the remote C2 server:

1 [MISSION] 2 Id=2017 3 Crc=201701 4 [BAT] 5 Num=1 6 FileName1=gethostinfo.bat 7 Crc1=2017011 8 ResultFile1=info.dat

This INI file is parsed to determine what Comnie should do. Comnie allows the attacker to provide and subsequently execute a batch script (BAT), executable file (EXE), or dynamic-link library (DLL). Using this example, Comnie will then request data to supply to the BAT script, via the following decrypted request:

h=HOSTNAME-PC&f=gethostinfo.bat&c=&

Based on network traffic witnessed, the remote C2 server was found to respond with the following information:

```
1 netstat -ano > %TEMP%\info.dat
2 ipconfig /all >> %TEMP%\info.dat
3 route PRINT >> %TEMP%\info.dat
4 net view >> %TEMP%\info.dat
5 tasklist >> %TEMP%\info.dat
6 net user >> %TEMP%\info.dat
7 net start >> %TEMP%\info.dat
```

This script is written to a temporary file prior to be executed. The results of this BAT script are uploaded to the remote C2 server.

Old Comnie Variant C2 Decoder

```
import requests
1
   import sys
2
3
   import re
4
5
   def decode(data):
6
     0 =
7
      for c in data:
8
       if c == "*"
          0 += "."
9
       elif c == "|":
o += ":"
10
11
        elif c == "+":
o += ";"
12
13
14
        else:
15
         o += chr(ord(c)-49)
     return o
16
17
18 r = requests.get(sys.argv[1])
19 fd = r.text
20
21 data = fd.split("++a++")[1].split("++a++")[0]
22 print(decode(data))
```

Samples Analyzed

eed5945c36ba22a2531dd2d9dd7bc4e17e68544d512be75670919caf287c1b4a
8026442b812469e48ccd11611ab6eacdcb312a8f1aabd563b7f4cb4868315e16
c8951038fd53321661274e5a12532c3fb6f73c75fd75503a1089c56990658fef
48a1ce103e5bf47c47cc5ed40b2dc687ebaf3674d667419287bcb1d0b8d8dda6
e06b797a24fa03a77e0d5f11b0cf0f4f038e0a9ea04d4981d39148969349c79c

7282d0709449abe16457864f58157cac8d007571dc5d463d393d1ae2605d17e0 bf6ee8426245b167a69292e513c0841d818b310dda87daea649221f4e0afd1b3 62b98dde60cb4dd0d0088bde222c5c2c4c92560cccf4753f1ce94e044093ab85 756952652290ad09fe03c8674d44eab2077b091398187c3abcb6f1ddc462c32d 639a49390c6f8597d36ec0bd245efa1b4a078c0506fb515e577a40389b39a614 29ed6eb3c882b018c2bb6bf2f8eb15069dc5510ca119abebf24f09e3c91f10aa 0e8a4e4d5ca501bad25a730fb5de534fa324c6ac23e0a573524693f2d996d105 316a0c6849f183a1a52d0c7648e722c4ca85bd57b0804a147c0c8656b84bbdb9

Identified C2s

121.126.211[.]94:8080 113.196.70[.]11:80,8080 133.130.101[.]47:443 123.51.208[.]157:443;8000;8080

C2 Hosting URLs (DDR URLs)

github[.]com/korlee5643
itsmonsee.tumblr[.]com
allworldnewsway.blogspot[.]com

Got something to say?

Leave a comment...

Notify me of followup comments via e-mail

Name (required)

Email (required)

Website

SUBMIT

SUBSCRIBE TO NEWSLETTERS

Email

SUBSCRIBE

COMPANY

Company (https://www.paloaltonetworks.com/company) Careers (https://www.paloaltonetworks.com/company/careers) Sitemap (https://www.paloaltonetworks.com/sitemap) Report a Vulnerability (https://www.paloaltonetworks.com/security-disclosure)

LEGAL NOTICES

Privacy Policy (https://www.paloaltonetworks.com/legal-notices/privacy) Terms of Use (https://www.paloaltonetworks.com/legal-notices/terms-of-use)

ACCOUNT

Manage Subscription (https://www.paloaltonetworks.com/company/subscriptions)



CampaignId=7010g000001IH8U&utm_content=Ignite18USA&utm_medium=390x90banner&utm_source=website)

© 2016 Palo Alto Networks, Inc. All rights reserved.

SALES > 888.219.8447 »

SEE A DEMO »

TAKE A TEST DRIVE (HTTP://CONNECT.PALOALTONETWORKS.COM/VIRTUAL-UTD)