ATMitch: New Evidence Spotted In The Wild

www.blog.yoroi.company/research/atmitch-new-evidence-spotted-in-the-wild

ZLAB-YOROI

May 7, 2019



Introduction

In the first days of April, our threat monitoring operations spotted a new interesting malware sample possibly active in the wild since 2017. Its initial triage suggests it may be part of an advanced attacker arsenal targeting the Banking sector, possibly related to the same APT group <u>Kaspersky Lab</u> tracked two years ago after the compromise of a Russian bank, where a particular malware tool dubbed ATMitch has been unveiled. In the past, this piece of malware was manually installed on the victim ATM after a wide enterprise network intrusion, enabling the cyber-criminals to manipulate the cash-withdrawal process on the machine.

The recent, unattended discovery of such kind of sample within the Info-Sec community led us to a deep dive into this particular malware tool, spearhead of a sophisticated cyber arsenal.

Technical Analysis

The executable sample is a PE32 x86 file named "tester.exe". It seems to be custom loader for the real malicious payload able to take control of the target machine.

Sha256	bf9c35d8f33e2651d619fe22a2d55372dedd0855451d32f952ecfc73fa824092
Threat	ATMitch ATM malware
Brief description	ATMitch initial loader
Ssdeep	1536:sPNdY/P/r6aqTzN7gqJT/0vniPJiz3yUrvGkc+uylR:sPiz657gqJT/06xiT/vaVyl

Table 1: Information about Dropper/Loader of ATMitch

The static data about this sample reveal the sample has been compiled on *8th Oct 2017*, months later than the Kaspersky disclosure of the ATMitch attack operation. This element is not enough to date the sample with 100% accuracy due to possible tampering, anyway the other static details suggest the date could be genuine due to the absence of scrambled artifacts.

	type	name	offset	signature	standard	size (62294 bytes)	file-ratio (63.37 %)	md5
indicators (7/23)	BIN	128	0x00008408	Executable	-	61440	62.50 %	86EA1F46DF745A30577F02FC24E266FF
virustotal (47/72 - 25.04.20	String-table	1	0x00017408	String-table	x	62	0.06 %	757175BDAB76384D6A82D133E6B75A96
□ dos-stub (!This program c □ file-header (Oct.2017)	Version	1	0x000080F0	Version	x	792	0.81 %	BCB39DD0FE68C58719F30B8BB292553B
🗆 directories (3)								
sections (95.83%)								
libraries (6) 								
exports (n/a)								
resources (Executable)								

Figure 1: Payload as resource of the Loader

When started, the executable creates a new folder on "*C:\intel*" and then starts inspecting all the running processes. It looks for a really particular one: "*fwmain32.exe*". This lookup reveals how deeply environmental aware is this implant. In fact, the "*fwmain32*" process is part of the software services produced by Wincor Nixdorf International GmbH, one of the major vendors providing retail and banking hardware such as ATMs.

4038	11:23:59.13	1	bf9c35d8f33e2	_stricmp ("[System Process]", "fwmain32.exe")
4039	11:23:59.13	1	bf9c35d8f33e2	_stricmp ("System", "fwmain32.exe")
4040	11:23:59.13	1	bf9c35d8f33e2	_stricmp ("smss.exe", "fwmain32.exe")
4041	11:23:59.13	1	bf9c35d8f33e2	_stricmp ("csrss.exe", "fwmain32.exe")
4042	11:23:59.13	1	bf9c35d8f33e2	_stricmp ("wininit.exe", "fwmain32.exe")
4043	11:23:59.13	1	bf9c35d8f33e2	_stricmp ("services.exe", "fwmain32.exe")
4044	11:23:59.13	1	bf9c35d8f33e2	_stricmp ("Isass.exe", "fwmain32.exe")
4045	11:23:59.13	1	bf9c35d8f33e2	_stricmp ("lsm.exe", "fwmain32.exe")
4046	11:23:59.13	1	bf9c35d8f33e2	_stricmp ("svchost.exe", "fwmain32.exe")
4047	11:23:59.13	1	bf9c35d8f33e2	_stricmp ("VBoxService.exe", "fwmain32.exe")
4048	11:23:59.13	1	bf9c35d8f33e2	_stricmp ("svchost.exe", "fwmain32.exe")
4049	11:23:59.13	1	bf9c35d8f33e2	_stricmp ("svchost.exe", "fwmain32.exe")
4050	11:23:59.13	1	bf9c35d8f33e2	_stricmp ("svchost.exe", "fwmain32.exe")
4051	11:23:59.13	1	bf9c35d8f33e2	_stricmp ("svchost.exe", "fwmain32.exe")
4052	11:23:59.13	1	bf9c35d8f33e2	_stricmp ("svchost.exe", "fwmain32.exe")
4053	11:23:59.13	1	bf9c35d8f33e2	_stricmp ("svchost.exe", "fwmain32.exe")
4054	11:23:59.13	1	bf9c35d8f33e2	_stricmp ("svchost.exe", "fwmain32.exe")
4055	11:23:59.13	1	bf9c35d8f33e2	_stricmp ("spoolsv.exe", "fwmain32.exe")
4056	11:23:59.13	1	bf9c35d8f33e2	_stricmp ("svchost.exe", "fwmain32.exe")
4057	11:23:59.13	1	bf9c35d8f33e2	_stricmp ("svchost.exe", "fwmain32.exe")
4058	11:23:59.13	1	bf9c35d8f33e2	_stricmp ("svchost.exe", "fwmain32.exe")
4059	11:23:59.13	1	bf9c35d8f33e2	_stricmp ("KMS-QAD.exe", "fwmain32.exe")
4060	11:23:59.13	1	bf9c35d8f33e2	_stricmp ("SearchIndexer.exe", "fwmain32.exe")
4061	11:23:59.13	1	bf9c35d8f33e2	_stricmp ("wmpnetwk.exe", "fwmain32.exe")
4062	11:23:59.13	1	bf9c35d8f33e2	_stricmp ("svchost.exe", "fwmain32.exe")
4063	11:23:59.13	1	bf9c35d8f33e2	_stricmp ("svchost.exe", "fwmain32.exe")
4064	11:23:59.13	1	bf9c35d8f33e2	_stricmp ("csrss.exe", "fwmain32.exe")
4065	11:23:59.13	1	bf9c35d8f33e2	_stricmp ("winlogon.exe", "fwmain32.exe")
4066	11:23:59.13	1	bf9c35d8f33e2	_stricmp ("taskhost.exe", "fwmain32.exe")
4067	11:23:59.13	1	bf9c35d8f33e2	_stricmp ("dwm.exe", "fwmain32.exe")
4068	11:23:59.13	1	bf9c35d8f33e2	_stricmp ("explorer.exe", "fwmain32.exe")
4069	11:23:59.13	1	bf9c35d8f33e2	_stricmp ("VBoxTray.exe", "fwmain32.exe")

Figure 2: Research of "fwmain32.exe" process by malware

Once the "*fwmain32.exe*" process is found, the loader injects the actual payload in its own memory, infecting it. The payload DLL, initially stored into the loader resources section, will be implanted into the target process using the "SetThreadContext" injection technique (<u>Thread Hijacking</u>).

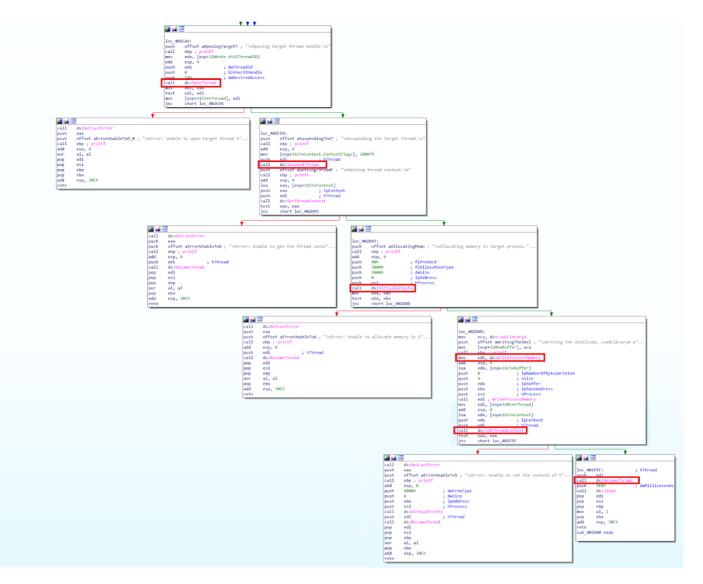


Figure 3: Complete Thread Hijacking flow

The figure above shows the sample calls on the *OpenThread* and the *SuspendThread* functions to pause the current execution. After allocating the right memory amount in the target process, it writes the shellcode target memory space using the *WriteProcessMemory* function and sets up the new process context with *SetThreadContext*. Finally, using the *ResumeThread* function the payload is able to start its malicious execution.

When the loader succeeded to inject the payload into the "*fwmain*" process, it also shows a popup window reporting the outcome of the injection phases.

C:\Users\admin\Desktop\bf9c35d8f33e2651d619fe22a2d55372dedd0855451d32f952ecfc73fa824092.exe 💼 📼 💌
Founded 1 precesses.
Finding a thread to hijack.
Target thread found. TID: 648
Opening target thread handle.
Suspending the target thread.
Getting thread context.
Allocating memory in target process.
Writing the shellcode, LoadLibraryA address and DLL path into target process.
Setting thread context.

Figure 4: Prompt window reporting the log of the injection phase

ATMitch Payload

Sha256	e372631f96face11e803e812d9a77a25d0a81fa41e4ac362dc8aee5c8a021000
Threat	ATMitch ATM malware
Brief description	ATMitch payload
Ssdeep	768:N/qZvnFW5PJizM5qy1ucRM7YNNsrGkc+uW9LMQDFd+MbfRprj:N/0vniPJiz3yUrvGkc+uyIR

Table 2: Information about the payload (DLL contained as resource in the Dropper/Loader)

The injected DLL has a very characteristic dependency: it requires the "*msxfs.dll*". This library provides access to the E**X**tension for **F**inancial **S**ervice (XFS) API, the communication interface needed to interact with AMT components such as PIN pad and cash dispenser. Again, this is a very particular dependency can only be resolved on special purpose Windows environment, like the Wincor machines.

	library (7)	blacklisted (1)	missing (1)	type	imports (107)	file-description
indicators (7/24)	msxfs.dll	x	x	Implicit	5	Extension for Financial Services (XFS)
virustotal (41/65 - 24.04.20	i kernel32.dll	-	-	Implicit	38	Windows NT BASE API Client DLL
dos-stub (!This program c	user32.dll	-	-	Implicit	1	Multi-User Windows USER API Client DLL
□ file-header (Oct.2017) □ optional-header (GUI)	advapi32.dll	-	-	Implicit	5	Advanced Windows 32 Base API
directories (4)	msvcrt.dll	-	-	Implicit	30	Windows NT CRT DLL
□ sections (93.33%)	msvcp60.dll	-	-	Implicit	26	Windows NT C++ Runtime Library DLL
libraries (1/7)	shlwapi.dll	-	-	Implicit	2	Shell Light-weight Utility Library
initialies (1/7)						5 5 7 7

Figure 5: "msxfs.dll", library required by malware to communicate with ATM device

The malware is quite simple: it reads commands from a file included into *"c:\intel"* folder and interacts with the ATM drivers in order to retrieve information about the current amount and to dispense money at the right time. In the following screen is shown a function used to initiate the communication with the PinPad and Dispenser ATM components.

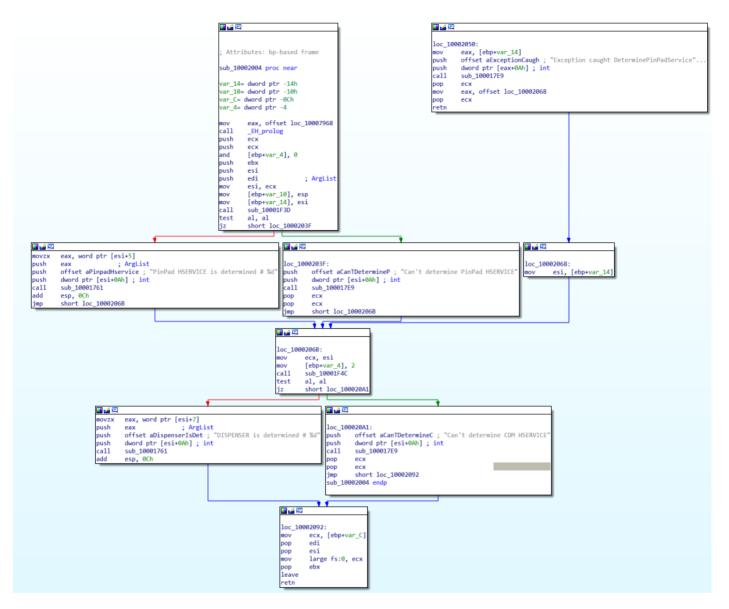


Figure 6: Discovering of PinPad and Dispenser components

Using the functions provided by "msxfs.dll" library, the malware can easily interact with these components. For example, using the *WFSExecute* function it is possible to send one of the supported commands to the dispenser, like *OPEN_SHUTTER* or *OPEN_SAFE_DOOR*.

/ CDM LACC	ace commands /	
#define	WFS_CMD_CDM_DENOMINATE	(CDM_SERVICE_OFFSET + 1)
#define	WFS CMD CDM DISPENSE	(CDM_SERVICE_OFFSET + 2)
#define	WFS CMD CDM PRESENT	(CDM_SERVICE_OFFSET + 3)
#define	WFS CMD CDM REJECT	(CDM SERVICE OFFSET + 4)
#define	WFS_CMD_CDM_RETRACT	(CDM_SERVICE_OFFSET + 5)
#define	WFS CMD CDM OPEN SHUTTER	(CDM_SERVICE_OFFSET + 7)
#define	WFS CMD CDM CLOSE SHUTTER	(CDM_SERVICE_OFFSET + 8)
#define	WFS CMD CDM SET TELLER INFO	(CDM_SERVICE_OFFSET + 9)
#define	WFS_CMD_CDM_SET_CASH_UNIT_INFO	(CDM_SERVICE_OFFSET + 10)
#define	WFS CMD CDM START EXCHANGE	(CDM_SERVICE_OFFSET + 11)
#define	WFS_CMD_CDM_END_EXCHANGE	(CDM_SERVICE_OFFSET + 12)
#define	WFS_CMD_CDM_OPEN_SAFE_DOOR	(CDM_SERVICE_OFFSET + 13)
#define	WFS_CMD_CDM_CALIBRATE_CASH_UNIT	(CDM_SERVICE_OFFSET + 15)
#define	WFS_CMD_CDM_SET_MIX_TABLE	(CDM_SERVICE_OFFSET + 20)
#define	WFS_CMD_CDM_RESET	(CDM_SERVICE_OFFSET + 21)
#define	WFS_CMD_CDM_TEST_CASH_UNITS	(CDM_SERVICE_OFFSET + 22)
#define	WFS_CMD_CDM_COUNT	(CDM_SERVICE_OFFSET + 23)

Figure 7: Part of commands accepted by ATM

/* CDM Execute Commands */

In the specific case, the malware uses the function to dispense money through the command WFS_CMD_CDM_DISPENSE, as shown in figure:

push push push call add lea	<pre>eax, word per [contr] eax ; ArgList offset aDispenseDispen ; "Dispense, dispense dword ptr [ebx+0Ah] ; int vsnprintf_sub_10001761 esp, 0Ch eax. [ebp+var 10]</pre>	device :	is	%d"
push mov push push push push call	eax ax, [ebx+7] 0 edi 12Eh ; 302 WFS_CMD_CDM_DISPENSE eax ; device ID WFSExecute			
push mov call	[ebp+var_10] [ebp+arg_0], eax WFSFreeResult	1		

Figure 8: Command "WFS_CMD_CDM_DISPENSE" used by malware to dispense money

The core of the malware is the following switch structure: after reading the new command from the specific file, it compares the command code with the embedded ones, such as "code 2" for retrieving information or "code 7" for dispensing money.

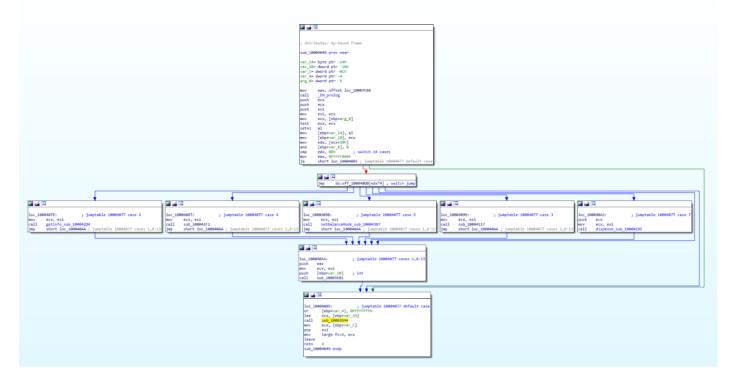


Figure 9: Malware' switch structure

Moreover, the malware provides a well-structured logging system: all actions are traced and logged into *"c:\intel__log.txt"*. In relation to the action that needs to be logged, it is able to set a specific logging level (FATAL, ERROR, DEBUG etc.).

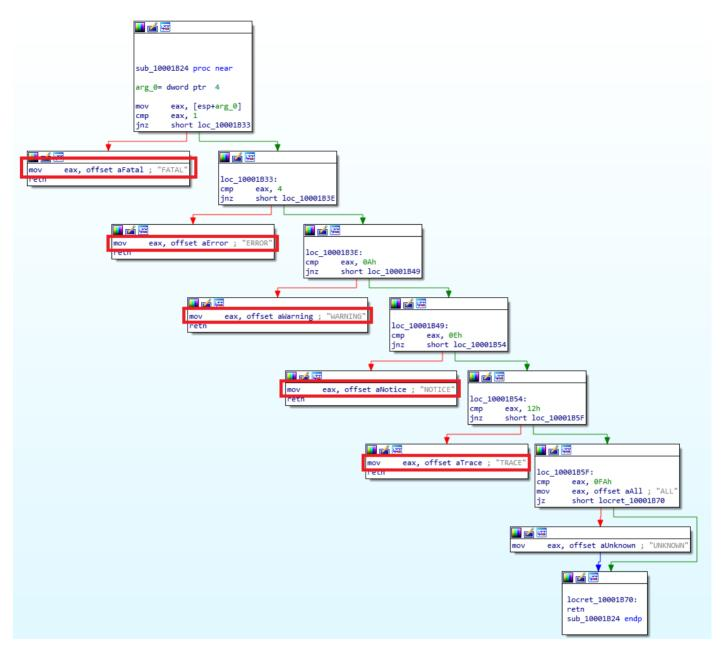


Figure 10: Logging-level of the malware logging system

Conclusion

This recently discovered ATMitch sample is one of the key assets used by advanced attackers during bank cyber-robberies, potentially even by the Carbanak or the GCMAN group. Who manually install it within segregated hosts and write commands directly into the target machine, without any command and control traffic. The usage of Remote Desktop to directly connect to the target machine is also supported by the presence of a prompt window (Figure 4) which shows the correct execution of the first stage. Probably the last steps of an attack flow involving ATMitch are the following:

- 1. The attacker connects to the ATM machine using Remote Desktop;
- 2. The attacker transfers the loader EXE and runs it: the prompt window shows if everything went well;
- 3. The attacker deletes the initial file in order to remove tracks;
- 4. The attacker writes commands in the appropriate file;
- 5. The malware executes the new commands and writes in the log file;
- 6. The attacker examines the log file to know the state of the command execution.

So, the eventual presence of this malware could be the tip of the iceberg of a more complex and articulated attack perpetrated by advanced cyber-criminals.

Indicators of Compromise

Hashes

- bf9c35d8f33e2651d619fe22a2d55372dedd0855451d32f952ecfc73fa824092
- e372631f96face11e803e812d9a77a25d0a81fa41e4ac362dc8aee5c8a021000

Yara Rules

```
import "pe"
rule ATMitch {
meta:
          description = "Yara Rule for ATMitch Dropper/Payload"
          author = "ZLAB Yoroi - Cybaze"
          last_updated = "2019-05-03"
          tlp = "white"
          category = "informational"
   strings:
        $str1 = {4A 75 E6 8B C7 8B 4D FC}
         $str2 = {EC 53 8D 4D DC 88}
        $str3 = "MSXFS.dll"
        $str4 = "DISPENSE"
        $str5 = "PinPad"
        $str6 = "cash"
        $str7 = {40 59 41 50 41 58 49 40 5A}
        $str8 = "WFMFreeBuffer"
condition:
        pe.number_of_sections == 4 and pe.number_of_resources == 3 and $str1 and $str2 or $str3
and $str4 and $str5 and $str6 and $str7 and $str8
}
```

This blog post was authored by Antonio Farina, Davide Testa, Antonio Pirozzi and Luca Mella of Cybaze-Yoroi Z-LAB